# Society for Glycobiology American Society for Matrix Biology



November 11-14, 2012

**Sheraton Hotel and Marina** 

San Diego, CA

# Meeting Program







# Society for Glycobiology American Society for Matrix Biology



Nov. 11-14, 2012 • Sheraton Hotel and Marina • San Diego, CA

Thank You!

**Gold Sponsors** 













Silver Sponsors













**Bronze Sponsors** 





















MARC: Maximizing Access to Research Careers

Partners & Contributers















# **American Society for Matrix Biology**

Dear Attendees,

It is with great pleasure that we welcome you to the first joint meeting of the American Society for Matrix Biology and the Society for Glycobiology. The joint Program Committee, chaired by Hudson Freeze (President, SFG) and Jeff Davidson (ASMB President-elect) has done a stellar job in putting together an outstanding set of speakers and sessions that cover our overlapping interests in extracellular matrix proteins, trafficking and secretion, protein modifications, and extracellular protein and carbohydrate functions. In addition, the program includes topics of specific interest to glyco- or matrix biologists. We are certain that you will find this meeting to be scientifically productive and fulfilling as well as fun.

Both societies recognize the importance of our junior scientist members and the depth of their contributions to the success of this meeting. Therefore, we honor them through selections for oral presentations, poster travel awards, and ASMB Minority Scholarships. Tom Barker is the Junior Investigator awardee for ASMB and ISMB has selected three outstanding young scientists for oral presentations. We are pleased to honor Billy Hudson as the ASMB Senior Investigator awardee, Richard Hynes as the ISMB Distinguished Investigator, Kurt Drickamer winner of the Karl Meyer Award, and Werner Reutter recipient of the Rosalind Kornfeld Award in special awards sessions on Monday evening. This year's scientific program is enhanced by inclusion of four Guest Symposia. ASMB hosts the Tissue Engineering and Regenerative Medicine International Society (TERMIS) and the Wound Healing Society (WHS). SFG again welcomes the Consortium for Functional Glycomics with their Participating Investigator Meeting and the analytical satellite meeting on Advances in Glycoprotein Production, Characterization and Modification. These symposia will be held on Sunday, preceding the official start of the meeting. By reaching out to kindred societies, we are expanding the breath and value of what this meeting provides to our members.

We value our sponsors and our partnerships with the ISMB and the NIH without whom this program would not have been possible. We are grateful for the efforts of our Fundraising Committee and of the SFG and ASMB Officers, SFG Board of Directors, and ASMB Council. We especially thank Jen Holland, Silvy Song and Kendra LaDuca of FASEB's Society Management Services team whose dedication, spirit, and organizational prowess have been key to planning and execution of this meeting.

We are very excited about this meeting and look forward to seeing everyone at the sessions, award presentations, and receptions. This is an excellent opportunity to reconnect with old colleagues and forge new relationships. Thank you again for your participation and enjoy the meeting.

Jean E. Schwarzbauer

Chan Schwarfbauer

President, American Society for Matrix Biology

**Hudson Freeze** 

President, Society for Glycobiology

Hudan Freye

# We Are Advancing Therapeutics.

At Gilead, we are working to discover, develop and commercialize innovative therapeutics in areas of unmet medical need. Through our portfolio of marketed products and our pipeline of investigational compounds, we strive to set new standards that can ultimately change the way diseases are treated with the goal of improving patient care around the world.



For more information, please visit www.gilead.com.

© 2012 Gilead Sciences, Inc.

## Pioneering innovative medical solutions to enhance patient care worldwide.



# **American Society for Matrix Biology**

# **Table of Contents**

welcome Letter	1
Officers and Council Listing	4
Invited Speakers and Chairs	5
Awards	6
Award Winners	8
General Information	9
Exhibitor Listing	11
Exhibit Hall Floorplan	13
Hotel Floorplan	14
Social Events and Other Meetings	15
Scientific Program	17
Poster Session 1	25
Poster Session 2	37
Late-breaking Posters	49

# **American Society for Matrix Biology**

### **ASMB** Officers & Council

### **President**

Jean Schwarzbauer, Princeton University

### **President Elect**

**Jeffrey Davidson**, Vanderbilt University, School of Medicine

### **Past President**

William Parks, Center for Lung Biology, University of Washington

### Secretary/Treasurer

**Joanne Murphy-Ullrich**, University of Alabama at Birmingham

### Councilors:

- Suneel Apte, Lerner Research Institute, The Cleveland Clinic Foundation
- Kayla Bayless, Texas A&M Health Science Center
- Daniel Greenspan, University of Wisconsin
- Audrey McAlinden, Washington University School of Medicine
- Jeff Miner, Washington University School of Medicine
- Maurizio Pacifici, Thomas Jefferson University
- Pyong Woo Park, Children's Hospital at Harvard Medical School
- Ambra Pozzi, Vanderbilt Medical Center
- Ralph Sanderson, University of Alabama at Birmingham
- Dwayne Stupack, University of California, San Diego
- Rocky Tuan, University of Pittsburgh

### **Newsletter Editor:**

Marian Young, NIH, NIDCR

### Administrative Office:

Kendra LaDuca, Executive Director, FASEB

### **SFG** Officers & Council

### **President**

**Hudson Freeze**, Sanford-Burnham Medical Research Institute

### **Past-President**

Anne Dell, Imperial College, London

### **President-Elect**

Christopher West, University of Oklahoma Health Sciences Center

### **Treasurer**

J. Michael Pierce, University of Georgia

### Secretary

Kelley Moremen, University of Georgia

### **Board of Directors:**

- Thomas Gerken, Case Western Reserve
- Don Jarvis, University of Wyoming
- Vlad Panin, Texas A&M
- Kelly G. Ten Hagen, NIDCR, National Institutes of Health
- Michael Tiemeyer, University of Georgia
- Robert Yu, Medical College of Georgia

### **Administrative Office:**

Silvy Song, Business Manager, FASEB

# **Invited Speakers and Chairs**

The ASMB/SFG Joint Meeting organizers wish to thank all of our invited speakers and chairs who have greatly enriched our extensive program with their valuable participation.

### Main Conference:

- Kristi Anseth, University of Colorado at Boulder
- Tom Barker, Georgia Institute of Technology
- Linda Baum, University of California, Los Angeles
- Carolyn Bertozzi, University of California, Berkeley
- Christopher Chen, University of Pennsylvania
- Angela Christiano, Columbia University Medical Center
- Sessions Cole, Washington University in St. Louis
- Richard Cummings, Emory University
- Steve Dalton, University of Georgia
- Elaine Davis, McGill University
- Ann Dell, Imperial College, London
- Adam Engler, University of California, San Diego
- **Hudson Freeze**, Sanford-Burnham Medical Research Institute
- Andres Garcia, Georgia Institute of Technology
- Ceci Giacelli, University of Washington
- Robert Haltiwanger, Stony Brook University
- Gerald Hart, Johns Hopkins School of Medicine
- Theirry Hennet, University of Zurich
- Lora Hooper, University of Texas, Southwestern
- Linda Hsieh-Wilson, Caltech/Howard Hughes Medical Institute
- Billy Hudson, Vanderbilt University
- Richard Hynes, Massachusetts Institute of Technology, Howard Hughes Medical Institute
- Jeffery Kelly, The Scripps Research Institute

- Jennifer Lippincott-Schwartz, NICHD
- Kelley Moremen, University of Georgia
- Hiroshi Nakato, University of Minnesota
- Paul Noble, Duke University
- Mauricio Pacifici, Thomas Jefferson University
- Jim Paulson, The Scripps Research Institute
- Michael Pierce, University of Georgia
- Taina Pihlajaniemi, University of Oulu
- Ambra Pozzi, Vanderbilt University
- Raman Ramachandran, Children's Hospital of Wisconsin
- David Roberts, NIH, NCI, CCR
- Steve Rosen, University of California, San Francisco
- Linda Sandell, Washington University Medical School
- Ron Schnaar, John Hopkins School of Medicine
- Yoji Shimizu, University of Minnesota
- Pamela Stanley, Albert Einstein College of Medicine
- Kelly TenHagen, NIH
- Lance Wells, University of Georgia
- Yu Yamaguchi, Sanford Burnham Medical Research Institute
- Hiromi Yanigasawa, University of Texas Southwestern Medical Center
- Marian Young, NIH
- Jennifer Zeitzer, FASEB Office of Public Affairs
- Roy Zent, Vanderbilt Medical Center

# **American Society for Matrix Biology**

### **SFG** Awards

### Student or Post-Doctoral Fellow Travel Awards

# Rosalind Kornfeld Award for Lifetime Achievement in Glycobiology

The Rosalind Kornfeld Award for Lifetime Achievement in Glycobiology was established in 2008 to honor the distinguished scientific career and service to the Society by Dr Rosalind Kornfield. The award will be given by the Society for Glycobiology to scientists who have, over their professional lifetimes, made significant contributions with important impact on the field. Consideration of candidates may occur annually, but the award will be given only in years during which a deserving candidate is nominated and identified. All glycobiologists are eligible, but recipients of the Karl Meyer Award will not be considered until 10 years after having received that award.

The Society for Glycobiology Awards Committee will choose the recipient of the Rosalind Kornfeld Award. Nominations will follow the same format and have the same deadline as nominations for the Karl Meyer award, but nominees need not be notified in advance. Candidates should be present or former members of the Society for Glycobiology. The Rosalind Kornfeld Award winner will receive the same cash prize as for the Karl Meyer Award, and will be offered an opportunity to deliver an oral presentation (up to 30 minutes in length) at the Society for Glycobiology meeting held in the year of the award.

### Karl Meyer Award

In 1990 the Society established the Karl Meyer Lectureship Award was established "to honor the distinguished career of Karl Meyer and his outstanding contributions to the field of Glycobiology". This international award is now presented at the Annual Meeting of the Society to "well-established scientist with a currently active research program who has made widely recognized major contributions to the field of Glycobiology."

## **ASMB** Awards

### **Senior Investigator Award**

The Senior Investigator award is presented to an established researcher for outstanding, continued contributions to the field. To be considered for this prestigious award, the nominee must be a current ASMB member, be active in matrix-related research, and be well recognized for making important scientific contributions to matrix biology. The awardee is invited to speak at one of the Plenary Sessions during the biennial meeting and is presented with a plaque, an honorarium, and complimentary conference registration. Nominations are called for from the membership prior to the biennial meeting and chosen by election of the ASMB council and officers.

### **Junior Investigator Award**

This award is presented to a newly established, independent investigator who has already made a high-impact finding (or findings) and who shows much promise for continued accomplishments. To be considered for this prestigious award, the nominee must meet the criteria as set forth in the NIH policies and be a current ASMB member and hold an entry-level faculty appointment (e.g., Instructor, Assistant Professor, or equivalent) at an accredited institution or be an entry-level scientist in industry. Nominees for the Junior Investigator Awardee are put forth by a sponsor and must include the CV of the nominee, a letter of support by the sponsor, and at least one other letter of support. The nominating packages are evaluated by and chosen by election of the ASMB council and officers. The awardee is invited to speak at one of the Plenary Sessions during the biennial meeting and is presented with a plaque, an honorarium, and complimentary conference registration.

### **Travel Awards:**

### **Selected Talks**

Six (6) Travel Awards will be given to outstanding abstracts selected for oral or poster presentation in one of the thematic concurrent sessions at the ASMB biennial meeting. To be considered for one of these awards, the candidates must be a trainee (i.e., a student or postdoctoral fellow) and an active ASMB member. In addition, the candidates need to indicate their interest in applying for the award and their preference that their abstract be considered for an oral presentation by checking the appropriate boxes on the abstract submission

form. Candidates must submit a CV and letter of recommendation (advisor or other senior investigator) during the abstract submission process. The abstracts are reviewed by the program and awards committee before the meeting and those chosen will then be informed. Each awardee is presented with a certificate and an honorarium and will be recognized at the meeting.

### **Poster Presentations**

Four (4) Travel Awards are selected onsite at each biennial meeting by a panel of judges who review the presented posters. The award is open to students and postdoctoral fellows who indicate at the time of their abstract submission that they wish to apply for the award. Candidates must submit a CV and letter of recommendation (advisor or other senior investigator) during the abstract submission process. These awards are limited to active ASMB members. The award is presented onsite at the biennial meeting and is accompanied by a certificate and an honorarium.

# The Journal of Biological Chemistry Herb Tabor Young Investigator Award

The JBC/Herbert Tabor Young Investigator Awards honor Tabor's invaluable contributions to the journal and to science as a whole. The awards also recognize the innovators and achievers in new generations of researchers who exemplify Tabor's values of creativity and scientific excellence.

The JBC associate editors select promising young researchers at scientific symposia and meetings throughout the year. Students, postdoctoral researchers, and faculty members who've not yet received tenure are eligible. The award includes a plaque and a \$1,500 prize.

## **ISMB** Awards

The ISMB will award three Travel Grants to attend the 2012 ASMB/SFG meeting. Applications are invited from international young scientists to present their work at the meeting.

### **FASEB** Awards

### MARC Poster/Platform (Oral) Presenter Travel Awards

Each award provides funding for one underrepresented minority graduate/ undergraduate student, postbaccalaureate or postdoctoral fellow who is 1st author and has been selected to give an oral or poster presentation.

# **American Society for Matrix Biology**

### **Award Winners**

### **ASMB Senior Investigator Award**

• Billy Hudson, Vanderbilt University

### **ASMB Junior Investigator Award**

• Thomas Barker, Georgia Institute of Technology

### **ASMB Travel Awards**

### **Concurrent sessions:**

- Lisa Ang, University of British Columbia
- Kurt Zimmerman, University of Alabama at Birmingham
- Purva Singh, Princeton University
- Marion Jeanne, University of California, San Francisco

### **Posters**

- Ryan Petrie, National Institutes of Health
- Sandeep Khatri, University of Pittsburgh
- On-site (4 awards to be determined)

### **TABOR**

 Alexandra Naba, MIT - Koch Institute for Integrative Cancer Research

### **One Award TBA**

### ISMB Distinguished Investigator Award

• Richard Hynes, Massachusetts Institute of Technology

### ISMB Travel Awards

- Vanessa López-Alpuche, University of Oulu, Oulu, Finland
- Alessandro Malara, University of Pavia, Pavia, Italy
- Wei Xin, University of Cologne, Cologne, Germany

### SFG Rosalind Kornfeld Award

• Werner Reutter, Charité - Universitätsmedizin Berlin

### SFG Karl Meyer Award

• Kurt Drickamer, Imperial College

### **FASEB MARC Poster Award**

- Deborah Leon, Boston University School of Medicine
- Kristina Aguilera, UT Southwestern Medical Center

### **SFG Travel Award Winners**

- Samar Abdulkhalek, Queens University
- Akhil Kumar Agarwal, ACTREC
- Farah Alghamdi, Queens University
- Liaqat Ali, University of Gothenburg
- Frederica Alisson da Silva, Instituto de Biofisica Carlos Chagas Filho, Brazil
- Margaret Baker, University of Hawaii at Manoa
- Frank Batista, Albert Einstein College of Medicine
- Charles DeRossi, Heidelberg University Hospital, Germany
- Sabrina Etzold, Institute of Food Research, UK
- Gagandeep Gahlay, University of Wyoming
- Christoph Geisler, University of Wyoming
- Octavia Goodwin, Louisiana State University
- Liang Han, Boston University
- Takumi Kiwamoto, Johns Hopkins University
- Albert Lee, Johns Hopkins University
- Yuh-Jin Liang, University of Washington
- Renpeng Liu, Emory University
- Alison Mahan, Ragon Institute of MGH, MIT and Harvard
- Megan L. Mickum, Emory University
- Aaron Petrey, University of Georgia
- Amit Ranjan, ACTREC
- Achinoam Ravet, Ben-Gurion University
- Leslie Revoredo, Case Western University
- Lucia Renee Ruhaak, University of California, Davis
- Yasuhiro Sakai, Shinshu University
- Kausar Samli, University of Georgia
- Matthew Schultz, University of Alabama at Birmingham
- David Scott, University of Alabama at Birmingham
- Chun Shao, Louisiana State University
- Sandra Thiemann, University of California, Los Angeles
- Lucas Veillon, University of Georgia
- Marion Waltamath, Complex Carbohydrate Research Center, University of Georgia
- Hua-Xing Wei, Albert Einstein College of Medicine
- Paul Robin Wratil, Charité Universitätsmedizin Berlin
- Joseph Zapater, University of Illinois at Chicago
- Hui Zhou, Harvard Medical School

# General Information

### **Registration Hours**

The meeting registration desk is located in the Grande Foyer of the Sheraton San Diego Hotel and Marina next to the Grande Ballroom. Name badges and conference materials can be picked up at this location. The desk will be staffed during the following hours.

- Sunday November 11th......8:00 AM 7:30 PM
- Monday November 12th.....7:00 AM 5:00 PM
- Tuesday November 13th ......7:00 AM 5:00 PM

### Registration

Registration fees include the Opening Reception on Sunday night, refreshment breaks, continental breakfast Monday, Tuesday, and Wednesday, Poster Session I/II lunches, scientific sessions, and one program book. Registration fees exclude hotel costs. On-site registration will be accepted with payment via checks and credit cards.

### Catering

Included in registration fees are the following catered events:

- Sunday night reception (Hot and cold hors d'oeuvres with a California flavor, desserts, plus 1 ticket for Beer/ Wine/Soda and Cash Bar)
- Monday, Tuesday, and Wednesday Breakfast (Classic continental fare, Coffee/Tea)
- Monday and Tuesday Poster Session Boxed Lunch (various sandwich combinations, side, dessert and a drink)
- AM and PM coffee breaks

### **Internet Access**

Internet access is complimentary in the guest rooms for those staying onsite at the Sheraton San Diego Hotel and Marina within the meeting block. Complimentary access is also provided by the conference for attendees in the foyers, meeting spaces and common areas of the hotel including the Cyber Café (Marina 6).

• Use password: asmbsfg2012.

### Speaker Ready Room and Cyber Café

Use the Cyber Cafe during open hours to view abstracts online, check your email, meet with small groups to discuss areas of interest, have a mini-job fair and meet with prospective employers (see message and job board near the registration desk), or just sit and meet other conference attendees!

Presenters are asked to load their talks at least 2 hours prior to their sessions by visiting the speaker ready room (Marina 6). For loading or if you would like to practice your presentation, please visit the speaker ready room in the Marina 6 during registration hours. If you require any assistance, please contact one of the AV Technicians. Please arrive in the session room at least 15 minutes prior to your start time. Wednesday morning presenters need to upload talks by Tuesday evening. There are no Speaker Ready Room hours on Wednesday.

### **Open hours:**

- Sunday November 11th..... 8:00 AM 6:00 PM
- Monday November 12th.....7:00 AM 5:00 PM
- Tuesday November 13th ......7:00 AM 5:00 PM

### Airport and Transportation

The San Diego International Airport (SAN) is approximately 1.61 km/1.0 miles from the hotel. The Sheraton San Diego Hotel and Marina offers a complimentary shuttle running every 20 minutes between the hours of 5am and 12am. Outside of these hours guests may request a pickup by phoning the hotel directly. These shuttle vans are white with baby blue accents and run from the Marina Hotel, Bay and the airport terminals. Taxis are also readily available at the airport and cost around \$6.

### **Parking**

The hotel offers valet service: \$30 and pay self parking: \$22.

# **American Society for Matrix Biology**

### Poster Set-up/Poster Sessions

Poster boards will be set-up in the Nautilus III, IV and V. Please post and remove your posters as described in your acceptance letters. The organizers are not responsible for any materials posted. Posters will be presented in two sessions. Both sessions will include lunch provided to all attendees.

- Poster Session I: Monday, 11/12/2012, 12:00 2:00 PM
- Poster Session II: Tuesday, 11/13/2012, 12:00 2:00 PM

### **Abstracts**

Abstracts are available for online viewing on the website, complete with searching and PDF printing options. Log into your registration on the website to access.

### **Exhibition**

Please take time to visit the exhibit displays in the Grande Ballroom A during the breaks and poster sessions. See the exhibitor listing for detailed information regarding our sponsoring companies.

### **Exhibits Schedule:**

•	Sunday November 11th	12:00 PM - 7:00 PM
•	Monday November 12th	7:30 AM – 5:30 PM
•	Tuesday November 13th	7:30 AM – 6:00 PM

### Wednesday November 14th .....7:30 AM – 12:00 PM

### **Accompanying Persons**

Guests are welcome to enjoy the city during the conference hours. The hotel provides babysitting services if required. See the hotel concierge for information.

### Membership


All members are encouraged and invited to attend the Member Business Meetings on Tuesday, November 13 from 2:00 – 2:30 PM. ASMB will meet in the Grande Ballroom C and SFG will meet in Grande Ballroom B. The advice and guidance of both memberships on current society issues are welcome in these "open forum" meetings. If you are not currently a member, applications are available at the Registration Desk.

### **Special Needs**

Registrants with special needs are invited to contact the Registration Desk or hotel concierge for assistance.

### Liability

Neither the host venue nor the organizers can be held responsible for any personal injury, loss, damage to private property or additional expense incurred as a result of delays or changes in air, rail, sea, road or other services. All participants are encouraged to make their own arrangements for health and travel insurance.





Renaissance Vinoy Resort & Golf Club 501 5th Avenue NE, St. Petersburg, Fla.



# **Exhibitor Listing**

### Table 1

V-Labs (bronze level sponsor)

423 North Theard Street Covington, LA 70433

www.v-labs.com

*e*: v-labs@v-labs.com *p*: (985) 893-0533

### Table 2

### Thermo Fisher Scientific (bronze level sponsor)

355 River Oaks Parkway San Jose, CA 95134

www.thermofisher.com

p: (408) 965-6000

### Table 3

### ProZyme, Inc. (bronze level sponsor)

3832 Bay Center Pl. Hayward, CA 94545

www.prozyme.com

*e*: info@prozyme.com *p*: (510) 638-6900

### Table 4

### EyLabs (bronze level sponsor)

107 N. Amphlett Blvd San Mateo, CA 94401

www.eylabs.com

p: (650) 342 3296

### Table 5

### **Axxora** (bronze level sponsor)

6181 Cornerstone Court East San Diego, CA 92121

www.axxora.com

*e*: axxora-usa@axxora.com *p*: (858) 550-8830

### Table 6

### R&D Systems (silver level sponsor)

614 McKinley Place NE Minneapolis, MN 55413

www.rndsystems.com

*e*: info@RnDSystems.com *p*: (612) 379-2956

### Table 7

### Healthpoint Biotherapeutics (silver level sponsor)

3909 Hulen St. Fort Worth, TX 76107 www.healthpointbio.com

p: (817) 900-4000

### Table 8

### Cedarlane Laboratories, Inc. (silver level sponsor)

1210 Turrentine Street Burlington, NC 27215

www.cedarlanelabs.com

*e*: service@cedarlanelabs.com *p*: (336) 513-5135

### Table 9

### EMD Millipore (silver level sponsor)

290 Concord Rd Billerica, MA 01821

www.emdmillipore.com

e: emdinfo@merckgroup.com p: (800) 854-3417

### Table 10

### **Oxford University Press**

2001 Evans Rd. Cary, NC 27513

www.oxfordjournals.org

p: (919) 677-0977

# **American Society for Matrix Biology**

### Table 11

3D Biomatrix (bronze level sponsor)

1600 Huron Parkway Building 520, 2nd Floor Ann Arbor, MI 48109

www.3dbiomatrix.com

*e*: support@3dbiomatrix.com *p*: (734) 272-4688

### Table 12

### International Society for Matrix Biology

(partner)

www.ismb.org

### Table 13

### FASEB MARC (Minority Access to

Research Careers) (bronze PLUS level sponsor)

9650 Rockville Pike Bethesda, MD 20814

www.faseb.org/marc

*e*: marc@faseb.org *p*: (301) 634-7020

### Table 14

Cook Biotech (gold level sponsor)

1425 Innovation Place West Lafayette, IN 47906

www.cookbiotech.com

p: (765) 497-3355

### Table 15

### New England BioLabs (gold level sponsor)

240 County Road Ipswich, MA 01938

www.neb.com

*e*: info@neb.com *p*: 1-800-632-5227

### Table 16

### Sumitomo Bakelite Co., Ltd. (gold level sponsor)

5-8 Higashi-Shinagawa 2-chome Shinagawa-ku, Tokyo 140-0002 www.sumibe.co.jp/english

p: +81-3-5462-4111

### Table 17

QA-Bio (bronze level sponsor)

128 Vista Monte Palm Desert, CA 92260

www.qa-bio.com

*e*: info@QA-Bio.com *p*: (760) 568-3657



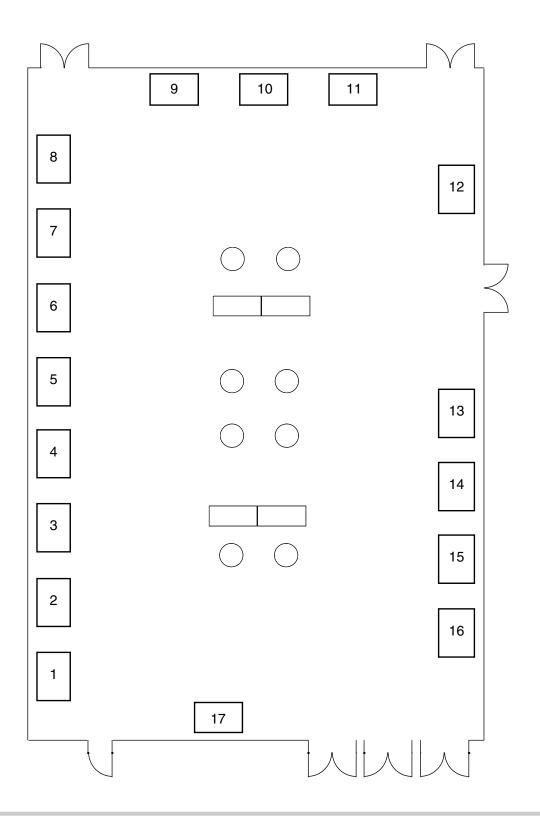
American Society for Matrix Biology

Visit our website in 2013 for details on the next ASMB meeting to be held in the fall of 2014. Location to be announced!

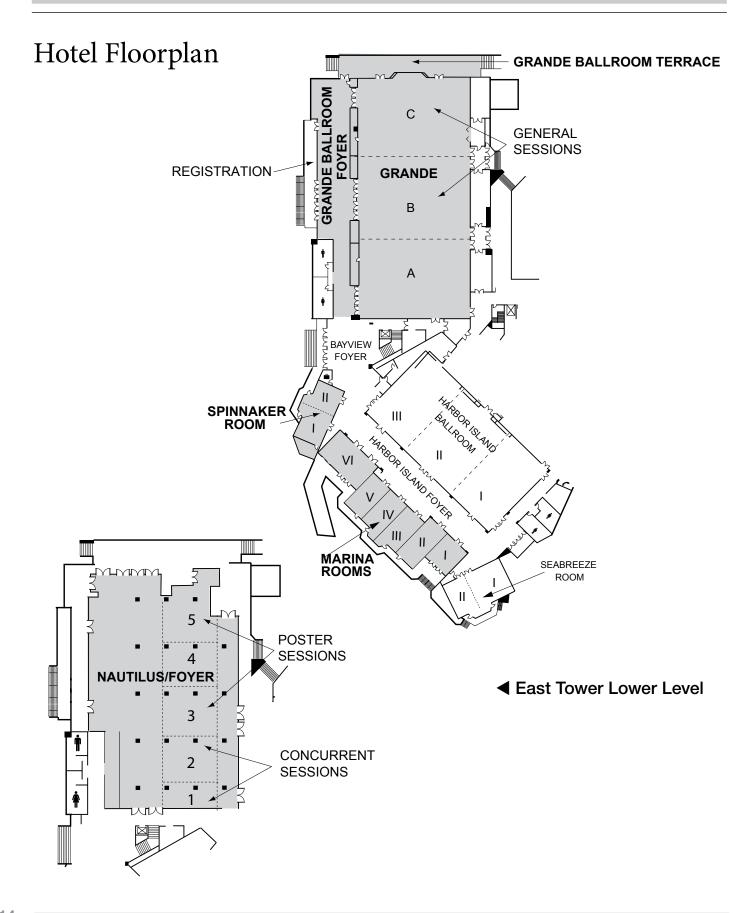
Go to asmb.net for more information

# Exhibit Hall Floorplan

### **Grande Ballroom A**



# **American Society for Matrix Biology**



### **Social Events**

### **Opening Reception**

Sunday, November 11 from 6:00 – 7:00pm. This event will mark the opening of the conference, at the Sheraton San Diego Hotel and Marina in the Grande Foyer and Grande Ballroom A. Hot and cold hors d'oeuvres with a California flavor, desserts, plus 1 ticket for Beer/Wine/Soda and Cash Bar Please come and join your fellow attendees to celebrate the official opening of the program.

### Banquet (ticket required)

Tuesday, November 13 from 7:00 – 10:00pm. This event will be held in the Grande Ballroom C. of the Sheraton San Diego Hotel and Marina. Attendees are encouraged to purchase a ticket and come to enjoy music, entertainment, food and conversation with fellow professionals.

# Other Meetings

### Sunday, November 11

### ASMB Council Meeting (by invitation only)

- 8:00am -12:00pm
- Marina 5

### SFG Council Meeting (by invitation only)

- 3:00pm 5:00pm
- Marina 5

### Monday, November 12

# **Glycobiology Editorial Board Meeting Lunch** (by invitation only)

- 12:00pm 1:30pm
- Spinnaker I/II

# Matrix Biology Editorial Board Meeting Lunch (by invitation only)

- 12:00pm 1:30pm
- Marina 5

### Tuesday, November 13

# National Academy of Sciences Lunch – Future of Glycoscience (pre-registration required)

- 12:00pm 1:00pm
- Spinnaker I/II

# **ASMB Business Meeting –** open to all ASMB members

- 2:00pm 2:30pm
- Grande Ballroom B

# **SFG Business Meeting –** open to all SFG members

- 2:00pm 2:30pm
- Grande Ballroom C



Proudly celebrating 100 years of service to the biological and biomedical sciences community



# We Support Scientists By:

- · Advocating for funding for biological research
- · Advancing policies that facilitate research and reduce regulatory burden
  - Improving the environment for science training and education

FASEB, the voice of biological and biomedical researchers, represents 26 scientific societies and over 100,000 scientists and engineers.

### Join our e-Action Alert

Help us communicate with Congress on key research issues by visiting **www.faseb.org/StandUp** to join our e-Action list and keep up with the latest policy news.

### FASEB thanks SFG and its members for their support

If you're not a member of SFG, join now. Benefits include reduced fees for scientific meetings, conferences, and journals; access to professional development and career resources; and opportunities to contribute to science policy, advocacy, and public education.



Join SFG at www.glycobiology.org

# Scientific Program

### Sunday, November 11th

Registration 8:00 am - 7:30 pm

Location: Grande Foyer

8:00 am - 6:00 pm Speaker Ready Room / Cyber Café

Location: Marina 6

8:00am - 12:00 pm

ASMB Council Meeting

(by invitation only) Location: Marina 5

8:30am - 1:30 pm

### SFG Guest Symposium I

Advances in Glycoprotein Production, Characterization and Modification

Location: Nautilus II

Pre-Registration required.

Co-Chairs: Qun Zhou (Genzyme), John Briggs (Genentech),

and Sam Tep (Biogenidec)

Speakers: Xiaoying Jin, Matthew DeLisa, Parastoo Azadi, Lori Yang, Damian Houde, Steffen Goletz, John Cipollo, Edith

Chang, Stephen Cohen, Lynn Gennaro

8:30am - 5:30 pm

### ASMB Guest Symposium I

Wound Healing Society: Quantifying Heterogeneity and Modeling Complexity in the Injury Response. Implications for Therapeutics Development

Location: Nautilus I

Pre-Registration Required.

Organized by: Andrew Baird, UCSD

Quantifying Heterogeneity and Modeling Complexity in the Injury Response. Implications for Therapeutics Development.

Topics include:

- 1. Epithelial and Endothelial Barriers in Injury, Response and
- 2. Afferent and Efferent Neuronal Pathways Signaling Injury Responsiveness.
- 3. Systemic Contributions to Responsiveness Predict Repair.
- 4. Tissue-Dependent Heterogeneity in the Response to Infection and Immunity.
- 5. Distinguishing Stem Cell Niches in Tissues and Bone Marrow.
- 6. Mathematical Modeling to Predict Response and Resolution.

12:00 - 5:30 pm

### **SFG Guest Symposium II**

Consortium for Functional Glycomics Participating Investigator Meeting and Symposium

Location: Grande Ballroom B

Pre-Registration required

Organized by: James Prestegard, University of Georgia, and Daron Freedberg (NIH-FDA)

Speakers: Jeffery Esko, University of California - San Diego, Paul DeAngelis, University of Oklahoma Health Sciences Center, Cynthia Larive, University of California -Riverside, Joe Zaia, Boston University, Brian Cobb, Case Western Reserve University, Laura Kiessling, University of Wisconsin - Madison, Geert-Jan Boons, University of Georgia - CCRC, Daron Freedberg, NIH-FDA.

12:00 - 7:00 pm

**Exhibits** 

Location: Grande Ballroom A

1:00 - 4:00 pm

### **ASMB Guest Symposium II**

TERMIS: Tissue Engineering & Regenerative

Medicine International Society

Location: Grande Ballroom C

Organized by: Anthony Ratcliffe, Synthasome, Inc and Karen Christman, University of California San Diego

Matrix for Vascular and Lung Regeneration Laura E. Niklason, Yale University

Extracellular Matrix Scaffolds for Airway Repair Thomas W. Gilbert, University of Pittsburgh

Injectable Extracellular Matrix Based Hydrogels for Treating Cardiovascular Disease

Karen L. Christman, University of California San Diego

The Extracellular Matrix in Biomaterials Design and Tissue Engineering

Jennifer H. Elisseeff, Johns Hopkins University

3:00-5:00 pm

SFG Board Meeting

(by invitation only) Location: Marina 5

# **American Society for Matrix Biology**

6:00 - 7:00 pm

Opening Reception

Location: Grande Foyer and Grande Ballroom A

7:00 - 8:00 pm

ASMB and SFG Society Welcome

Location: Grande Ballroom B & C

Chairs: Hudson Freeze and Jean Schwarzbauer

**Keynote Lecture** 

Chairs: Hudson Freeze and Jeff Davidson

Bioorthogonal Chemistry for Glycoprofiling and Beyond

Carolyn Bertozzi, University of California, Berkeley

Monday, November 12th

7:00 am - 5:00 pm Registration

Location: Grande Foyer

7:30 – 8:30 am Continental Breakfast Location: Grande Foyer and Grande Ballroom A

7:30 - 8:30 am

Career Mentoring Breakfast

(\*pre-registration required)

Location: Marina 5

Career Mentoring Breakfasts will provide students, postdoctoral scientists, and professionals an opportunity to discuss topics relevant to career development, planning, and transitions with experienced and committed mentors in a relaxed, small group setting.

7:30 am – 5:30 pm Exhibits Location: Grande Ballroom A

7:00 am - 5:00 pm Speaker Ready Room / Cyber Café

Location: Marina 6

8:30 - 10:00 am

**Plenary I:** Stem and Progenitor Cells, Genetic Therapy and Regenerative Medicine

Location: Grande Ballroom B & C

Chair: Linda Sandell, Washington University Medical School

8:30 am

Glycobiology of Human Pluripotent Stem Cells

Steve Dalton, University of Georgia

1 9:00 am

Siglec-Sialoglycan Binding Regulates Cell-Cell Interactions

Ronald Schnaar, Johns Hopkins School of Medicine

9:30 am

Stem Cell Therapies in Epidermolysis Bullosa

Angela Christiano, Columbia University Medical Center

10:00 - 10:30 am Coffee Break

Location: Grande Foyer and Grande Ballroom A

10:30 - 12:00 pm

**Plenary II:** Biomaterials and Matrix Engineering

Location: Grande Ballroom B & C

Chair: Adam Engler, University of California, San Diego

10:30 am

Hydrogels as Synthetic Extracellular Matrices

Kristi Anseth, University of Colorado at Boulder

11:00 am

Mechanical Regulation of Cell Adhesion and Function

Christopher Chen, University of Pennsylvania

11:30 am

Biofunctional Hydrogels: ECM-mimetic Materials

for Tissue Repair

Andres Garcia, Georgia Institute of Technology

12:00 - 2:00 pm

Poster Session I / Lunch

Location: Nautilus III, IV, V

12:00 - 1:30 pm

Matrix Biology Editorial Board Meeting Lunch

(by invitation only)

Location: Marina 5

12:00 - 1:30 pm

Glycobiology Editorial Board Meeting Lunch

(by invitation only)

Location: Spinnaker I/II

2:00 - 3:30 pm

**Concurrent Sessions 1 - 4** 

**CS1:** Matrix and Carbohydrate Immunology

Location: Grande Ballroom C

Chair: Jim Paulson

2:00 pm

### Siglecs in B cell Tolerance

Jim Paulson, The Scripps Research Institute

Selected Talks

3 2:30 pm

SFG Travel Award Winner:

Glycosylation of IgG by B cells is Regulated by Immune Stimuli

Alison Mahan, Ragon Institute of MGH, MIT and Harvard

4 2:50 pm

Identification of Endogenous Lung Proteins Bearing Glycan Counter-receptors for Mouse Siglec-F Toshihiko Katoh, Complex Carbohydrate Research Center, University of Georgia

5 3:10 pm

Listeria Monocytogenes Subverts 2-O-sulfated HS Domains in Syndecan-1 to Promote Its Infection Rafael Aquino, Children's Hospital, Harvard Medical School

**CS2:** Matricellular Proteins

Location: Nautilus I
Chair: David Roberts

6 2:00 pm

Thrombospondin-1 Signaling Through CD47 Regulates Cell and Tissue Radiosensitivity Via Autophagy David Roberts, NIH, NCI, CCR

Selected Talks

**7** 2:30 pm

The Search For Proteins Bound to C-mannosylated TSR-derived Peptides Involved in the Regulation of TGF-ß Signaling in Cultured Fibroblasts Yoshito Ihara, Wakayama Medical University

8 2:50 pm

Collagen Signaling Promotes Hypoxia Induced Tumor Progression in Murine Models of Pancreatic Cancer Lee Rivera, UT Southwestern Medical Center

9 3:10 pm

Matrix-associated Glycoprotein 2 (MAGP2) Binds TGFB Superfamily Ligands and MAGP2 Loss-offunction Has Pleiotropic Effects in Vivo Michelle D. Combs, Washington University School of Medicine

**CS3:** Receptors, Signaling, and Cytoplasmic Glycosylation

Location: Grande Ballroom B

Co-Chairs: Ambra Pozzi and Gerald Hart

2:00 pm

Role of Collagen Binding Receptor in Renal Fibrosis. Ambra Pozzi, Vanderbilt University Selected Talks

10 2:30 pm

SFG Travel Award Winner:

O-GlcNAc Regulated Arginine Methylation: A New Paradigm in Survival Signaling

Albert Lee, The Johns Hopkins University

**11** 2:50 pm

Combating Adaptation to Stretch Conditioning Through Prolonged Activation of Extracellular Signal-Regulated Kinase

Justin Weinbaum, University of Minnesota

12 3:10 pm

Recognition of Hyaluronan By Siglec-9 Blunts Neutrophil Activation: Molecular Mimicry by Group A Streptococcus

Ismael Secundino-Vélazquez, Glycobiology Research and Training Center, University of California, San Diego

**CS4:** Vascular Biology, Elastic Fibers, and Related Diseases

Location: Nautilus II
Chair: Cecilia Giachelli

2:00 pm

Vascular Matrix Calcification
Cecilia Giachelli, University of Washington

Selected Talks

**13** 2:30 pm

ASMB Travel Award Winner:

COL4A1 and COL4A2 Mutations Cause Abnormal Angiogenesis and Genetically Modifiable Cerebrovascular Diseases

Marion Jeanne, University of California, San Francisco (UCSF)

**14** 2:50 pm

Expression of V3 Versican in Arterial Smooth Muscle Cells Reprograms Cell Phenotypes by Modulating TGF-ß- and EGF-induced Signaling Pathways Inkyung Kang, Benaroya Research Institute

**15** 3:10 pm

Extracellular Regulation of BMP Signaling by Fibrillin Microfibrils

Alexander Wohl, University of Cologne, Germany

3:30 – 4:00 pm Coffee Break

Location: Grande Foyer and Grande Ballroom A

4:00 - 5:30 pm

**Concurrent Sessions 5-8** 

# American Society for Matrix Biology

CS5: Carbohydrate and Matrix Metabolism in Disease States

Location: Grande Ballroom C

Chair: Marian Young

4:00 pm

Key Roles of Proteoglycans and Their Partners in Skeletal Homeostasis and Disease

Marian Young, NIH, NIDCR

Selected Talks

**16** 4:30 pm

Patient Fibroblast Alpha-Dystroglycan Glycosylation Studies: A Versatile Tool for Identification of Novel Muscular Dystrophy Disease Genes

Tobias Willer, Howard Hughes Medical Institute, University of Iowa

Glycomic Analysis of Cell Lineages Derived From Salt-and-Pepper Syndrome iPS Cells

Kazuhiro Aoki, Complex Carbohydrate Research Center, University of Georgia

**18** 5:10 pm

An Absence of ADAMTS5 Significantly Reduces Degenerative Changes in Dystrophic Skeletal Muscle Chantal Coles, Murdoch Childrens Research Institute

**CS6:** Basement Membranes

Lcation: Nautilus I

Chair: Taina Pihlajaniemi

4:00 pm

Collagen XIII - A Novel Neuromuscular Junction Component

Taina Pihlajaniemi, University of Oulu

Selected Talks

19 4:30 pm

Prolyl 3-hydroxylation of Type IV Collagen is Obligatory to Avoid Early Embryonic Lethality in Mice Elena Pokidysheva, Shriners Hospital for Children

20 4:50 pm

Fibrillin-1 Deficiency in Cardiac Basement Membrane Zone Causes Myopathy in Marfan Syndrome Jason Cook, Mount Sinai School of Medicine

**21** 5:10 pm

Feasibility of Repairing GBM Defects in Alport Syndrome

Jeffrey Miner, Washington University School of Medicine

**CS7:** Genetics and Gene Expression

Location: Grande Ballroom B

Chair: Kelley Moremen

Regulation and Recombinant Production of Mammalian Glycosylation Enzymes

Kelley Moremen, University of Georgia

Selected Talks

22 4:30 pm

Nervous System-Specific Sialylation in Drosophila Hilary Scott, Texas A&M University

**23** 4:50 pm

**Epigenetic Silencing of Cosmc in Leukocytes Expressing Tn Antigen** 

Rongjuan Mi, Emory University School of Medicine

24 5:10 pm

Macrophage Proteoglycans: Decrease in Sulfation **Results in Accentuated Atherosclerosis** 

Philip L.S.M. Gordts, University of California, San Diego

**CS8:** Mechanobiology and Biomedical Engineering

Location: Nautilus II Chair: Thomas Barker

4:00 pm

ASMB Junior Investigator Awardee:

Mechanochemical Signaling of the ECM

Thomas Barker, Georgia Institute of Technology

Selected Talks

25 4:30 pm

Matrix Elasticity and Cell Geometry Regulate Betacatenin Signalling in Mesenchymal Stem Cells Silvia Goldoni, Imperial College London

26 4:50 pm

**Evaluating Fibronectin Conformation Based on Biochemical and Mechanical Cues** 

Brant Hubbard, Boston University

Myoepithelial Cells Mediate the Balance Between Cytoskeletal Tension and Extracellular Stiffness During Mouse Submandibular Salivary Gland Development Sarah Peters, University at Albany, SUNY

6:00 - 7:30 pm

SFG Award Lectures

Location: Grande Ballroom C

Chair: Hudson Freeze

6:15 pm

Rosalind Kornfeld Award:

Some Face Lifting of NANA

Introduction: Carolyn Bertozzi

Werner Reutter, Charité - Universitätsmedizin Berlin

6:45 pm

Karl Meyer Award: Recognizing Sugars

Introduction: Richard Cummings Kurt Drickamer, Imperial College

6:00 - 8:00 pm

**ASMB Award Lectures** 

Location: Grande Ballroom B

Chairs: Jean Schwarzbauer and David Hulmes

Join us for the presentation of the ASMB Junior and Senior Investigator awards and lecture presentations by the ASMB Senior and ISMB Distinguished Investigator Awardees.

6:00 pm

ASMB Senior Investigator Award:

Collagen IV Glycoprotein: An Essential Innovation

at the Dawn of Tissue Evolution Billy Hudson, Vanderbilt University

6:45 pm

ISMB Distinguished Investigator Award:

**Decoding the Matrix** 

Sponsored by The International Society of Matrix Biology (ISMB) Richard Hynes, Massachusetts Institute of Technology

ISMB Travel Awards

28 Collagen XVIII Regulates Hair Follicle Cycling and Growth of Skin Tumors

Vanessa López-Alpuche, University of Oulu, Oulu, Finland

29 Fibronectin, Laminin and Type IV Collagen are Key Components of the Sinusoids-associated Megakaryocyte Niche Within Bone Marrow Alessandro Malara, University of Pavia, Pavia, Italy

30 Collagen II Plays an Important Role in the Differentiation of Chondrocytes Via Regulating the Ihh/PTHrP Axis

Wei Xin, University of Cologne, Cologne, Germany

### Tuesday, November 13th

7:00 am - 5:00 pm Registration

Location: Grande Foyer

7:30 am - 8:30 am Continental Breakfast Location: Grande Foyer and Grande Ballroom A 7:30 - 8:30 am

Career Mentoring Breakfast

(\*pre-registration required)

Location: Marina 5

Career Mentoring Breakfasts will provide students, postdoctoral scientists, and professionals an opportunity to discuss topics relevant to career development, planning, and transitions with experienced and committed mentors in a relaxed, small group setting.

7:30 am - 6:00 pm Exhibits

Location: Grande Ballroom A

7:00 am - 5:00 pm Speaker Ready Room / Cyber Café

Location: Marina 6

8:30 - 10:00 am

**Plenary III:** Biosynthesis, Secretion and Assembly

Location: Grande Ballroom B & C

Chair: Robert Haltiwanger, Stony Brook University

8:30 am

Stabilizing Proteins by N-Glycosylating Their Reverse Turns is Also a Prescription for Increased N-Glycosylation Efficiency

Jeffery Kelly, The Scripps Research Institute

9:00 am

Imaging the Secretory Pathway and its Dynamics Jennifer Lippincott-Schwartz, NICHD

9:30 am

Collagen Glycosylation

Theirry Hennet, University of Zurich

10:00 - 10:30 am Coffee Break

Location: Grande Foyer and Grande Ballroom A

10:30 am - 12:00 pm

Plenary IV: Immunology and Inflammation

Location: Grande Ballroom B & C

Chair: Michael Hawkeye Pierce, University of Georgia

10:30 am

The Lymphocyte Homing Cascade Updated Steve Rosen, University of California, San Francisco

11:00 am

Integrins and the Immune Response

Yoji Shimizu, University of Minnesota

31 11:30 am

Regulation of Leukocyte Migration Through Galectin-Glycan Interactions

Linda Baum, UCLA

# **American Society for Matrix Biology**

12:00 - 2:00 pm

Poster Session II/ Lunch Location: Nautilus III, IV, V

12:00 - 1:00 pm

National Academy of Sciences Luncheon – Future of Glycoscience

Location: Spinnaker

(\*Pre-registration required)

2:00 - 2:30 pm

ASMB Business Meeting
Location: Grande Ballroom C
Chair: Jean Schwarzbauer

2:00 - 2:30 pm

SFG Business Meeting
Location: Grande Ballroom B
Chair: Hudson Freeze

2:30 – 4:00 pm

**Concurrent Sessions 9-12** 

CS9: Stem/Progenitor Cells and Their Environment

Location: Grande Ballroom C

2:30 pm

Chair: Hiroshi Nakato

Heparan Sulfate Proteoglycans in Gradients and Niche

Hiroshi Nakato, University of Minnesota

Selected Talks

32 3:00 pm

ST6Gal-I Sialyltransferase is Highly Upregulated in Epithelial Cancers, and Correlates With Stemness in Both Normal and Cancer Stem Cell Populations Amanda F. Swindall, University of Alabama at Birmingham

**33** 3:20 pm

Substrate Stiffness Dependent Vinculin Activation Modulates Mechanosensitive Stem Cell Differentiation Andrew Holle, UC San Diego

**34** 3:40 pm

Epithelial Stem Cell and ECM Dynamics in C. elegans Molting Cycles

Alison Frand, University of California, Los Angeles

**CS10:** Biosynthesis, Protein Folding, Secretion, and Matrix Assembly

Location: Nautilus I
Chair: Lance Wells

2:30 pm

Remodeling of Glycans on Mammalian Cells Lance Wells, University of Georgia

Selected Talks

**35** 3:00 pm

Structural Basis of Procollagen Trimerization and Regulation of C-terminal Processing

Jean-Marie Bourhis, CNRS/University of Lyon 1, Lyon, France; University Joseph Fourier/EMBL/CNRS, Grenoble, France

**36** 3:20 pm

Glycosyltransferase-specific Golgi Targeting Mechanisms

Armen Petrosyan, University of Nebraska Medical Center

**37** 3:40 pm

ASMB Travel Award Winner:

Fibronectin Matrix Assembly Promotes Mesenchymal Cell Condensation During Chondrogenic Differentiation

Purva Singh, Princeton University

**CS11:** Cancer Microenvironment

Location: Grande Ballroom B Chair: Richard Cummings

38 2:30 pm

Altered O-Glycan Expression in Tumor Glycoproteins: Genetics and Consequences

Richard Cummings, Emory University

Selected Talks

**39** 3:00 pm

Heparanase Promotes Myeloma Bone Disease by Regulating the Bone Microenvironment Yang Yang, University of Alabama at Birmingham

40 3:20 pm

Basement Membrane Localized Tumor Cells are Protected From HER2-targeted Therapy in Vivo Jason Zoeller, Harvard Medical School

**41** 3:40 pm

Tabor Award Winner:

The Extracellular Matrix: Proteomic Signatures of Breast Cancer Progression and Metastasis Alexandra Naba, MIT - Koch Institute for Integrative Cancer Research

### CS12: Glycomics/Chemical Biology I: Function

Location: Nautilus II
Chair: Linda Hsieh-Wilson

2:30 pm

Chemoenzymatic Tools for Glycan Detection and Their Applications to Biology

Linda Hsieh-Wilson, Caltech/Howard Hughes Medical Institute

### Selected Talks

42 3:00 pm

Competition Between Core-2 GlcNAc Transferase and ST6GalNAc Transferase Regulates the Synthesis of the Leukocyte Selectin-ligand on P-selectin Glycoprotein Ligand-1

Sriram Neelamegham, State University of New York

43 3:20 pm

Glycoengineering at the Surface of Living Cell Nicolai Bovin, Shemyakin Institute of Bioorganic Chemistry RAS, Moscow, Russia

44 3:40 pm

SFG Travel Award Winner:

Engineering Carbohydrate Recognizing Biosensors via Computational Modeling and Directed Evolution Kausar N. Samli, The University of Georgia

4:00 - 4:30 pm Coffee Break

Location: Grande Foyer and Grande Ballroom A

4:30 - 6:00 pm

**Concurrent Sessions 13-16** 

**CS13:** Development

Location: Grande Ballroom C

Chair: Maurizio Pacifici

4:30 pm

Matrix Macromolecules in Limb Synovial Joint Development and Function

Maurizio Pacifici, Thomas Jefferson University

Selected Talks

46 5:00 pm

Adamtsl2 Modulates the Ratio of Fibrillin-1 to Fibrillin-2 in Tissue Microfibrils in a Mouse Model for Human Geleophysic Dysplasia

Dirk Hubmacher, Lerner Research Institute, Cleveland Clinic Foundation

47 5:20 pm

SFG Travel Award Winner:

Altered Activity and Localization of Cathepsin K Underlies the Cartilage Defects in a Zebrafish Model of Mucolipidosis II

Aaron Petrey, University of Georgia

**48** 5:40 pm

Glycan Glucuronylation is Essential for Female Fertility in Drosophila Melanogaster

Marion Marshall, Complex Carbohydrate Research Center, University of Georgia

**CS14:** Fibrosis, Proteolysis, and Tissue Repair

Location: Nautilus I Chair: Paul Noble

4:30 pm

Regulation of Pulmonary Fibrosis by Hyaluronan Synthase 2

Paul Noble, Duke University

Selected Talks

**49** 5:00 pm

ASMB Travel Award Winner:

Granzyme B-mediated Loss of Decorin Increases Collagen Fibril Irregularity and Susceptibility to Aortic Rupture in a Mouse Model of Abdominal Aortic Aneurysm

Lisa Ang, University of British Columbia

**50** 5:20 pm

ASMB Travel Award Winner:

Calreticulin is Required for TGF-beta Stimulation of Extracellular Matrix

Kurt Zimmerman, University of Alabama at Birmingham

**51** 5:40 pm

Restoring Laminin Polymerization by Transgenic Expression of aLNNd in Skeletal Muscle Improves Muscle Integrity of Laminin-a2-deficient Mice Stephanie Crosson, Robert Wood Johnson Medical School

**CS15:** Glycomics/Chemical Biology II: Analytical Methods

Location: Grande Ballroom B

Chair: Anne Dell

4:30 pm

Glycomics and Glycoproteomics: Status Quo and Quo Vadis

Anne Dell, Imperial College

Selected Talks

**52** 5:00 pm

SFG Travel Award Winner:

Detailed Structural Investigation of Beta-glucans from Yeast Cell Walls by Electron-transfer Dissociation Liang Han, Boston University

# American Society for Matrix Biology

**53** 5:20 pm

SFG Travel Award Winner:

MS Based Insight In Glycobiology: Tyrosine Kinase Inhibitors Alter the Cell Surface Glycosylation Patterns of Lung Cancer Cell Lines

L. Renee Ruhaak, University of California, Davis

II-6 Induction By Lipoteichoic Acids of the Immuno-Protective Lactococcus Lactis G121 is Tlr2 Independent

Kathleen Fischer, Division of Structural Biochemistry-

Research Center Borstel

CS16: Host-Pathogen Interactions

Location: Nautilus II Chair: Lora Hooper

4:30 pm

Lectin-Mediated Defense of the Intestinal **Epithelial Surface** 

Lora Hooper, UT Southwestern

Selected Talks

55 5:00 pm

Mucosal Immunity Mediated by Antibody-mucin Crosslinking

Samuel Lai, University of North Carolina, Chapel Hill

**56** 5:20 pm

A New Model for T Cell Dependent Immune Activation by Glycoconjugate Vaccines

Fikri Y. Avci, Harvard Medical School

**57** 5:40 pm

Group B Streptococcus Uses Sialic Acid Mimicry to Subvert Host Innate Immune Responses Through Engagement of Inhibitory Leukocyte Receptor Siglec-E Yung-Chi Chang, Glycobiology Research and Training Center, University of California, San Diego

7:00-10:00 pm Banquet (ticketed event)

Location: Grande Ballroom C

### Wednesday, November 14th

7:00 am - 12:00 pm Registration

Location: Grande Fover

7:30 - 8:30 am Continental Breakfast Location: Grande Foyer and Grande Ballroom A 7:30 - 8:30 am

Special Guest Lecture: Jennifer Zeitzer,

**Director of Legislative Relations** 

**FASEB Office of Public Affairs** 

Biomedical Research:

A Perspective from Washington, DC

Location: Grande Ballroom B & C

7:30am - 12:00 pm Exhibits Location: Grande Ballroom A

8:30 - 10:00 am

Plenary V: Rare Glycosylation and Matrix Diseases

Location: Grande Ballroom B & C Chair: Elaine Davis, McGill University

The Physiological Function of Heparan Sulfate: Insights that can be Gained from the Study of **Multiple Hereditary Exostoses** 

Yu Yamaguchi, Sanford Burnham Medical Research Institute

Matrix-Cell Interactions and Ascending Aortic Aneurysms

Hiromi Yanigasawa, Univ. of Texas Southwestern Medical Center

Exome Sequencing for Novel Disease Gene Discovery in Families with Rare Mendelian Phenotypes

Sessions Cole, Washington University, St. Louis

10:00-10:30 am Coffee Break

Location: Grande Foyer and Grande Ballroom C

10:30-12:00 pm

Plenary VI: Development and Morphogenesis

Location: Grande Ballroom B & C

Chair: Roy Zent, Vanderbilt Medical Center

45 10:30 am

Roles for Glycans in Mammalian Development and Spermatogenesis

Pamela Stanley, Albert Einstein College of Medicine

11:00 am

Protein Glycosylation in ECM Formation and Organogenesis

Kelly TenHagen, NIH

11:30 pm

The Role of MMP-17 Ortholog in Embryonic Zebrafish Development

Raman Ramachandran, Children's Hospital of Wisconsin

# Poster Session I: Monday, November 12th, 12:00 - 2:00 pm

### CS1: Matrix and Carbohydrate Immunology

### Posterboard #: B01 | Abstract #: 58

ST6Gal-I Prevents Macrophage Apoptosis via Sialylation of TNFR1

Zhongyu Liu, Amanda Swindall, Matthew Schultz, Daniel Bullard, Susan Bellis

University of Alabama at Birmingham, Birmingham, AL, USA

### Posterboard #: B02 | Abstract #: 60

Tonic for T-cells: Hyaluronan Promotes STAT5 Signaling in the Absence of IL-2

Paul Bollyky, Ben Falk, Melissa Pickett, Gerald Nepom, Thomas Wight Benaroya Research Institute, WA, USA

### Posterboard #: B03 | Abstract #: 62

Carbohydrate-specific Interaction of Mammalian Pancreatic α-amylases with Glycoproteins on Intestinal Mucosa Regulates Glucose Assimilation for Homeostasis

Kimie Date¹, Nana Kawasaki², Noritaka Hashii², Hiromi Sakagami¹, Haruko Ogawa¹

<sup>1</sup>Ochanomizu University; <sup>2</sup>National Institute of Health Sciences

### Posterboard #: B04 | Abstract #: 64

Attenuation of Type 3  $\alpha$ 2,3 Sialyltransferase (St3gal3) is Associated with Enhancement of Eosinophilic Allergic Airway Inflammation in Mice

Takumi Kiwamoto, Mary Brummet, Sherry Hudson, Mary Motari, Ronald Schnaar, Zhou Zhu, Bruce Bochner The Johns Hopkins University School of Medicine

### Posterboard #: B05 | Abstract #: 66

FUT2 Genotypes of the Premature Infant is Associated with Distinct Microbiota

David S. Newburg<sup>1</sup>, Zhuoteng Yu<sup>1</sup>, Diana Taft<sup>2</sup>, Anne Lagomarcino<sup>2</sup>, Kurt R. Schibler<sup>2</sup>, Dirk Givers<sup>3</sup>, Doyle Ward<sup>3</sup>, Ardythe L. Morrow<sup>2</sup> <sup>1</sup>Boston College; <sup>2</sup>Cincinnati Children's Hospital Medical Center; <sup>3</sup>Broad Institute, Cambridge, MA

### Posterboard #: B06 | Abstract #: 68

Antigen Mimicry by Mimivirus Collagens

Nikunj Shah, Andreas Hülsmeier, Thierry Hennet
University of Zurich, Institute of Physiology, Zurich, Switzerland

### Posterboard #: B07 | Abstract #: 70

Galectin-1 Differentially Regulates Migration of Immunogenic and Tolerogenic Dendritic Cells Across lymphatic Endothelium

Sandra Thiemann, Jeanette Man, Linda Baum University of California Los Angeles, CA, USA

### **CS2: Matricellular Proteins**

### Posterboard #: B08 | Abstract #: 72

SPARC as a Regulator of Collagen Signaling in Pancreatic Cancer

Kristina Y. Aguilera¹, Courtney D. Goldstein², Lee B. Rivera¹, Amy D. Bradshaw³, Rolf A. Brekken¹ ¹UT Southwestern Medical Center, TX, USA; ²Austin College, TX, USA; ³Medical University of South Carolina, SC, USA

### Posterboard #: B09 | Abstract #: 74

Localization of Growth Factor Binding Within the N-terminal Region of MAGP-1

Thomas Broekelmann, Michelle Combs, Clarissa Craft, Robert Mecham Washington University Medical School in Saint Louis

### Posterboard #: B10 | Abstract #: 76

Characterization of a recombinant HA binding protein: TSG6dHep-Fc

Lei Huang, Laurence Jadin, Qiping Zhao, Gina Wei, Ping Jiang, Michael Shepard Halozyme Therapeutics Inc.

### Posterboard #: B11 | Abstract #: 78

alpha-Dystroglycan O-Mannosylation Influences the Subsequent Addition of GalNAc by UDP-GalNAc Polypeptide N-Acetylgalactosaminyl-transferases

Duy Tran<sup>1</sup>, Jae-Min Lim<sup>2</sup>, Mian Liu<sup>2</sup>, Stephanie Stalnaker<sup>2</sup>, Lance Wells<sup>2</sup>, Kelly Ten Hagen<sup>1</sup>, Live David<sup>2</sup>
<sup>1</sup>NIDCR National Institutes of Health; <sup>2</sup>CCRC University of Georgia

### Posterboard #: B12 | Abstract #: 80

Expression of Matrix Components in Liver Cells: Studies in Human Hepatocytes (HepG2) and Hepatic Stellate Cells (LX-2)

Steven Penm, Megan Lord, Robert O'Grady, John Whitelock University of New South Wales, Kensington, NSW, Australia

### Posterboard #: B13 | Abstract #: 82

Reduction of Mutant COMP ER Retention and Cell Death by Drug Therapy

Karen Posey<sup>1</sup>, Francoise Coustry<sup>1</sup>, Alka Veerisetty<sup>1</sup>, Peiman Liu<sup>1</sup>, Joseph Alcorn<sup>1</sup>, Jacqueline Hecht<sup>1,2</sup>
<sup>1</sup>University of Texas Medical School at Houston, TX, USA;
<sup>2</sup>Shriners Hospital for Children, Houston, TX, USA

# **American Society for Matrix Biology**

### Posterboard #: B14 | Abstract #: 84

Increased Expression of Connective Tissue Growth Factor (CTGF/CCN2) Mediates Collective Cell Migration in Skin Epithelial Cells

Maryam G Rohani, Shula Harkavy, William C Parks University of Washington

### Posterboard #: B15 | Abstract #: 86

Expression of Pro And Mature Forms of Decorin and Biglycan in Costal Cartilage

Michael Stacey<sup>1</sup>, Anthony Asmar<sup>1</sup>, Olga Pakhomova<sup>1</sup>, Robert Kelly Jr.<sup>2</sup> <sup>1</sup>Frank Reidy Research center for Bioelectrics; <sup>2</sup>Children's Hospital of the King's Daughters

### Posterboard #: B16 | Abstract #: 88

Biochemical and Biological Characterization of Fibulin-7 Jun Tsunezumi, Hiromi Yanagisawa University of Texas Southwestern Medical Center, Department of Molecular Biology

### Posterboard #: B17 | Abstract #: 90

Human Microfibril-Associated Protein 4 is Highly Expressed in the Heart and Systemic Levels are Increased with Acute Myocardial Infarction

Helle Wulf-Johansson¹, Lars Melholt Rasmussen², Ida Tornøe¹, Niels Marcussen³, Ole Nielsen⁴, Uffe Holmskov¹, Grith Lykke Sorensen¹¹Sofie Lock Johansson, Anders Schlosser¹, Institute of Molecular Medicine, Cardiovascular and Renal Research, Odense, Denmark; ²Department of Clinical Biochemistry and Pharmacology, Odense University Hospital, Denmark; ³Department of Clinical Pathology, Odense Universitet Hospital, Odense, Denmark; ⁴Department of Pathology, Odense University Hospital, Odense, Denmark

# CS3: Receptors, Signalnig, and Cytoplasmic Glycosylation

### Posterboard #: B18 | Abstract #: 30

Collagen II Plays an Important Role in the Differentiation of Chondrocytes via Regulating the Ihh/PTHrP Axis

Wei XIN, Mats Paulsson, Frank Zaucke Center for Biochemistry, Medical Faculty, University of Cologne, Cologne, Germany

### Posterboard #: B19 | Abstract #: 92

Neu1 Sialidase And Matrix Metalloproteinase-9 Cross-Talk in Alliance With Insulin Receptors is an Essential Molecular Signalling Platform for Insulin-Induced Receptor Activation

Farah Alghamdi, Myron Szewczuk Queen's University, Kingston, Ontario, Canada

### Posterboard #: B20 | Abstract #: 94

The Role of CD14 in the ArtinM activity of Inducing TLR2dependent Inflammatory Response and IL-10 Production Andre Fernandes, Nerry Cecilio, Maria Cristina Roque-Barreira University of Sao Paulo

### Posterboard #: B21 | Abstract #: 96

Optimized Expression of O-GlcNAcylated Proteins in E.coli Octavia Goodwin, Megan Macnaughtan Louisiana State University

### Posterboard #: B22 | Abstract #: 98

Crosstalk Between O-Glcnacylation and Phosphorylation In Signaling & Transcription

Dept. of Biological Chemistry, Johns Hopkins University Medical School

### Posterboard #: B23 | Abstract #: 100

C-type Llectin CLEC5A is Critical for the Pathogenesis of Flaviviral Infections

Shie-Liang Hsieh

Institute of Clinical Medicine, National Yang-Ming University

### Posterboard #: B24 | Abstract #: 102

O-GlcNAc Participates in the Cellular Stress-response by a Time-dependent Manner

Emese Katai¹, Jozsef Pal², Tamas Nagy¹, Attila Miseta¹, Gabor L. Kovacs¹

<sup>1</sup>Department of Laboratory Medicine, Pecs, Hungary; <sup>2</sup>Department of Neurosurgery, Pecs, Hungary

### Posterboard #: B25 | Abstract #: 104

Silencing α1,3-fucosyltransferases in human leukocytes reveals a role for FUT9 during E-selectin mediated cell adhesion

Alexander Buffone<sup>1</sup>, Nandini Mondal<sup>1</sup>, Kyle McHugh<sup>1</sup>, Joseph Lau<sup>2</sup>, Sriram Neelamegham<sup>1</sup>

<sup>1</sup>State University of New York at Buffalo; <sup>2</sup>Roswell Park Cancer Institute

### Posterboard #: B26 | Abstract #: 106

Expression of Heparan Sulfate 6-O-sulfotransferase-1 is Stimulated by Adrenaline via SrcÂ-ERK Signaling Pathway in L-M Cells

Mitsutaka Nishida¹, Keitaro Nagami¹, Yoshihiro Kanamaru², Tomio Yahe²

<sup>1</sup>The United Graduate School of Agricultural Science, Gifu University, Gifu Prefecture, Japan; <sup>2</sup>Graduate School of Applied Biological Sciences, Gifu University, Gifu Prefecture, Japan; <sup>3</sup>Faculty of Applied Biological Sciences, Gifu University, Gifu Prefecture, Japan

### Posterboard #: B27 | Abstract #: 108

Characterization of the Specificity of CTD110.6, an O-GlcNAc Reactive Antibody, Under Conditions of Cellular Starvation and Stress

Russell Reeves, Albert Lee, Gerald Hart, Natasha Zachara Department of Biological Chemistry, Johns Hopkins University School of Medicine

### Posterboard #: B28 | Abstract #: 110

HS3ST2 Overexpression Increases Invasiveness of MDA-MB-231 Breast Cancer Cells via Upregulation of Protease Expression and MAPK Signaling

Archana Vijaya Kumar¹, Ezeddin Salem Gassar¹, Dorothe Spillman², Christian Stock¹, Ludwig Kiesel³, George Yip⁴, Martin Goette¹¹Department of Gynecology and Obstetrics, University Hospital, Muenster, Germany; 2Department of Medical Biochemistry, University of Uppsala, Uppsala, Sweden; 3Department of Gynecology and Obstetrics, University Hospital, Muenster; 4Department of Anatomy, National University of Singapore, Singapore

# CS4: Vascular Biology, Elastic Fibers, and Related Diseases

### Posterboard #: B29 | Abstract #: 112

Aortic and Lung Disease in Homozygous Fbn1 GT-8 Mutant Mice

Rachael M. Andrie<sup>1</sup>, Elise C. Manalo<sup>2</sup>, Sara Tufa Gonzalez<sup>3</sup>, Noe L. Charbonneau<sup>3</sup>, Doug R. Keene<sup>3</sup>, Lynn Y. Sakai<sup>2,3</sup> <sup>1</sup>Oregon Health & Science University, Portland, OR, USA; <sup>2</sup>OHSU, Portland, OR, USA; <sup>3</sup>Shriners Hospitals for Children, Portland, OR, USA

### Posterboard #: B30 | Abstract #: 114

Pathogenesis of Thick Skin in Weill-Marchesani Syndrome

Noe Charbonneau<sup>1</sup>, Rachael Andrie<sup>1</sup>, Eric Carlson<sup>2</sup>, Lynn Saka<sup>1</sup> 
<sup>1</sup>Shriners Hospital for Children, Portland, OR, USA; <sup>2</sup>Department of Biochemistry and Molecular Biology, Oregon Health and Science University, Portland, OR, USA

### Posterboard #: B31 | Abstract #: 116

ADAMTS9 Regulates Aortic Vascular Smooth Muscle Cell Function

Yaoyao Du, Suneel S Apte Lerner Research Institute

### Posterboard #: B32 | Abstract #: 118

The Tumor Growth Inhibitory Effect of ADAMTS1 is Accompanied by the Inhibition of Tumor Angiogenesis

Satoshi Hirohata<sup>1</sup>, Takashi Ohtsuki<sup>1</sup>, Masanari Obika<sup>1</sup>, Hiroko Ogawa<sup>1</sup>, Shozo Kusachi<sup>2</sup>, Yoshifumi Ninomiya<sup>1</sup>

<sup>1</sup>Okayama University Graduate School of Medicine, Dentistry and Pharmaceutical Sciences; <sup>2</sup>Okayama University Graduate School of Health Sciences

### Posterboard #: B33 | Abstract #: 120

Antagonistic Regulation of Transforming Growth Factor-Beta by Fibulin-4A and Fibulin-4B is Required for Cardiovascular And Musculoskeletal Development in Zebrafish

Sandeep Khatri<sup>1</sup>, Andrew Maxfield<sup>2</sup>, Elaine Joseph<sup>3</sup>, Zsolt Urban<sup>1</sup> <sup>1</sup>University of Pittsburgh, PA, USA; <sup>2</sup>Washington University School of Medicine, St. Iouis, MO, USA; <sup>3</sup>Massachusetts General Hospital, Charlestown, MA

### Posterboard #: B34 | Abstract #: 122

Molecular Mechanisms of Anticoagulant Activity of Annexins A4 and A5 -Thrombin Sensitivity and Cell Surface Translocation-

Yumiko Kuranami, Shoko Takaya, Ayano Hagiuda, Kyoko Kojima-Aikawa *Ochanomizu University* 

### Posterboard #: B35 | Abstract #: 124

Zipper-like Folding of the C-terminal Quarter Fragment of Type III Collagen Model polypeptides with Ehlers-Danlos Syndrome Mutations

Kazunori Mizuno¹, Sergei Boudko¹, Jürgen Engel², Hans Peter Bächinger¹ ¹Shriners Hospitals for Children Portland Research Center; ²University of Basel

### Posterboard #: B36 | Abstract #: 126

The Role of ß1Integrin in Mediating Vascular Extracellular Matrix Integrity

Onika Noel, Kirsten Turlo, Luisa Iruela-Arispe *University of California, Los Angeles* 

### Posterboard #: B37 | Abstract #: 128

Fibronectin and Heparan Sulfate in Microfibril Assembly and Homeostasis

Laetitia Sabatier<sup>1</sup>, Amani Hassan<sup>1</sup>, Christine Fagotto-Kaufmann<sup>1</sup>, Takao Sakai<sup>2</sup>, Dieter Reinhardt<sup>1</sup>

\*\*McGill University; \*\*2Lerner Research Institute\*\*

### Posterboard #: B38 | Abstract #: 130

Identification of a High-mannose ICAM-1 Glycoform in Activated Endothelial Cells

David Scott, Rakesh Patel University of Alabama at Birmingham, Birmingham, AL, USA

### Posterboard #: B39 | Abstract #: 132

Role of Carbohydrate-Binding Domains of Human Annexin A5 in the Regulation of Blood Coagulability

Shoko Takaya, Satoko Nambu, Risako Takeda, Kyoko Kojima-Aikawa The Natural/Applied Science Division, Graduate School of Humanities and Sciences, Ochanomizu University

# **American Society for Matrix Biology**

### Posterboard #: B40 | Abstract #: 134

Functional Effect of Dietary fiber from Costaria Costata Residue on Reducing Serum Lipids

Qiukuan Wang<sup>1,2</sup>, Yunhai He<sup>2</sup>, Dandan Ren<sup>2</sup>, Fu Hui<sup>2</sup>, Xingju Yu<sup>1</sup> Marine Bioproducts Engineering Group, Dalian Institute of Chemical Physics, Chinese Academy of Sciences, 116023, People's Republic of China; <sup>2</sup>Key Laboratory of Aquatic Products Processing and Utilization of Liaoning Province, Dalian Ocean University, Dalian 116023, People's Republic of China

# CS5: Carbohydrate and Matrix Metabolism in Disease States

### Posterboard #: B41 | Abstract #: 136

Deciphering Alpha-dystroglycan Glycosylation in Cancer. More Than LARGE

Daniel Beltran Valero de Bernabe<sup>1</sup>, Tobias Willer<sup>2</sup>, Michael D. Henry<sup>4</sup>, Kevin P. Campbell<sup>5</sup>

<sup>1</sup>Howard Hughes Medical Institute, Department of Molecular Physiology and Biophysics, Department of Neurology, Department of Internal Medicine, University of Iowa, Roy J. and Lucille A. Carver College of Medicine, Iowa City, IA 52242-1101, USA; <sup>2</sup>Howard Hughes Medical Institute, Department of Molecular Physiology and Biophysics, Department of Neurology, Department of Internal Medicine, University of Iowa, Roy J. and Lucille; A. Carver College of Medicine, Iowa City, IA 52242-1101, USA; <sup>4</sup>Department of Molecular Physiology and Biophysics, Department of Pathology, University of Iowa, Roy J. and Lucille A. Carver College of Medicine, Holden Comprehensive Cancer Center, Iowa City, IA 52242-1101, USA; <sup>5</sup>Howard Hughes Medical Institute, Department of Molecular Physiology and Biophysics, Department of Neurology, Department of Internal Medicine, University of Iowa, Roy J. and Lucille A. Carver College of Medicine, Iowa City, IA 52242-1101, USA

### Posterboard #: B42 | Abstract #: 138

Heparin Blocks Autophagy in Hyperglycemic Dividing Mesangial Cells and Initiates Synthesis of a Monocyte-Adhesive Hyaluronan Matrix After Completing Cell Division

Aimin Wang, Vincent Hascall Biomedical Engineering, Lerner Research Institute, Cleveland Clinic, OH

### Posterboard #: B43 | Abstract #: 140

Characterization of the Mucin-type O-glycans in IgA1 from Patients with IgA Nephropathy and Healthy Individuals

Sylvain Lehoux<sup>1</sup>, Rongjuan Mi<sup>1</sup>, Rajindra Aryal<sup>1</sup>, Yingchun Wang<sup>1</sup>, Katrine T.B.G. Schjoldager<sup>2</sup>, Henrick Clausen<sup>2</sup>, Irma van Die<sup>3</sup>, Arlene B. Chapman<sup>1</sup>, Richard D Cummings<sup>1</sup>, Tongzhong Ju<sup>1</sup> 'Emory University School of Medicine; 'Copenhagen Center for Glycomics; 'VU University Medical Center

### Posterboard #: B44 | Abstract #: 142

Antigen specific IgG Glycosylation is Strongly Influenced by Infection Status While Bulk IgGs Remain Constant

Alison Mahan, Todd Suscovich, Galit Alter Ragon Institute of MGH, MIT and Harvard, Charlestown, MA, USA

### Posterboard #: B45 | Abstract #: 144

New Approach to Detect Changes in Sialylation of the Matrix Glycoprotein Vitronectin, which Regulates Matrix Restructuring During Liver Regeneration

Haruko Ogawa, Kotone Sano, Naomi Sobukawa, Kimie Asanuma-Date Ochanomizu University, Tokyo 112-8610, Japan

### Posterboard #: B46 | Abstract #: 146

Identification of a Novel Protein-Protein Interaction Involved in A-Dystroglycan Glycosylation

Natasha Pereira, Helen Pu, Zhiwei Song Bioprocessing Technology Institute, A\*STAR, Centros, Singapore

### Posterboard #: B47 | Abstract #: 148

Agonists of Heparan Sulfate Synthesis for the Treatment of Multiple Hereditary Exostoses

Emylie Seamen, Chelsea L. Nora, Risha Sinha, Jeffrey D. Esko *University of California, San Diego* 

### Posterboard #: B48 | Abstract #: 150

Increase of O-glycosylated Oncofetal Fibronectin in High Glucose-Induced Epithelial-Mesenchymal Transition of Cultured Human Epithelial Cells

Frederico Alisson da Silva, Leonardo Freire de Lima, Luciana Penha, Miguel Lucena, Joana Laureano Donadio, Wagner Barbosa Dias, Adriane Todeschini

Universidade Federal do Rio de Janeiro

### Posterboard #: B49 | Abstract #: 152

Heparan Sulfate Subdomains that are Degraded By Sulf Accumulate in Cerebral Amyloid SS Plaques of Alzheimer's Disease: Evidence From Mouse Models and Patients

Tomomi Hosono-Fukao¹, Shiori Ohtake-Niimi², Hitomi Hoshino1, Tony Wyss-Coray³, Kenji Uchimura⁴

<sup>1</sup>National Center for Geriatrics and Gerontology, Japan; <sup>2</sup>Nagoya University Graduate School of Medicine, Japan; <sup>3</sup>Stanford University School of Medicine; <sup>4</sup>National Center for Geriatrics and Gerontology, Nagoya University Graduate School of Medicine, Japan

### Posterboard #: B50 | Abstract #: 154

Secondary Changes in Lysosomal Storage Diseases: Cytoskeleton, pH and Glycosidase Forms

Gherman Wiederschain Boston College, Boston, MA 02467, USA

### CS6: Basement Membranes

### Posterboard #: B51 | Abstract #: 28

Collagen XVIII Regulates Hair Follicle Cycling and Growth of Skin Tumors

Vanessa López-Alpuche¹, Hanne-Kaisa Honkanen¹, Lotta Seppinen¹, Aino Kinnunen¹, Harri Elamaa¹, Markus Mäkinen², Lauri Eklund¹, Ritva Heljasvaara¹, Taina Pihlajaniemi¹

<sup>1</sup>Department of Medical Biochemistry and Molecular Biology, Institute of Biomedicine, University of Oulu; <sup>2</sup>Department Of Pathology, University of Oulu

### Posterboard #: B52 | Abstract #: 157

Allelic Differences Contribute to Variation in Ocular Dysgenesis, Myopathy and Neuronal Lamination Defects Caused By Col4a1 and Col4a2 Mutations

Debbie Kuo¹, Cassandre Labelle-Dumais¹, Mao Mao¹, Marion Jeanne¹, Berkeley Kauffman¹, Jennifer Allen¹, Jack Favor², Douglas Gould¹¹Department of Ophthalmology, Department of Anatomy, Institute for Human Genetics, UCSF School of Medicine; ²Institute of Human Genetics, Helmholtz Zentrum München

### Posterboard #: B53 | Abstract #: 159

Xylosyltransferase and Glucuronyltransferase Activities of LARGE are Required For Dystroglycan Function

Takako Yoshida-Moriguchi, Kei-ichiro Inamori, Yuji Hara, Mary Anderson, Liping Yu, Kevin Campbell *The University of Iowa* 

### Posterboard #: B54 | Abstract #: 161

RhoGTPase-mediated LIM Kinase Regulates Collagen Deposition and Cleft Formation During Mouse Submandibular Gland Branching Morphogenesis Shayoni Ray, Joseph Fanti, Deirdre Nelson, Melinda Larsen University at Albany, SUNY

### CS7: Genetics and Gene Expression

### Posterboard #: B55 | Abstract #: 163

Repository of Recombinant Expression Constructs for Mammalian Glycosylation Enzymes: Baculovirus Vectors for Glycosyltransferase and Glycoside Hydrolase Production in Insect Cells

Gagandeep Gahlay<sup>1</sup>, Kelley Moremen<sup>2</sup>, Jason Steel<sup>3</sup>, Joshua LaBaer<sup>3</sup>, Donald Jarvis<sup>1</sup>

<sup>1</sup>Christoph Geisler, Department of Molecular Biology, University of

<sup>1</sup>Christoph Geisler, Department of Molecular Biology, University of Wyoming, Laramie, WY, USA; <sup>2</sup>Complex Carbohydrate Research Center, University of Georgia, Athens, GA, USA; <sup>3</sup>Biodesign Institute, Arizona State University, Tempe, AZ, USA

### Posterboard #: B56 | Abstract #: 165

Screening of Glyco-Genes Involved in Myogenic Differentiation Of Murine Satellite Cells

Vincent Grassot, Fabrice Dupuy, Anne Da Silva, Abderrahman Maftah, Jean-Michel Petit UMR1061 Génétique Animale

### Posterboard #: B57 | Abstract #: 167

Generation of an Inducible Cartilage Specific Deleter Using Human Aggrecan Enhancer/Promoter That is Trackable in Vivo Using Luciferase

Leandro Lo Cascio<sup>1</sup>, Ngee Han Lim<sup>2</sup>, Andrea Layyous<sup>1</sup>, Ke Liu<sup>1</sup>, Hiroyuki Nakamura<sup>1</sup>, Jeremy Saklatvala<sup>1</sup>, George Bou-Gharios<sup>1</sup> 
<sup>1</sup>Imperial College of London; <sup>2</sup>Kennedy Institute of Rheumatology, University of Oxford

### Posterboard #: B58 | Abstract #: 169

Mutation of the UDP-Galactose Transporter, SLC35A2, Causes a Novel Type of Congenital Disorder of Glycosylation Bobby G. Ng<sup>1</sup>, Kimiyo Raymond<sup>2</sup>, Marc C. Patterson<sup>2</sup>, Hudson H. Freeze<sup>1</sup> 'Sanford Burnham Medical Research Institute; 'Mayo Clinic

### Posterboard #: B59 | Abstract #: 171

Whole Exome Sequencing Identifies STT3A as a Novel CDG

Bobby G. Ng<sup>1</sup>, Shiteshu Shrimal<sup>2</sup>, Reid Gilmore<sup>2</sup>, Hudson H. Freeze<sup>1</sup> <sup>1</sup>Sanford Burnham Medical Research Institute; <sup>2</sup>University of Massachusetts Medical School

### Posterboard #: B60 | Abstract #: 173

Epigenetic Activation Of Mouse Brain Ganglioside Synthase Genes

Yi-Tzang Tsai, Robert Yu

Institute of Molecular Medicine and Genetics and Institute of Neuroscience, Georgia Health Sciences University, GA, USA

# CS8: Mechanobiology and Biomedical Engineering

### Posterboard #: B61 | Abstract #: 174

Promoting Human Mesenchymal Stem Cell Growth on Silk-Based Biomaterial with Bound Recombinant Collagen Proteins

Bo An

Biomedical Engineering, Tufts University

### Posterboard #: B62 | Abstract #: 176

Biomechanical Imaging: Mapping the Mechanical Properties of the Cell

Elizabeth Canovic¹, Tom Seidl¹, Assad Oberai², Paul Barbone¹, Dimitrije Stamenovic¹, Michael Smith¹
¹Boston University; ²Rensselaer Polytechnic Institute

# **American Society for Matrix Biology**

### Posterboard #: B63 | Abstract #: 178

Visualizing Molecular Forces Across Vinculin in Living Cells

Brenton Hoffman<sup>1</sup>, Carsten Grashoff<sup>2</sup>, Martin Schwartz<sup>1</sup> Duke University; <sup>2</sup>Max Plank Institute of Biochemistry

### Posterboard #: B64 | Abstract #: 180

The Importance of Sodium Bicarbonate/CO2 Culture for Chondrocyte Proliferation in Monolayer

Aamer Khan, Aasma Khan, Robert Lee, Jill Urban University of Oxford

### Posterboard #: B65 | Abstract #: 182

3D Mapping of Complex Flow Fields in Biomaterials Julia Mack, Khalid Youssef, Onika Noel, Michael Lake, Ashley Wu, Luisa Iruela-Arispe, Louis Bouchard University of California – Los Angeles

### Posterboard #: B66 | Abstract #: 184

Laminin Active Peptide-Polysaccharide Matrices for Tissue Engineering

Motoyoshi Nomizu, Yuji Yamada, Fumihiko Katagiri, Kentaro Hozumi, Yamato Kikkawa

Department of Clinical Biochemistry, Faculty of Pharmacy, Tokyo University of Pharmacy and Life Sciences, Tokyo, Japan

### Posterboard #: B67 | Abstract #: 186

Actomyosin Cytoskeletal Organization Distinguishes Lobopodia from Lamellipodia

Ryan Petrie, Kenneth Yamada Laboratory of Cell and Developmental Biology, NIDCR, National Institutes of Health

### Posterboard #: B68 | Abstract #: 188

Long Term Traction Force Measurements for Composite Extracellular Matrix Patterns

Samuel Polio, Dimitrije Stamenovic, Michael Smith Boston University

### Posterboard #: B69 | Abstract #: 190

Deciphering Sulfation Code of Chondroitin Sulfate that Regulate Neuronal Directionality and Pathfinding

Vimal Swarup<sup>1</sup>, Tony Hsiao<sup>1</sup>, Jianxing Zhang<sup>2</sup>, Glenn Prestwich<sup>2</sup>, Vladimir Hlady<sup>1</sup>, Balagurunathan Kuberan<sup>1,2</sup>
<sup>1</sup>Department of Bioengineering, University of Utah;

<sup>2</sup>Department of Medicinal Chemistry, University of Utah

### Posterboard #: B70 | Abstract #: 192

Innovative Approaches to Study The Effect of Cell Geometry on Cell Behaviour Reveal a Role for Plasma Membrane Lipid Dynamics

Thomas von Erlach, Silvia Goldoni, Martin Hedegaard, Molly Stevens Department of Materials, Department of Bioengineering and Institute of Biomedical Engineering, Imperial College London, London SW7 2AZ, UK

### Posterboard #: B71 | Abstract #: 194

Extracellular Matrix Hydrogels Prepared from Porcine Dermis and Urinary Bladder: Structure, Mechanics, and In Vivo Remodeling

Matthew Wolf, Kerry Daly, Ellen Brennan-Pierce, Scott Johnson, Christopher Carruthers, Antonio D'Amore, Shailesh Nagarkar, Sachin Velankar, Stephen Badylak University of Pittsburgh

### Posterboard #: B72 | Abstract #: 196

Magnetically Attachable Stencils: Non-Destructive Analysis of Migration Reveals a Context-Dependent Contribution of the Underlying Matrix

William Ashby, John Wikswo, Andries Zijlstra Vanderbilt University, Nashville, TN, USA

# CS9: Stem/Progenitor Cells and Their Environment

### Posterboard #: B73 | Abstract #: 29

Fibronectin, laminin and Type IV Collagen Are Key Components Of The Sinusoids-Associated Megakaryocyte Niche Within Bone Marrow

Alessandro Malara¹, Manuela Currao¹, Cristian Gruppi¹, Alessandra Balduini¹.²

<sup>1</sup>Department of Molecular Medicine, University of Pavia; <sup>2</sup>Department of Biomedical Engineering, Tufts University

### Posterboard #: B74 | Abstract #: 199

Matrix-based Regulation of Adipose-Derived Stem Cell Improves Myotube Formation and Reduces Lineage Plasticity

Yu Suk Choi<sup>1</sup>, Ludovic Vincent<sup>1</sup>, Andrew Lee<sup>1</sup>, Marek Dobke<sup>2</sup>, Adam Engler<sup>1</sup>

<sup>1</sup>Department of Bioengineering, University of California, San Diego, CA, USA; <sup>2</sup>Department of Plastic Surgery, University of California, San Diego, CA, USA

### Posterboard #: B75 | Abstract #: 201

Combinatorial Effects of RGD Signaling and Tunable Matrix Stiffness on the Differentiation of Human Primary Cells in a 3D Environment

Aurelien FORGET, Jon Christensen, Esther Kohler, V. Prasad Shastri Institute for Macromolecular Chemistry, University Of Freiburg, Germany/BIOSS, Centre for Cell Signaling Studies, University of Freiburg, Germany

### Posterboard #: B76 | Abstract #: 203

Comparison of Human Pluripotent Stem Cells Cultured on Matrigel™ and Recombinant Human Vitronectin Using TeSR™-E8™ Low Protein Medium

Erik B. Hadley<sup>1</sup>, Jessica C. Norberg<sup>1</sup>, Mandy M. Chan<sup>1</sup>, Matthew K. Wong<sup>1</sup>, Alvin Ng<sup>1</sup>, Heather Drew<sup>1</sup>, Cindy Miller<sup>1</sup>, Allen C. Eaves<sup>1,2</sup>, Terry E. Thomas<sup>1</sup>, Sharon A. Louis<sup>1</sup> 'STEMCELL Technologies Inc., Vancouver, BC, Canada; <sup>2</sup>Terry Fox Laboratory, BC Cancer Agency, Vancouver, BC, Canada

### Posterboard #: B77 | Abstract #: 205

Therapeutic Angiogenesis of 3D Stem Cell Cluster Formed on FGF-immobilized Substrate

SangHeon Kim

Korea Institue of Science and Technology, Seoul, South Korea

### Posterboard #: B78 | Abstract #: 207

Changes in Glycan-related Gene Transcripts Following Human Embryonic Stem Cell Differentiation into Cell Types Derived from Ectoderm, Mesoderm or Endoderm Lineages

Alison Nairn¹, Mitche dela Rosa¹, Laura Menendez², Michael Kulik², Stephen Dalton², Michael Pierce³, Kelley Moremen³
¹Complex Carbohydrate Research Center, University of Georgia;
²University of Geogia; 3Complex Carbohydrate Research Center, University of Georgia

### Posterboard #: B79 | Abstract #: 209

Fibrillin-1 Assemblies Regulate Mesenchymal Stem Cell Performance

Silvia Smaldone, Jason Cook, Maria del Solar, Francesco Ramirez Mount Sinai School of Medicine, New York, NY, USA

### Posterboard #: B80 | Abstract #: 211

Identification of the Fucosylated Glycoproteins Potentially Involved in Pluripotency Regulation Using Lectin Pulldown-Coupled Proteomic Analysis

Yu-Chieh Wang<sup>1</sup>, Karen Sabatini<sup>1</sup>, Kelley Fracchia<sup>1</sup>, Ileana Slavin<sup>1</sup>, Xiaoyan Liao<sup>1</sup>, HaTran<sup>1</sup>, Trevor Leonardo<sup>1</sup>, Suzanne Peterson<sup>1</sup>, Louise Laurent<sup>2</sup>, Jeanne Loring<sup>1</sup>

<sup>1</sup>The Scripps Research Institute, Center for Regenerative Medicine, Department of Chemical Physiology, La Jolla, California, USA; <sup>2</sup>University of California-San Diego, Department of Reproductive Medicine, San Diego, California, USA

# CS10: Biosynthesis, Protein Folding, Secretion, and Matrix Assembly

### Posterboard #: B81 | Abstract #: 213

Heterotrimerization Domain of Collagen IX Determines Chain Stagger in Triple Helix

Sergei P. Boudko, Hans Peter Bächinger Shriners Hospital for Children, Oregon Health and Science University, OR, USA

### Posterboard #: B82 | Abstract #: 215

Distinct Functions for Bromide and Chloride During Basement Membrane Assembly

Christopher Cummings, Gautam Bhave, Roberto Vanacore, Mohamed Rafi, Billy Hudson Vanderbilt University

### Posterboard #: B83 | Abstract #: 217

O-glycosylation in Spodoptera Frugiperda (Sf9) and Trichoplusia ni (Hi-5) Insect Cell Lines is Complex and Include Abundant Hexuronic Acid (Sf9 and Hi-5) and O-linked Phosphocholine (Sf9)

Stefan Gaunitz
Karolinska Institutet, Laboratory Medicine

### Posterboard #: B84 | Abstract #: 219

Lysyl Oxidase and Transglutaminase Dependent Collagen Fibril Formation In Chicken Embryonic Cornea

Uwe Hansen, Lei Wang, Peter Bruckner Department of Physiological Chemistry and Pathobiochemistry, University Hospital Muenster, Germany

### Posterboard #: B85 | Abstract #: 221

Analysis of Endopeptidase Reactions Involved in ERAD Akira Hosomi, Tadashi Suzuki Glycometabolome Team, System Glycobiology Research Group, RIKEN Advanced Science, Saitama, Japan

### Posterboard #: B86 | Abstract #: 223

Novel Insights into Diabetic Bone Complications Roozbeh Khosravi, Katharine Sodek, Philip Trackman Department of Periodontology & Oral Biology, Goldman School of Dental Medicine, Boston University

### Posterboard #: B87 | Abstract #: 225

Identifying Bottlenecks in Efforts to Glycoengineer Insect Cells for Humanized N-glycan Processing Hideaki Mabashi-Asazuma, Christoph Geisler, Donald L. Jarvis Department of Molecular Biology, University of Wyoming, Laramie, WY

# **American Society for Matrix Biology**

### Posterboard #: B88 | Abstract #: 227

The Neisseria Meningitidis Serogroup X xcbA Gene Product Catalyses Synthesis of the Bacterial Capsular Polysaccharide

Karen Muindi, Willie Vann United States Food and Drug Administration

### Posterboard #: B89 | Abstract #: 229

Use of Experimentally Controlled Quaternary Structure Mutants to Probe Regulatory Modes of UDP-glucose Dehydrogenase

Annastasia Harris<sup>1</sup>, Ashley Thelen<sup>1</sup>, Erin Farmer<sup>1</sup>, Katherine Easley<sup>1</sup>, Kristy van Lammeren<sup>2</sup>, Vincent Christoffels<sup>3</sup>, Jeroen Bakkers<sup>2</sup>, Joseph Barycki<sup>1</sup>, Melanie Simpson<sup>1</sup>

<sup>1</sup>University of Nebraska; <sup>2</sup>Hubrecht Institute; <sup>3</sup>University of Amsterdam

### Posterboard #: B90 | Abstract #: 231

Fibrillin-2 Microfibril Assembly Depends on Fibronectin Fibrillogenesis and is Suppressed By ADAMTSL2

Lauren Wang<sup>1</sup>, Douglas Annis<sup>2</sup>, Deane Mosher<sup>2</sup>, Dieter Reinhardt<sup>3</sup>, Robert Mechan<sup>4</sup>, Suneel Apte<sup>1</sup>

<sup>1</sup>Cleveland Clinic, Lerner Research Institute; <sup>2</sup>University of Wisconsin; <sup>3</sup>McGill University; <sup>4</sup>Washington University School of Medicine

### Posterboard #: B91 | Abstract #: 233

A Minimalist Fibril: a Collagen-Like Fibril Assembly of a Designed Triple Helix With Periodic Sequences for the Charged And The Hydrophobic Residues but No Hyp

Parminderjeet Kaur, Rebecca Strawn, Hiroshi Matsui, Yujia Xu Hunter College -CUNY

### **CS11: Cancer Microenvironment**

### Posterboard #: B92 | Abstract #: 235

Tissue Homeostasis and Leukocyte Immune Responses in Animals are Regulated by Density Dependent Lectin-Glycan Interactions

Fred Brewer

Department of Molecular Pharmacology, Albert Einstein College of Medicine, Bronx, NY 10461

### Posterboard #: B93 | Abstract #: 237

Altered O-Glycan Expression in Tumor Glycoproteins: Genetics and Consequences

Richard D Cummings, Yingchun Wang, Tongzhong Ju Emory University School of Medicine, Atlanta, GA

### Posterboard #: B94 | Abstract #: 239

Expression of  $\beta$ 1,3-N -acetylglucosaminyltransferase Genes in Human Cancer Cell Line SW620 and NCI-H23 Treated with Bosutinib, a Src Kinase Inhibitor

KuoYuan Hwa1,2, Hsuan-Chen Liu2

<sup>1</sup>Center for Biomedical Industry, Department of Molecular Science and Engineering; <sup>2</sup>Institute of Organic Polymeric Materials, National Taipei University of Technology

### Posterboard #: B95 | Abstract #: 241

Different Expression Profile of Glycosphingolipids in Human Breast Cancer Stem Cells vs. Non-cancer Stem Cells

Yuh-Jin Liang<sup>1</sup>, Steven Levery<sup>2</sup>, Kazuko Handa<sup>3</sup>, Sen-itiroh Hakomori<sup>1</sup> Departments of Pathobiology and Global Health, University of Washington, WA, USA; <sup>2</sup>Department of Cellular and Molecular Medicine, University of Copenhagen, Copenhagen, Denmark; <sup>3</sup>Pacific Northwest Research Institute, Division of Biomembrane Research, WA, USA

### Posterboard #: B96 | Abstract #: 243

Heparan Sulfate Proteoglycans: Regulators of Oncogenic Signaling in Brain Cancer

Anna Wade, Aaron Robinson, Jane Engler, C. David James, Joanna Phillips

University of California San Francisco

### Posterboard #: B97 | Abstract #: 245

Glycosylation of Laminin Receptor Integrin (A3β1) Regulate Their Association with Tetraspanin CD151 and Thus Motility/Invasion on Basement Membrane Component (Matrigel)

Amit Ranjan, Rajiv Kalraiya Kalriya Lab, ACTREC, Tata Memorial Centre, Mumbai, India

### Posterboard #: B98 | Abstract #: 247

Impact of Hyaluronan Turnover on Vesicle Trafficking and Exosome Biogenesis

Caitlin McAtee¹, Annastasia Harris¹, Naava Naslavsky², Steven Caplan², Melanie Simpson¹ ¹University of Nebraska; ²University of Nebraska Medical Center

### Posterboard #: B99 | Abstract #: 249

Integrin  $\alpha$  4 Mediates Neuroblastoma Dissemination Shanique Young, Katelyn McCabe, Alena Bartekova, Dwayne Stupack Moores UCSD Cancer Center

# CS12: Glycomics/Chemical Biology I: Function

### Posterboard #: B102 | Abstract #: 255

The Lectin Domain of the ppGalNAc-T Glycosyltransferases Acts as a Switch, Further Controlling Glycopeptide Substrate Glycosylation in an N- or C- Direction

Leslie Revoredo, Thomas Gerken Case Western Reserve University

University of Utah

### Posterboard #: B103 | Abstract #: 257

Chemical Biology Approaches Reveal Insights into Mechanism of Heparan Sulfate Biosynthetic Enzyme Action Sailaja Arungundram, Vy Tran, Karthik Raman, Thao Nguyen, Balagurunathan Kuberan

### Posterboard #: B104 | Abstract #: 259

Quantifying Individual Glycoforms in Complex Glycomics Mixtures

Shujuan Tao<sup>1</sup>, Barry Boyes<sup>2</sup>, Ron Orlando<sup>1</sup>
<sup>1</sup>Complex Carbohydrate Research Center, University of Georgia;
<sup>2</sup>Advanced Materials Technology, Inc., and CCRC, University of Georgia

### Posterboard #: B105 | Abstract #: 261

Improvements on the DMB-HPLC Method for Sensitive and Specific Detection and Quantitation of Bound and Free Nonulosonic Acids

Sandra L. Diaz¹, Alyssa Crittenden¹, Kalyan Banda¹, Christopher, J. Gregg¹, Darius Ghaderi², Hai Yu³, Zhongwu Guo⁴, Xi Chen³, Ajit Varki⁵¹Glycobiology Research and Training Center, University of California, San Diego; ²Sialix, Inc.; ³Department of Chemistry, University of California, Davis; ⁴Department of Chemistry, Wayne State University Detroit, Michigan; ⁵University of California, San Diego

### Posterboard #: B106 | Abstract #: 263

Evolution of Haptoglobin Glycoforms in Liver Disease Progression

Radoslav Goldman, Petr Pompach, Miloslav Sanda, Zuzana Brnakova, Jing Wu *Georgetown University, Washington, DC, USA* 

### Posterboard #: B107 | Abstract #: 265

Development of Structurally-defined Heparan Sulfate/heparin Oligosaccharide Libraries Using 2D Chromatography and Mass Spectrometry Based Structural Determination

Yu Huang, Yang Mao, Chun Shao, Joseph Zaia Boston University School of Medicine, Boston, MA, USA

### Posterboard #: B108 | Abstract #: 267

Mass Spectrometry-Based Strategies For High Sensitivity Mapping of Glyco-Epitopes Involved in Mediating Cell-Cell Interactions

Kay-Hooi Khoo¹, Chu-Wei Kuo¹, Chu-Wen Cheng², Shin-Yi Yu¹, Ming-Yi Ho¹, Chi-Chi Chou¹

<sup>1</sup>Institute of Biological Chemistry, Academia Sinica, Taiwan; <sup>2</sup>Institute of Biochemical Sciences, National Taiwan University

### Posterboard #: B109 | Abstract #: 269

An Easy way to Desulfonate 2 O-Sulfonate Heparin Maria Longas<sup>1</sup>, Tewodrose Aseffa<sup>2</sup>, Veronica Castellanos<sup>2</sup> <sup>1</sup>Purdue University Calumet, Department of Chemistry; <sup>2</sup>Pudue University Calumet, Department of Biology

### Posterboard #: B110 | Abstract #: 271

Cross-talk Between SCFA-Hexosamine Analog-mediated Metabolic Flux and Intracellular Esterase Activity

Elaine Tan, Mohit Mathew, Christopher Saeui, Shivam Shah Shah, Lily Liu, Patawut Bovonratwet, Rahul Bhattacharya, Kevin Yarema Department of Biomedical Engineering and the Translational Tissue Engineering Center, The Johns Hopkins University

### Posterboard #: B111 | Abstract #: 273

The Urine Glycome as a Source of Biomarkers: GlycanMap® Analysis of Free Oligosaccharides and O-Linked Glycans" Yoshiaki Miura, Shinya Kataoka, Thomas Stevenson, Hidehisa Asada Ezose Sciences Inc.

### Posterboard #: B112 | Abstract #: 275

'Designer' Oligosaccharide Microarrays to Decipher Ligands in Mammalian and Prokaryotic Glucan-Recognition Systems

Angelina S Palma<sup>1,2</sup>, Yan Liu<sup>1</sup>, Yibing Zhang<sup>1</sup>, Hongtao Zhang<sup>1</sup>, Ana S Luís<sup>3</sup>, Ana Luisa Carvalho<sup>2</sup>, Harry J Gilbert<sup>4</sup>, Alisdair Boraston<sup>5</sup>, Carlos MGA Fontes<sup>3</sup>, Wengang Chai<sup>1</sup>, Ten Feizi<sup>1</sup>

<sup>1</sup>Imperial College London, Hammersmith Campus, UK; <sup>2</sup>REQUIMTE/CQFB, Universidade Nova de Lisboa, Caparica, Portugal; <sup>3</sup>CIISA, Universidade Técnica de Lisboa, Alto da Ajuda, Portugal; <sup>4</sup>University of Newcastle, Newcastle, UK; <sup>5</sup>University of Victoria, British Columbia, Canada

### Posterboard #: B113 | Abstract #: 277

High-Throughput N-Linked Glycan Analysis to Supports Cell line and Process Development

Shashi Prajapati, Kanvasri Jonnalagadda, Lam Raga Markely, Marty Sinacore, Thomas Ryll, Scott Estes *Biogenidec* 

### Posterboard #: B114 | Abstract #: 279

Disrupting the Sugar-coat: Inhibition of Mucin-type O-glycosylation Through Metabolic Glycan Engineering

S-Gopalan SAMPATHKUMAR, Kavita Agarwal, Rachna Kaul, Monika Garg, S Asif, Syed Meheboob Ahmed, Saroj Kumar Jha National Institute of Immunology (NII), Laboratory of Chemical Glycobiology (CGB), New Delhi, India

# **American Society for Matrix Biology**

### Posterboard #: B115 | Abstract #: 281

Analytical Services and Trainings at the Complex Carbohydrates Research Center

Roberto Sonon, Mayumi Ishihara, Zhirui Wang, Christian Heiss, Radnaa Naran, Ian Black, Tina Thomas, Lucas Veillon, Stephanie Archer-Hartman, Parastoo Azadi

Complex Carbohydrates Research Center, The University of Georgia

### Posterboard #: B116 | Abstract #: 283

"Identification of an Endogenous E. coli Glycosidase with Activity Toward O-β-GlcNAc Modified Proteins

Maggie Thomasson, Octavia Goodwin, Michelle Sweeney, Megan Macnaughtan Louisiana State University

### Posterboard #: B117 | Abstract #: 285

Ultrahigh-throughput screening campaign to identify compounds enhancing glycosylation of alpha-dystroglycan Zhifang Li<sup>1</sup>, Kyle Madden<sup>1</sup>, Becky Hood<sup>2</sup>, Chen-Ting Ma<sup>2</sup>,

Haowen Zhou², Anne Bang², Eduard Sergienko², Michael Hedrick², Monika Milewski², Steve Vasile², Kevin Nguyen², Eigo Suyama², Thomas Chung², Qilong Lu¹, Xiaohua Wu¹

<sup>1</sup>Carolinas Medical Center; <sup>2</sup>Sanford-Burnham Medical Research Institute

### Posterboard #: B118 | Abstract #: 287

GlycReSoft: A Software tool for Processing Glycomics and Glycopeptidomics LC/MS Profiling Data

Yan Tan¹, Evan Maxwell¹, Yuxiang Tan¹, Han Hu¹, Gary Benson¹, Konstantin Aizikov¹, Shannon Conley¹, Gregory Staples¹, Gordon Slysz², Richard Smith², Joseph Zaia¹

<sup>1</sup>Boston University; <sup>2</sup>Pacific Northwest National Laboratory

### CS13: Development

### Posterboard #: B119 | Abstract #: 289

Formation of an Enzyme Complex for Efficent Production of Keratan Sulfate Glycosaminoglycan

Tomoya O. Akama¹, Michiko N. Fukuda², Tomoyuki Nakamura¹ ¹Kansai Medical University; ²Sanford-Burnham Medical Research Institute

### Posterboard #: B120 | Abstract #: 291

Functional Significance of Vascular Endothelium-derived ADAMTS9 in Angiogenesis and Craniofacial Development

Johanne Dubail, Noriko Hattori, Courtney Nelson, Suneel Apte Cleveland Clinic Lerner Research Institute

### Posterboard #: B121 | Abstract #: 293

Evidence for an Effect of the Morphogen Retinoic Acid Through Stimulated MMP9 Expression on the Turnover of Collagen Type IX by Cultured Chondrocytes

Maximillian Rogers, Lammy Kim, David Eyre, Russell Fernandes University of Washington, WA, USA

### Posterboard #: B122 | Abstract #: 295

Developing Skeletal Muscle Activity Affects Abnormal Morphology of Lathyritic Long Bone

Keitaro Isokawa¹, Maki Yuguchi¹, Yosuke Yamazaki¹, Shinji Usami², Rie Suzuki², Hirofumi Kanazawa²

<sup>1</sup>Division of Functional Morphology, Dental Research Center, Nihon University School of Dentistry, Tokyo, Japan; <sup>2</sup>Department of Anatomy, Nihon University School of Dentistry, Tokyo, Japan

### Posterboard #: B123 | Abstract #: 297

Imbalance of Vcan Protein Expression Alters Collagen Deposition: Consequence for Heart Development

Claude Jourdan Le Saux<sup>1</sup>, Monica A. Davis<sup>2</sup>, Edward L. Krug<sup>2</sup>, Corey H. Mjaatvedt<sup>2</sup>

<sup>1</sup>Dept. of Medicine/Division of Cardiology, UTHSCSA, TX, USA 78229; <sup>2</sup>Dept. of Regenerative Medicine, Medical University of S. Carolina, Charleston, SC, USA 29464-8150

### Posterboard #: B124 | Abstract #: 299

Breaking Barriers: Role of Adamts9 in Early Embryonic Mouse Development

Sumeda A. Nandadasa, Courtney M. Nelson, Robert P. T. Somerville, Suneel S. Apte

Department of Biomedical Engineering, Lerner Research Institute, Cleveland Clinic Foundation, Cleveland, OH, USA

### Posterboard #: B125 | Abstract #: 301

O-glycosylation Modulates Integrin and FGF Signaling by Influencing the Secretion of Basement Membrane Components

E Tian, Matthew Hoffman, Kelly Ten Hagen NIDCR/NIH, Bethesda, MD, USA

### Posterboard #: B126 | Abstract #: 303

Development of Dermal Matrix in Chick Limb Bud

Yosuke Yamazaki<sup>1</sup>, Maki Yuguchi<sup>1</sup>, Taku Toriumi<sup>1</sup>,

Hirofumi Kanazawa<sup>2</sup>, Keitaro Isokawa<sup>1</sup>

<sup>1</sup>Department of Anatomy Division of Functional Morphology, Dental Research Center, Nihon University School of Dentistry; <sup>2</sup>Department of Anatomy, Nihon University School of Dentistry

# CS14: Fibrosis, Proteolysis, and Tissue Repair

### Posterboard #: B127 | Abstract #: 304

Cardiac Ankyrin Repeat Protein (Carp/Ankrd1) Regulates Mmp13 Expression

Karinna Almodovar<sup>1</sup>, Minjae Kwon<sup>1</sup>, Susan Samaras Ph.D.<sup>1</sup>, Jeffrey M. Davidson Ph.D.<sup>2</sup>

<sup>1</sup>Department of Pathology, Microbiology and Immunology, Vanderbilt University, Nashville, TN; <sup>2</sup>Department of Pathology, Microbiology and Immunology, Vanderbilt University, Nashville, TN and VA Tennessee Valley Healthcare System, Nashville, TN

#### Posterboard #: B128 | Abstract #: 306

IL-10 Promotes a Regenerative Phenotype by Regulation of Hyaluronan Synthesis via a STAT3 Dependent Mechanism

Swathi Balaji, Alice Leung, Louis Le, Yashu Dhamija, Stephanie Lang, Charles Klanke, Timothy Crombleholme, Sundeep Keswani Cincinnati Children's Hospital Medical Center, Cincinnati, OH, USA

#### Posterboard #: B129 | Abstract #: 308

Biosynthetic Hybrid Fibrin Matrices for Enhanced Wound Repair

Ashley Brown<sup>1</sup>, Saranya Sathananthan<sup>1</sup>, Riley Hannan<sup>1</sup>, Sarah Stabenfeldt<sup>2</sup>, Andrew Lyon<sup>1</sup>, Thomas Barker<sup>1</sup>
<sup>1</sup>Georgia Institute of Technology; <sup>2</sup>Arizona State University

#### Posterboard #: B130 | Abstract #: 310

Collagen Biosynthesis Balancing Act Between Ski and Scleraxis

Ryan H. Cunnington, R.A. Bagchi, J.J.L. Davies, K.L. Bathe, J. A. Marques, S.G. Rattan, J.T. Wigle, M.P. Czubryt, I.M.C. Dixon *University of Manitoba* 

#### Posterboard #: B131 | Abstract #: 312

Granzyme B Contributes to Impaired Wound Healing in Apolipoprotein E Deficient Mice

Paul Hiebert, Dan Wu, David Granville University of British Columbia

#### Posterboard #: B132 | Abstract #: 314

Recombinant Human Collagens and Associated Reagents Wei-Man Wang, Sara Larson, Hyun Park, Gary Johnson, Weiping Jiang R&D Systems, Inc.

#### Posterboard #: B133 | Abstract #: 316

Chondroitin Sulfate-Mediated Stabilization of Hyaluronan-Rich Matrices

Megan Lord<sup>1</sup>, Anthony Day<sup>2</sup>, Peter Youssef<sup>3</sup>, Lisheng Zhuo<sup>4</sup>, Hideto Watanabe<sup>4</sup>, Bruce Caterson<sup>5</sup>, John Whitelock<sup>1</sup>

<sup>1</sup>The University of New South Wales, Kensington, NSW, Australia;

<sup>2</sup>University of Manchester, Manchester, United Kingdom; 
<sup>3</sup>Royal Prince Alfred Hospital, Camperdown, NSW, Australia; 
<sup>4</sup>Aichi Medical University, Nagakute, Aichi, Japan; 
<sup>5</sup>Cardiff University, Cardiff, Wales, United Kingdom

#### Posterboard #: B134 | Abstract #: 318

Mast Cells Produce Novel Shorter Forms of Perlecan that Contain Functional Endorepellin: A Role in Angiogenesis and Wound Healing

Moonsun Jung<sup>1</sup>, Megan Lord<sup>1</sup>, Bill Cheng<sup>1</sup>, J. Guy Lyons<sup>2</sup>, Hatem Alkhouri<sup>3</sup>, J. Margaret Hughes<sup>3</sup>, Simon McCarthy<sup>4</sup>, Renato lozzo<sup>5</sup>, John Whitelock<sup>1</sup>

<sup>1</sup>Graduate School of Biomedical Engineering, The University of New South Wales, Sydney, NSW 2052, Australia; <sup>2</sup>Discipline of Dermatology, Bosch Institute, Sydney Cancer Centre, University of Sydney, NSW 2006, Australia; <sup>3</sup>Faculty of Pharmacy, University of Sydney, NSW 2006, Australia; <sup>4</sup>HemCon Medical Technologies, Inc., Portland, OR, USA; <sup>5</sup>Department of Pathology, Anatomy and Cell Biology and the Kimmel Cancer Center, Thomas Jefferson University, Philadelphia, USA

# CS15: Glycomics/Chemical Biology II: Analytical Methods

#### Posterboard #: B135 | Abstract #: 319

Characterization of the Outer Wall Structure of the Hydrocarbon-producing Alga Botryococcus Braunii

Christian Heiss<sup>1</sup>, Ian Black<sup>1</sup>, Taylor Weiss<sup>2</sup>, Robyn Roth<sup>3</sup>, Carrie Goodson<sup>3</sup>, Stanislav Vitha<sup>2</sup>, Jannette Rusch<sup>3</sup>, Andreas Holzenburg<sup>2</sup>, Timothy Devarenne<sup>2</sup>, Ursula Goodenough<sup>3</sup>, Parastoo Azadi<sup>1</sup> \*\*University of Georgia; \*\*Texas A&M; \*\*3Washington University School of Medicine\*\*

#### Posterboard #: B136 | Abstract #: 321

Insights on the Unique Glycosylation of the S-layer and Surface Glycoproteins of Methanosarcina Mazei

Deborah R. Leon¹, Rachel R. Ogorzalek Loo², Joseph A. Loo³, Cheng Lin¹, Xiang Yu¹, Robert P. Gunsalus³, Catherine E. Cotello¹ Boston University School of Medicine; ²University of California, Los Angeles; ³University of California, Los Angeles

#### Posterboard #: B137 | Abstract #: 323

Reduced ICAM-1 Expression in N-glycosylation-Deficient Cells is Associated with Impaired Inflammatory and Immune Responses

Ping HE, Geetha Srikrishna, Hudson Freeze Sanford-Burnham Medical Research Institute, CA, USA

#### Posterboard #: B138 | Abstract #: 325

Lubricin, the Basis of Faulty Biolubrication and Immunological Consequences

Niclas Karlsson University of Gothenburg

#### Posterboard #: B139 | Abstract #: 327

Acid Hydrolysis Of Maltooligosaccharides, Cellooligosaccharides and Glycogen

Allen Murray<sup>1</sup>, Aida Metzenberg<sup>2</sup>, Robert Nichols<sup>3</sup>
<sup>1</sup>Glycozyme, Inc.; <sup>2</sup>California State University, Northridge; <sup>3</sup>Cotton Incorporated

### **American Society for Matrix Biology**

#### Posterboard #: B140 | Abstract #: 329

Periductal Induction of Vascular Addressin on High Endothelial Venule-Like Vessels in Autoimmune Pancreatitis

Yasuhiro Sakai¹, Motohiro Kobayashi¹, Masafumi Maruyama², Nobuyoshi Hiraoka³, Ayumi Oya⁴, Shunsuke Kageyama¹, Eiji Tanaka², Jun Nakayama¹, Toshio Morohoshi⁵

<sup>1</sup>Department of Molecular Pathology, Shinshu University Graduate School of Medicine, Matsumoto, Japan; <sup>2</sup>Department of Medicine, Division of Hepatology and Gastroenterology, Shinshu University School of Medicine, Matsumoto, Japan; <sup>3</sup>Pathology Division, National Cancer Center Research Institute, Tokyo, Japan; <sup>4</sup>Department of Radiology, Shinshu University School of Medicine, Matsumoto, Japan; <sup>5</sup>Department of Pathology, Showa University School of Medicine, Tokyo, Japan

#### Posterboard #: B141 | Abstract #: 331

Human Milk Glycosaminoglycans Inhibit HIV-1 Primary Isolates in Vitro Infection

Graciela Rosas-Alquicira¹, Itzia Acosta-Blanco¹, Sandra Ortega-Francisco¹, Luis Fuentes-Romero¹, David S. Newburg², Guillermo M. Ruiz-Palacios¹, Yang Mao³, Joseph Zaia³, Mónica Viveros-Rogel¹¹Instituto Nacional de Ciencias Médicas y Nutrición Salvador Zubirán, Mexico City; ²Boston College, Chestnul Hill, MA; ³Boston University School of Medicine, Boston, MA

#### Posterboard #: B142 | Abstract #: 333

Overlapping Basic Sequences in the Polysialyltransferases, ST8Sia II and ST8Sia IV, are Required for the Polysialylation of NCAM, Neuropilin-2 and SynCAM 1

Joseph Zapater, Karen Colley University of Illinois at Chicago College of Medicine

#### Posterboard #: B143 | Abstract #: 335

The Role of Galectin-3 In Macrophages During Listeria Monocytogenes Infection; Critical Role of Galectin-3 in Macrophage Caspase-1 Activation and Intracellular Listeria Survival

Daniel Hsu¹, I-Chun Weng², Huan-Yuan Chen³, Hung-Lin Chen², Larissa Larsen⁴, Fu-Tong Liu¹

<sup>1</sup>IBMS, Academia Sinica, Taipei, Taiwan; Dermatology, UC Davis School of Medicine, Sacramento, CA; <sup>2</sup>IBMS, Academia Sinica, Taipei, Taiwan; <sup>3</sup>IBMS, Academia Sinica, Taipei, Taiwan ROC; UC Davis School of Medicine, Sacramento, CA; <sup>4</sup>Dermatology, UC Davis School of Medicine, Sacramento, CA

#### CS16: Host-Pathogen Interactions

#### Posterboard #: B144 | Abstract #: 337

Identification and Characterization of Hyaluronan in Human Milk and Potential Functions in Innate Host Defense of Newborns

David Hill<sup>1</sup>, Hyunjin Rho<sup>1</sup>, Ripal Amin<sup>1</sup>, Sean Kessler<sup>1</sup>, Mary Cowman<sup>2</sup>, Carol de la Motte<sup>1</sup>

<sup>1</sup>The Cleveland Clinic, Cleveland, OH, USA; <sup>2</sup>Polytechnic Institute of New York University, Brooklyn, NY, USA

#### Posterboard #: B145 | Abstract #: 339

Adenovirus Infection Induces Changes in Glycosylation of Human Infected Cells

Kathya Gutiérrez Huante, Ramón González García Conde, Ivan Martinez Duncker

Morelos State Autonomous University-Human Glycobiology Laboratory

#### Posterboard #: B146 | Abstract #: 341

Helicobacter Pylori Cholesteryl α Glucosides Are Critical for Bacterial Growth and Activation of Invariant NKT Cells

Yuki Ito¹, Jose Luis Vela², Fumiko Matsumura³, Hitomi Hoshino⁴, Aaron Tyznik⁵, Heeseob Lee⁶, Enrico Girardiˀ, Dirk M. Zajonc⁶, Motohiro Kobayashi⁶, Xingfeng Bao¹⁰, Thomas Borén¹¹, Rongsheng Jin¹², Peter H. Seeberger¹³, Jun Nakayama¹⁴, Mitchell Kronenberg¹⁵, Minoru Fukuda¹⁶

¹Sci Res Ctr, Yamaguchi Univ, Ube, Japan; ²La Jolla Inst for Allergy & Immunol, La Jolla, CA; ³Sanford-Burnham Med Res Inst, La Jolla, CA; ⁴UC Merced, Merced, CA; ⁵La Jolla Inst for Allergy & Immunol, La Jolla, CA; °Pusan Nat.I Univ, Busan, Korea; ¬La Jolla Inst for Allergy & Immunol, La Jolla, CA; °La Jolla Inst for Allergy & Immunol, La Jolla, CA; °Shinshu Univ Grad Sch of Med, Matsumoto, Japan; ¹ºSanford-Burnham Med Res Inst, La Jolla, CA; ¹¹Umeå Univ, Umeå Sweden; ¹²Sanford-Burnham Med Res Inst, La Jolla, CA; ¹¹Sanford-Burnham Med. Res Inst, La Jolla, CA; ¹¹Shinshu Univ Grad School of Med., Matsumoto, Japan; ¹⁵La Jolla Inst for Allergy & Immunol, La Jolla, CA; ¹§Sanford-Burnham Med Res Inst, La Jolla, CA

#### Posterboard #: B147 | Abstract #: 343

Sialic Acid Catabolism by Gardnerella Vaginalis in Bacterial Vaginosis

Warren G. Lewis, Lloyd Robinson, Amanda Lewis Washington University in St. Louis School of Medicine

#### Posterboard #: B148 | Abstract #: 345

Silent Structural Features of Trichomanas Vaginalis CPI-GC

B.N. Singh¹,G. R.Hayes¹, S.Sato², P. Azadi³, C. Heiss³, R.N. Fichorova⁴¹SUNY Upstate Medical University, Syracuse, NY; ²Research Center for Infectious Diseases, Laval University, Quebec Canada; ³CCRC University of Georgia, Athes, GA; ⁴Brigham Womens Hospital and Harvard Medical School, Boston, MA

#### Posterboard #: B149 | Abstract #: 347

Roles of Active and Inactive Forms of the Group A Streptococcus Hyaluronidase (HylA) in Bacterial Interactions with Host Innate Immunity

Masaya Yamaguchi, Yuka Yamaguchi, Samira Dahesh, Ajit Varki, Victor Nizet

Glycobiology Research and Training Center, University of California, San Diego, CA, USA

### Poster session II: Tuesday, November 13th, 12:00 - 2:00 pm

#### CS1: Matrix and Carbohydrate Immunology

#### Posterboard #: B171 | Abstract #: 59

Natural Occurrence of N-glycolyl-hexosamines in Chondroitin/Dermatan Sulfates in Mammalian Tissues, Derived from the Metabolism of N-glycolylneuraminic Acid

Anne K. Bergfeld, Sandra L. Diaz, Roger Lawrence, Oliver M.T. Pearce, Jeffrey D. Esko, Ajit Varki

Glycobiology Research and Training Center, Departments of Medicine and Cellular & Molecular Medicine, University of California, San Diego, La Jolla, CA 92093-0687, USA

#### Posterboard #: B172 | Abstract #: 61

Role of Galectin-3 in Exosome Biogenesis

Meng-Lin Chiang<sup>1,2</sup>, Po-Cheng Chiang<sup>1</sup>, Daniel Hsu<sup>1</sup>, Fu-Tong Liu<sup>1,2</sup>, Huan-Yuan Chen<sup>1</sup>

<sup>1</sup>Institute of Biomedical Sciences, Academia Sinica, Taipei, Taiwan; <sup>2</sup>Graduate Institute of Life Sciences, National Defense Medical Center, Taipei, Taiwan

#### Posterboard #: B173 | Abstract #: 63

Soluble Polysialylated NCAM-110 Produced by Lung Epithelial Cells Acts as a Novel Player of Innate Immune System

Christina Ulm¹, Mona Saffarzadeh¹, Poornima Mahavadi², Hildegard Geyer¹, Sandra Müller¹, Linda Prem¹, Nils Bayer¹, Peter Simon¹, Farhan Sabor³, Ralf Middendorff³, Susanne Rinné⁴, Thomas Lütteke⁵, Eva Böttcher-Friebertshäuser⁶, Rita Gerardy-Schahn⁶, Martina Mühlenhoff⁶, Klaus T. Preissner¹, Andreas Günther², Rudolf Geyer¹, Sebastian P. Galuska¹

<sup>1</sup>Institute of Biochemistry, Faculty of Medicine, Justus-Liebig-University Giessen, Germany; <sup>2</sup>Department of Internal Medicine II, Faculty of Medicine, Justus-Liebig-University Giessen, Germany; <sup>3</sup>Institute of Anatomy and Cell Biology, Faculty of Medicine, Justus-Liebig-University Giessen, Germany; <sup>4</sup>Institute of Physiology, Philipps-University Marburg, Germany; <sup>5</sup>Institute of Veterinary Physiology and Biochemistry, Justus-Liebig-University Giessen, Germany; <sup>6</sup>Institute of Cellular Chemistry, Medical School, Hannover, Germany

#### Posterboard #: B174 | Abstract #: 65

Characterization of the FLDNF Glycan Epitope in Schistosoma Manonsi and a Semi-synthetic Approach for Heterologous Expression

Megan L. Mickum¹, Nelum Dorabawila², Jamie Heimburg-Molinaro¹, Yi Lasanajak¹, Msano Mandalasi², Xuezheng Song¹, David F. Smith¹, A. Kwame Nyame², Richard D. Cummings¹

<sup>1</sup>Department of Biochemistry, Emory University School of Medicine, Atlanta; <sup>2</sup>Department of Natural Sciences, University of Maryland Eastern Shore, Princess Anne, MD

#### Posterboard #: B175 | Abstract #: 67

Expression and Antigenicity of Tumor-associated Neu5Gc-containing O-glycans in Human Carcinomas

Vered Padler-Karavani<sup>1</sup>, Liwen Deng<sup>2</sup>, Andrea Garcia<sup>2</sup>, Felix Karp<sup>2</sup>, Natasha Naidu<sup>3</sup>, Biswa Choudhury<sup>3</sup>, Nissi Varki<sup>2</sup>, Ajit Varki<sup>1</sup>

<sup>1</sup>Department of Medicine and Cellular and Molecular Medicine University of California at San Diego, La Jolla, CA 92093, USA;

<sup>2</sup>Department of Pathology University of California at San Diego, La Jolla, CA 92093, USA;

<sup>3</sup>Glycotechnology Core Resource, University of California at San Diego, La Jolla, CA 92093, USA

#### Posterboard #: B176 | Abstract #: 69

The Involvement Of Sialylation Mediated By St3gal-I Or St3gal-Iv In Pathogenesis Of Polymicrobial Infection

Fernando Spiller<sup>1</sup>, Frederico Silva<sup>1</sup>, José Previato<sup>1</sup>, Lúcia Previato<sup>1</sup>, Adriane Todeschini<sup>1</sup>, Fernando Cunha<sup>2</sup>

<sup>1</sup>Federal University of Rio de Janeiro; <sup>2</sup>University of Sao Paulo

#### Posterboard #: B177 | Abstract #: 71

Comparison of Siglec-8 and Siglec-9 Specificities For Defined Glycans and Human Lung Counter-receptors

Huifeng Hu, Yadong Wei, Steve M Fernandes, Anabel Gonzales Gil, Ronald L Schnaar

Johns Hopkins University School of Medicine

#### CS2: Matricellular Proteins

#### Posterboard #: B178 | Abstract #: 73

Postnatal Analysis of the 200 and 125-150 kDa Thrombospondin-2 Immunoreactive Isoforms in Murine Skeletal Tissues

Andrea Alford, Anita Reddy University of Michigan

#### Posterboard #: B179 | Abstract #: 75

Expression, biosynthetic control and function of LacdiNAc / phospho-LacdiNAc on ECM glycoproteins Franz-Georg Hanisch, Isabelle Breloy, David Bonar Institute of Biochemistry II, Medical Faculty, University of Cologne, Germany

#### Posterboard #: B180 | Abstract #: 77

BSA-loaded Extracellular Matrix Gel for Sustain Drug Delivery

Doo Yeon Kwon, So Mi Yoon, Da Yeon Kim, Hyo Won Seo, Jin Seon Kwon, Young Jick Kim, Jae Ho Kim, Moon Suk Kim Department of Molecular Science and Technology, Ajou University, South Korea

### **American Society for Matrix Biology**

#### Posterboard #: B181 | Abstract #: 79

Characterization of the Substrate Specificity of Mammalian Heparanase Using a Glycomic Approach Yang Mao¹, Yu Huang¹, Zhengliang Wu², Joseph Zaia¹ ¹Boston University School of Medicine; ²R&D Systems Inc.

#### Posterboard #: B182 | Abstract #: 81

Retention of D469del-COMP Causes Necroptotic Cell Death of PSACH Chondrocytes

Francoise Coustry<sup>1</sup>, Karen Posey<sup>1</sup>, Peiman Liu<sup>1</sup>, Alka Veerisetty<sup>1</sup>, Joseph Alcorn<sup>1</sup>, Jacqueline Hecht<sup>1,2</sup>
<sup>1</sup>University of Texas Medical School at Houston, TX, USA;
<sup>2</sup>Shriners Hospital for Children, Houston, TX, USA

#### Posterboard #: B184 | Abstract #: 85

A Biodegradable, Injectable, Small Intestine Submucosa Hydrogel With an Adjustable Therapeutic Window Sun Woo Sim, Da Yeon KIM, So Mi Yoon, Jae Ho KIM, Byoung Hyun Min, Moon Suk KIM Department of Molecular Science and Technology, Ajou University, san 5, Suwon 443 749, Republic of Korea

#### Posterboard #: B185 | Abstract #: 87

BSA-FITC Loaded Small Intestine Submucosa Hydrogels for in Vivo Delivery

GuoZhe Tai, Da Yeon Kim, So Mi Yoon, Jin Seon Kwon, Hyo Won Seo, Jae Ho Kim, Byoung Hyun Min, Hai Bang Lee, Moon Suk Kim Department of Molecular Science and Technology, Ajou University, Suwon 443-749, Republic of Korea

#### Posterboard #: B186 | Abstract #: 89

Purification and Bioactivity of Glycolipids from Fish Brain

Hang Lu, Qiukuan Wang, Li Zhang, Jianen Hu College of Food Science and Engineering, Dalian Ocean University, Dalian 116023, People's Republic of China

# CS3: Receptors, Signaling, and Cytoplasmic Glycosylation

#### Posterboard #: B187 | Abstract #: 91

Neu1 Sialidase and Matrix Metalloproteinase-9 (MMP-9) Crosstalk in Alliance with Neuromedin-B GPCR Receptor is Essential for Ligand-induced Intracellular TOLL-like Receptor-7 and -9 Activation and Cellular Signaling

Samar Abdulkhalek, Myron Szewczuk Queen's University, Kingston, Ontario, Canada

#### Posterboard #: B188 | Abstract #: 93

The Immunomodulatory Activities Exerted By Recombinant Forms of ArtinM depends on the Protein Quaternary Structure

Nerry Cecílio¹, Douglas Luche¹, Fernanda Carvalho¹, Andre Fernandes¹, Yan Liu², Ten Feizi², Maria Helena Goldman¹, Maria Cristina Roque-Barreira¹ ¹University of Sao Paulo; ²Imperial College London

#### Posterboard #: B189 | Abstract #: 95

Sperm Sialome and Sexual Selection
Fang Ma¹, Diana Wu², Julie Sroga², Leah Whigham³,
Steven Lindheim², Pascal Gagneux¹
¹University of California San Diego; ²University of Cincinnati;
³USDA ARS Grand Forks Human Nutrition Research Center

#### Posterboard #: B190 | Abstract #: 97

The Caenorhabditis Elegans Innate Immune Response to S. Aureus is Modulated by O-GlcNAc Transferase Michelle Bond<sup>1</sup>, Salil Ghosh<sup>2</sup>, Michael Krause<sup>1</sup>, John Hanover<sup>1</sup>

#### Posterboard #: B191 | Abstract #: 99

<sup>1</sup>NIDDK, NIH; <sup>2</sup>FDA

Reduced Renal Proteoglycans Results in Tubule Epithelium Changes and Proteinuria

Cristina Munteanu<sup>1</sup>, Eduard Condac<sup>1</sup>, Beatrix Ferencz<sup>1</sup>, Robert Silasi-Mansat<sup>2</sup>, Florea Lupu<sup>2</sup>, Myron E Hinsdale<sup>1,3</sup> <sup>1</sup>Oklahoma State University, Physiological Sciences, Stillwater, OK, USA; <sup>2</sup>Program of Cardiovascular Biology Research, Oklahoma Medical Research Foundation, OK, USA; <sup>3</sup>Department of Cell Biology, University of Oklahoma Health Sciences Center, Oklahoma City, OK, USA

#### Posterboard #: B193 | Abstract #: 103

Site Mapping of the O-GlcNAc Post-Translational Modification Using Affinity Chromatography and Mass Spectroscopy

Emily Maverick, Michelle Sweeney, Octavia Goodwin, Megan Macnaughtan Louisiana State University

#### Posterboard #: B194 | Abstract #: 105

A novel fucosylated TLR-4 mediates fucose-dependent interkingdom communication between mutualist microbiota and mammalian gut

David S Newburg<sup>1</sup>, Di Meng<sup>2</sup>, Nanda Nanthakumar<sup>1</sup> Boston College; <sup>2</sup>Massachusetts General Hospital; Harvard Medical School

#### Posterboard #: B195 | Abstract #: 107

The Subendothelial Matrix alters Flow-induced Nitric Oxide Production to Regulate NF-kB Activation

Arif Yurdagul Jr., Jie Chen, Steven Funk, Patrick Albert, Christopher Kevil, Wayne Orr LSU Health Sciences Center-Shreveport

#### Posterboard #: B196 | Abstract #: 109

New Roles of Microneme GBPs in Toxoplasma Gondii Infection

Aline Sardinha-Silva¹, Carla D. Lopes¹, Luciana P. Ruas¹, Nicholas Gay², Igor C. Almeida³, Camila F. Pinzan¹, Maria Cristina Roque-Barreira¹ ¹University of São Paulo; ²University of Cambridge; ³University of Texas at El Paso

#### Posterboard #: B197 | Abstract #: 111

Heparan Sulfate Dependent Oligomerization of RAGE is Essential for Signal Transduction

Ding Xu<sup>1</sup>, Jeffrey Young<sup>1</sup>, Walter Chazin<sup>2</sup>, Jeffrey Esko<sup>1</sup> <sup>1</sup>University of California, San Diego, CA, USA; <sup>2</sup>Vanderbilt University, TN, USA

# CS4: Vascular Biology, Elastic Fibers, and Related Diseases

#### Posterboard #: B198 | Abstract #: 113

Fibrillins Integrate BMP and Notch Signaling During Muscle Development

Eric Carlson, Noe Charbonneau, Lynn Sakai Shriners Hospital for Children, Portland, Oregon 97239

#### Posterboard #: B199 | Abstract #: 115

Novel Insights into Fibrillin-1 and  $TGF\beta$ Contributions to Aortic Disease in Marfan Syndrome

Jason Cook<sup>1</sup>, Luca Carta<sup>1</sup>, Maria del Solar<sup>1</sup>, Mark Lindsay<sup>2</sup>, Harry Dietz<sup>2</sup>, Francesco Ramirez<sup>1</sup>

<sup>1</sup>Mount Sinai School of Medicine, New York, NY, USA;

<sup>2</sup>Johns Hopkins University School of Medicine, Baltimore, MD, USA

#### Posterboard #: B200 | Abstract #: 117

Serum N-glycan Profiling Has Potential to Predict Cardiovascular Disease (CVD) event and Prognosis in Hemodialysis (HD) Patients

Shingo Hatakeyama¹, Yuki Tobisawa¹, Tohru Yoneyama¹, Maho Amano², Shin-Ichiro Nishimura², Chikara Ohyama³¹Department of Advanced Transplant and Regenerative Medicine, Hirosaki University Graduate School of Medicine, Hirosaki, Japan;²Faculty of Advanced Life Science and Frontier Research Center for Post-Genome Science and Technology, Hokkaido University, Sapporo, Japan;³Department of Urology, Hirosaki University Graduate School of Medicine, Hirosaki, Japan

#### Posterboard #: B201 | Abstract #: 119

A Correlative Method for Imaging Identical Regions of Soft Tissue by Micro-CT, Light Microscopy, and Electron Microscopy: Evaluating Adipose Tissue in a Model System

Sara F. Tufa¹, Gerhard Sengle², Lynn Y Sakai¹, Douglas R. Keene¹¹Micro-Imaging Center, Shriners Hospital for Children, Portland, OR, USA; ²Center for Biochemistry, University of Cologne, Cologne, Germany

#### Posterboard #: B202 | Abstract #: 121

Cardiac Neural Crest Specific Vascular Smooth Muscle Cell Dysregulation Results in Regional Proteoglycan Misexpression and Biomechanical Dysfunction in a Mouse Model of Aortopathy

Varun Krishnamurthy<sup>1</sup>, Janaka Wansapura<sup>1</sup>, Ashlie Evans<sup>2</sup>, Kelsey Maddy<sup>2</sup>, Stefanie Biechler<sup>2</sup>, Richard Goodwin<sup>2</sup>, Daria Narmoneva<sup>2</sup>, Robert Hinton<sup>1</sup>

'Cincinnati Children's Hospital Medical Center; 'University of Cincinnati

#### Posterboard #: B203 | Abstract #: 123

Aortic Disease in the Heterozygous GT-8 Mouse Model of Marfan Syndrome

Elise Manalo¹, Sara Tufa², Eric Carlson¹, Noe Charbonneau², Doug Keene², Lynn Sakai³

<sup>1</sup>Oregon Health & Science University, Portland OR; <sup>2</sup>Shriners Hospital for Children, Portland OR; <sup>3</sup>Oregon Health & Science University, Shriners Hospital for Children, Portland OR

#### Posterboard #: B204 | Abstract #: 125

Latent TGFÎ<sup>2</sup> Binding Protein 4 Converts Microfibrils to Elastic Fibers by Recruiting Fibulin-5

Tomoyuki Nakamura

Kansai Medical University, Osaka Prefecture, Japan

#### Posterboard #: B205 | Abstract #: 127

Core 1 O-glycosylation is Required for the Stability of Podoplanin on Lymphatic Endothelial Cells

Yanfang Pan¹, Tadayuki Yago², Lijun Xia¹
¹Cardiovascular Biology Research Program, Oklahoma Medical
Research Foundation, Oklahoma City, Oklahoma, USA.; Department
of Biochemistry and Molecular Biology, University of Oklahoma
Health Sciences Center, Oklahoma City, Oklahoma, USA;
²Cardiovascular Biology Research Program, Oklahoma Medical
Research Foundation, Oklahoma City, Oklahoma, USA

#### Posterboard #: B206 | Abstract #: 129

Cartilage Inhibits Angiogenesis via Type IIB Procollagen N-Propeptide

Zhepeng Wang, Jennifer Bryan, Linda Sandell Washington University

#### Posterboard #: B207 | Abstract #: 131

Role of Endothelial N-Glycan Mannose Residues in Monocyte Recruitment During Atherogenesis David Scott<sup>1</sup>, Jie Chen<sup>2</sup>, Balu Chacko<sup>1</sup>, Robert Traylor Jr.<sup>2</sup>, Wayne Orr<sup>2</sup>, Rakesh Patel<sup>1</sup>
<sup>1</sup>University of Alabama at Birmingham, Birmingham, AL, USA; <sup>2</sup>LSU-HSC Shreveport, LA, USA

#### Posterboard #: B208 | Abstract #: 133

LTBP4 regulates Both the Magnitude and the Direction of TGF $\beta$  Response

Chi-Ting Su, Christine Weckenmann, Elizabeth Lawrence, Zsolt Urban Department of Human Genetics, University of Pittsburgh

### **American Society for Matrix Biology**

#### Posterboard #: B209 | Abstract #: 135

Identification of Key Modulators Involved in the Initiation of Aortic Aneurysm in Fibulin-4 Deficient Mice

Yoshito Yamashiro, Jianbin Huang, Hamid Mirzaei, Hiromi Yanagisawa UT Southwestern Medical Center, Department of Molecular Biology

# CS5: Carbohydrate and Matrix Metabolism in Disease States

#### Posterboard #: B210 | Abstract #: 137

Investigations on New Strategies for Treating PMM2-CDG Charles DeRossi¹, Christian Thiel¹, Mie Ichikawa², Vandana Sharma², Georg F. Hoffman¹, Hudson H. Freeze², Christian Körner¹¹Center for Child and Adolescent Medicine, Heidelberg, Germany; ²Sanford-Burnham Medical Research Institute, San Diego, CA, USA

#### Posterboard #: B211 | Abstract #: 139

Controlling the Source of Mannose in N-Glycans

Mie Ichikawa, David Scott, Marie-Estelle Losfeld, Hudson H. Freeze

Sanford Burnham Medical Research Institute

#### Posterboard #: B212 | Abstract #: 141

Advanced Age Glycosaminoglycans of  $\beta$  -Amyloid Astrocytes

Maria O. Longas<sup>1</sup>, Stephanie A. Archer-Hartmann<sup>2</sup>, Parastoo Azadi<sup>2</sup> <sup>1</sup>Purdue University Calumet, Department of Chemistry; <sup>2</sup>University of Georgia, Complex Carbohydrate Research Center

#### Posterboard #: B213 | Abstract #: 143

Type 1 Diabetes: Involvement of Extracellular Matrix in Immune-Mediated Pancreatic Islet Destruction

Nadine Nagy, Gernot Kaber, Daniel J. Campbell, Thomas N. Wight Benaroya Research Institute, Seattle, WA, USA

#### Posterboard #: B214 | Abstract #: 145

Sites of Glycosylation in Fibrillar Collagens, and Structure of Type II Collagen Revealed via X-ray Diffraction

Joseph Orgel, Rama Madhurapantula, Olga Antipova Illinois institute of Technology

#### Posterboard #: B215 | Abstract #: 147

Expression of the Sialyltransferase ST6Gal-I Contributes to Cisplatin Resistance in Tumor Cells

Matthew Schultz, Susan Bellis

University of Alabama at Birmingham, Birmingham, AL, USA

#### Posterboard #: B216 | Abstract #: 149

Mannose-fed Mice Are Resistant to Weight Gain on High Fat Diet

Vandana Sharma¹, Jonamani Nayak¹, Jamie Smolin¹, Emily M. King², Rochelle M. Holt², Elaine Ballingerand³, Purna Kashyap³, Justin L. Sonnenburg³, Julio E. Ayala², Hudson H. Freeze¹¹Sanford-Burnham Medical Research Institute, La Jolla, CA 92037;²Sanford-Burnham Medical Research Institute at Lake Nona, Orlando, FL 32827;³Department of Microbiology and Immunology, Stanford University School of Medicine, Stanford, CA 94305

#### Posterboard #: B217 | Abstract #: 151

Increased Expression of Sortilin, an Alternate Sorting Receptor for Lysosomal Hydrolases, Reduces the Bioavailability of Latent TGF- $\beta$  in Mucolipidosis II Cells Jarrod Barnes, Jennifer Simpliciano, Heather Flanagan-Steet, Richard Steet University of Georgia, GA, USA

#### Posterboard #: B218 | Abstract #: 153

Strategies For Analysis of Sialylated Glycocondgugates in Cells By Various Analytical Techniques

Lucas Veillon<sup>1</sup>, Mayumi Ishihara<sup>1</sup>, Joseph T.Y. Lau<sup>2</sup>, Mehrab Nasirikenari<sup>2</sup>, Parastoo Azadi<sup>1</sup>
<sup>1</sup>Complex Carbohydrate Research Center, UGA, Athens, GA, USA;
<sup>2</sup>Department of Molecular and Cellular Biology, Roswell Park Cancer Institute, Buffalo, NY, USA

#### Posterboard #: B219 | Abstract #: 155

Detection of Prostate Cancer-associated N-glycan on Free PSA by Luminex Bead-based Immunoassay: A Novel Prostate Cancer Screening Method with Higher Specificity than Conventional PSA Test

Tohru Yoneyama¹, Yuki Tobisawa¹, Kazuyuki Mori², Shingo Hatakeyama¹, Hayato Yamamoto², Teppei Okamoto², Akiko Okamoto², Fumihiro Ishimura², Takahiro Yoneyama², Takuya Koie², Noritaka Kamimura², Chikara Ohyama²

<sup>1</sup>Department of Advanced Transplantation & Regenerative Medicine, Graduate School of Medicine, Hirosaki University, Hirosaki, Japan; <sup>2</sup>Department of Urology, Graduate School of Medicine, Hirosaki University, Hirosaki, Japan

#### **CS6: Basement Membranes**

#### Posterboard #: B220 | Abstract #: 156

Regression of Pathological Changes of the Dermal-Epidermal Junction in Skin Constructs After Silencing the Expression of the p.R2622Q and p.G2623C Collagen VII Mutants

Andrzej Steplewski, Anthony Kasinskas, Jolanta Fertala, Andrzej Fertala

Department of Dermatology and Cutaneous Biology, Department of Orthopaedic Surgery, Thomas Jefferson University, Philadelphia, PA, USA

#### Posterboard #: B221 | Abstract #: 158

Laminin-332 Stabilizes Lamellipodium Dynamics Through  $\beta$ 1 Integrin Signaling in Migrating Madin-Darby Canine Kidney Epithelial Cells

Patricia G. Greciano¹, Mary M. Buschmann², Josh O. Hendin¹, Satu M. Myllymäki³, Aki Manninen³, Jose V. Moyano¹, Karl S. Matlin¹¹Department of Surgery, The University of Chicago; ²Department of Pathology, The University of Chicago; ³Oulu Center for Cell-Matrix Research, University of Oulu, Finland

#### Posterboard #: B222 | Abstract #: 160

Dual-linked Role of Integrin  $\alpha V$  Mediates TGF- $\beta$  Activation and Fibronectin Fibrillogenesis to Regulate Laminin-332-mediated Repair in MDCK Epithelial Cells

Jose V. Moyano<sup>1</sup>, Joshua O. Hendin<sup>1</sup>, Patricia G. Greciano<sup>1</sup>, Terhi P. Teräväinen<sup>2</sup>, Satu M. Myllymäki<sup>2</sup>, Aki Manninen<sup>2</sup>, Karl S. Matlin<sup>1</sup> Department of Surgery, The University of Chicago; <sup>2</sup>Oulu Center for Cell-Matrix Research, University of Oulu, Finland

#### Posterboard #: B223 | Abstract #: 162

Protomer and Network Organization of the  $\alpha 6$  Chain of Collagen IV

Wesley E Robertson, Kristie L Rose, Mohamed Rafi, Billy G Hudson, Roberto M Vanacore Vanderbilt University

#### CS7: Genetics and Gene Expression

#### Posterboard #: B224 | Abstract #: 164

Enhancing  $\beta$ 1,4-galactosyltransferase and  $\alpha$ 2,6-sialyltransferase activity by domain swapping and site-directed mutagenesis

Christoph Geisler, Donald Jarvis University of Wyoming

#### Posterboard #: B225 | Abstract #: 166

Gene Expression of Brain Specific Glycosyltransferases and Their Epigenetic Regulation

Yasuhiko Kizuka, Kyohei Okahara, Shinobu Kitazume, Naoyuki Taniguchi RIKEN Advanced Science Institute

#### Posterboard #: B226 | Abstract #: 168

Repository of Recombinant Expression Constructs For Mammalian Glycosylation Enzymes: Production of Glycosyltransferases and Glycoside Hydrolases in Mammalian Cells

Moremen¹, H. Strachan¹, A. Ramiah¹, R. Johnson¹, Meng¹, Z. Gao¹, A.V. Nairn¹, Y. Xiang¹, M. dela Rosa¹, D. Jarvis², J. Steel³, J. LaBaer³ ¹University of Georgia; 2University of Wyoming; ³Arizona State University

#### Posterboard #: B227 | Abstract #: 170

The Art and Science Whole Exome Sequencing to Solve Novel Glycosylation Disorders

Bobby G. Ng, Marie Estelle Losfeld, Ping He, Alexey M. Eroshkin, Hudson H. Freeze

Sanford Burnham Medical Research Institute

#### Posterboard #: B228 | Abstract #: 172

Actin Regulates the Acquisition of a Myofibroblastic Phenotype By Passaged Chondrocytes

Justin Parreno<sup>1</sup>, Katarina Andrejevic<sup>2</sup>, Rita Kandel<sup>2</sup>
<sup>1</sup>Department of Laboratory Medicine and Pathobiology, University of Toronto; Samuel Lunenfeld Research Insitute, Toronto, Canada; <sup>2</sup>Samuel Lunenfeld Research Insitute, University of Toronto

#### Posterboard #: B315 | Abstract #: 348

Role of Bacterial Surface Factors in Adherence of Enteric Bacteria to Plant Polysaccharide

Yannick Rossez¹, Ashleigh Holmes¹, Louise Isager Ahl², Henriette Lodberg Pedersen², William G.T. Willats², Ian Toth¹, Nicola Holden¹ ¹The James Hutton Institute, Dundee, Scotland; ²University of Copenhagen, Denmark

# CS8: Mechanobiology and Biomedical Engineering

#### Posterboard #: B229 | Abstract #: 175

Using Molecular Mechanics to Predict Bulk Material Properties of Fibronectin Fibers Mark Bradshaw, Michael Smith Boston University

#### Posterboard #: B230 | Abstract #: 177

Novel Mechanism For Localized Delivery of Osteoinductive Peptides, Protein-Releasing Nanocages and Gene Delivery Vectors on Bone Graft Materials For Enhanced Osteoregeneration

Bonnie Culpepper, Susan Bellis, Peter Prevelige, David Morris, Selvarangan Ponnazhagan, Seth Levy, Michael Reddy University of Alabama at Birmingham, Birmingham, AL, USA

#### Posterboard #: B231 | Abstract #: 179

Biomedical engineering: An Approach That Can Be Effectively Used Not Only to Improve, But Also to Probe Insect Protein Glycosylation Pathways

Donald Jarvis, Christoph Geisler, Hideaki Mabashi-Asazuma, Ann Toth *University of Wyoming* 

#### Posterboard #: B232 | Abstract #: 181

Organotypic 3D-culture of Uterine Fibroid Cells

Friederike Jayes<sup>1</sup>, Courtney Brimmer<sup>2</sup>, Phyllis Leppert<sup>1</sup> 
<sup>1</sup>Duke University SOM; <sup>2</sup>DePauw University

### **American Society for Matrix Biology**

#### Posterboard #: B233 | Abstract #: 183

Organization of Myocardial Matrix Collagens and Elastins of Heart Failure Patients after Mechanical Circulatory Assist

Anna Meredith, Thomas Abraham, Bruce McManus University of British Columbia

#### Posterboard #: B234 | Abstract #: 185

Cyclic Tensile Strain Inhibits Interleukin-1Beta and Tumor Ncerosis Factor-Alpha Induced Aggrecanase In Human Chondrosarcoma Cell Line OUMS-27 by Stretch-activated Channles

Takashi Ohtsuki<sup>1</sup>, Keiichiro Nishida<sup>2</sup>, Satoshi Hirohata<sup>1</sup>, Yoshifumi Ninomiya<sup>1</sup>

<sup>1</sup>Department of Molecular Biology and Biochemistry, Graduate School of Medicine, Dentistry and Pharmaceutical Science, Okayama University; <sup>2</sup>Department of Human Morphology, Graduate School of Medicine, Dentistry and Pharmaceutical Science, Okayama University

#### Posterboard #: B235 | Abstract #: 187

Delivery of Platelet-Derived Growth Factor from Bone-Mimetic Electrospun Matrices as a Chemotactic Factor for Mesenchymal Stem Cells

Matthew Phipps, Yuanyuan Xu, Susan Bellis University of Alabama at Birmingham, Birmingham, AL, USA

#### Posterboard #: B236 | Abstract #: 189

Cell-cell and Cell-matrix Interactions on Biomimetic 3D Scaffolds

Ashneet Sachar, Amanda Strom, Maria Serrano, Kathy KH Svoboda, Xiaohua Liu

Texas A&M Health Science Center, Baylor College of Dentistry

#### Posterboard #: B237 | Abstract #: 191

Cell Aspect Ratio Alters Stem Cell Lineage

Ludovic Vincent<sup>1</sup>, Chor Yong Tay<sup>2</sup>, Juan Carlos del Alamo<sup>1</sup>, Lay Poh Tan<sup>2</sup>, Adam Engler<sup>1</sup>

<sup>1</sup>University of California, San Diego; <sup>2</sup>Nangyang Technological University

#### Posterboard #: B238 | Abstract #: 193

The Interplay of Duro- and Hapto-taxis in Regulating Stem Cell State

Jessica Wen, Jerome Karpiak, Adah Almutairi, Adam Engler UC San Diego

#### Posterboard #: B239 | Abstract #: 195

Temporally-Regulated Mechanotransduction Controls Stem Cell Cardiomyogenesis

Jennifer Young, Kyle Kretchmer, Jacquelyn Schaefer, Adam Engler University of California, San Diego

#### Posterboard #: B240 | Abstract #: 197

Kindlin-2 is a Mechanosensitive Regulator of the Cardiac Fibroblast Differentiation

Elena Zimina¹, Sophie Clement², Leena Bruckner-Tuderman³, Cristina Has³, Boris Hinz¹

<sup>1</sup>Matrix Dynamics Group, Faculty of Dentistry, University of Toronto, Toronto, Canada; <sup>2</sup>Department of Pathology and Immunology, Faculty of Medicine, CMU University of Geneva, Switzerland; <sup>3</sup>Department of Dermatology, University Medical Center Freiburg, Freiburg, Germany

## CS9: Stem/Progenitor Cells and Their Environment

#### Posterboard #: B241 | Abstract #: 198

The Role of SDF-1α and ECM Crosstalk in Directing Neural Stem Cell Recruitment following Neural Injury

Caroline Addington, Christine Pauken, Michael Caplan, Sarah Stabenfeldt Arizona State University

#### Posterboard #: B242 | Abstract #: 200

Adhesive Heterogeneity Within the Stem Cell Niche Promotes Differentiation

Adam Engler¹, Somyot Chirasatitsin¹, Priyalakshmi Viwanathan², Giuseppe Battaglia² ¹UC San Diego; ²University of Sheffield

#### Posterboard #: B243 | Abstract #: 202

The Basement Membrane of Hair Follicle Stem Cells is Specialized with EGFL6, Which Interacts with a Unique Sensory Nerve Complex, the Piloneural Complex

Hironobu Fujiwara<sup>1</sup>, Fiona Watt<sup>2</sup>
<sup>1</sup>RIKEN Center for Developmental Biology (CDB), Kobe, Japan;
<sup>2</sup>King's College London, UK

#### Posterboard #: B244 | Abstract #: 204

3-O-sulfated Heparan Sulfate Increases Epithelial Progenitor Cell Proliferation

Matthew Hoffman NIDCR, NIH

#### Posterboard #: B245 | Abstract #: 206

Extracellular Matrix Dynamics of 3D Pluripotent Stem Cell Morphogenic Environments

Todd C. McDevitt, Rekha Nair, Krista M. Fridley, Marissa T. Cooke, Hilary Lynch, Melissa A. Kinney, Alyssa V. Ngangan Georgia Institute of Technology/Emory University

#### Posterboard #: B246 | Abstract #: 208

The role of  $\alpha$ 2,3-6 Linked NeuAc and Galactose Binding Protein in iPS-MBMC Pluripotence and Differentiation

Frederico Alisson da Silva, Deivid de Carvalho Rodrigues, Leandro Vairo, Wagner Barbosa Dias, Rosane Silva, Edson Rondinelli, Antonio Carlos Campos de Carvalho, Regina Goldemberg, Turan Urmenyi, Adriane Todeschini Universidade Federal do Rio de Janeiro, Rio de Janeiro, Brazil

#### Posterboard #: B247 | Abstract #: 210

Stem Cell-Derived Matrix is Necessary to Switch from a Pluripotent to Lineage Specified State

Hermes Taylor-Weiner<sup>1</sup>, Jean Schwarzbauer<sup>2</sup>, Adam Engler<sup>1</sup>
<sup>1</sup>University of California, San Diego; <sup>2</sup>Princeton University; <sup>3</sup>University of California, San Diego

#### Posterboard #: B248 | Abstract #: 212

Soluble Thy-1 Promotes Migration of BM-MSCs into Fibrotic Lungs ex vivo

Simon Wong, James Hagood Division of Respiratory Medicine, Department of Pediatrics, University of California-San Diego, CA, USA

# CS10: Biosynthesis, Protein Folding, Secretion, and Matrix Assembly

#### Posterboard #: B249 | Abstract #: 214

Modulation of MUC1-associated sialyl Lewis a in normal prostatic RWPE-1 cells by epigenetic regulation of the B3GALT1 gene

Vishwanath Chachadi, Mohamed Ali, Pi-Wan Cheng Omaha Western Iowa Health Care System, VA Service, Department of Research Service and Department of Biochemistry and Molecular Biology, College of Medicine, University of Nebraska Medical Center, Omaha. NE

#### Posterboard #: B250 | Abstract #: 216

Shedding of GPI-anchored Proteins by a Novel GPI-Cleaving Enzyme

Morihisa Fujita, Gun-Hee Lee, Yoshiko Murakami, Yusuke Maeda, Taroh Kinoshita

Research Institute for Microbial Diseases and WPI Immunology Frontier Research Center, Osaka University

#### Posterboard #: B251 | Abstract #: 218

Comprehensive Mass Sectrometric Mapping of the Alpha 1(V) Collagen Chain

Daniel Greenspan, Chenxi Yang, Nicholas Davis, Arick Park, Jason Russell, Joshua Coon University of Wisconsin-Madison

#### Posterboard #: B252 | Abstract #: 220

Disruption of B3gnt2 expression May Not Be Achieved By Gene Trapped Mutant Mice

Leona TY Ho<sup>1</sup>, Tomoya Akama<sup>2</sup>, Noriko Koizumi<sup>1</sup>, Tomoyuki Nakamura<sup>2</sup> Department of Biomedical Engineering, Doshisha University, Japan; <sup>2</sup>Department of Pharmacology, Kansai Medical University, Japan

#### Posterboard #: B253 | Abstract #: 222

Evolutionary Origins of (GPP)n 3-Hydroxyproline Formation in Fibrillar Collagen

David Hudson, MaryAnn Weis, Jiann-Jiu Wu, David Eyre University of Washington, WA, USA

#### Posterboard #: B254 | Abstract #: 224

Important But Overlooked: Silicon Control of the Extracellular Matrix

Katarzyna S. Kopanska, Ravin Jugdaohsingh, Jonathan J. Powell, Sylvaine F.A. Bruggraber *MRC Human Nutrition Research* 

#### Posterboard #: B255 | Abstract #: 226

Disruption of Col2a1 pre-mRNA Alternative Splicing Affects Matrix Assembly and Post-Natal Bone Development

Soumya Ravindran¹, Louisa Wirthlin¹, Renate Lewis¹, Geoffrey Traeger², Uwe Hansen³, Russell Fernandes², Audrey McAlinden¹ ¹Washington University, St Louis, MO, USA; ²University of Washington, Seattle, WA, USA; ³University of Muenster, Germany

#### Posterboard #: B256 | Abstract #: 228

A Putative Polypeptide N-Acetylgalactosaminyltransferase/ WBSCR17 Regulates Cell Adhesion and Endocytic Pathways in HEK293T Cells

Yoshiaki Nakayama, Naosuke Nakamura, Akira Kurosaka Department of Molecular Biosciences, Faculty of Life Sciences, Kyoto Sangyo University

#### Posterboard #: B257 | Abstract #: 230

Consequences of Suppressing Expression of the R789C and R992C Collagen II Mutants in Cell-Based Models

Deborah Jensen¹, Andrzej Steplewski¹, Katarzyna Gawron², Andrzej Fertala¹

<sup>1</sup>Department of Orthopaedic Surgery, Division of Orthopaedic Research, Thomas Jefferson University, Philadelphia, PA, USA; <sup>2</sup>Department of Microbiology, Faculty of Biochemistry, Biophysics and Biotechnology, Jagiellonian University, Krakow, Poland

### **American Society for Matrix Biology**

#### Posterboard #: B258 | Abstract #: 232

Chondroitin Sulfate Synthase-2/Chondroitin Polymerizing Factor: Characterization and Impact on Chondroitin Sulfate Biosynthesis

Hideto Watanabe¹, Hiroyasu Ogawa¹, Masafumi Shionyu², Nobuo Sugiura¹, Sonoko Hatano¹, Naoko Nagai¹, Takashi Sato³, Hisashi Narimatsu³, Katsuji Shimizu⁴, Koji Kimata¹¹Institute for Molecular Science of Medicine, Aichi Medical University; ²Department of Bioscience, Faculty of Bioscience, Nagahama Institute of Bio-Science and Technology; ³Research Center for Medical Glycoscience, Advanced Industrial Science and Technology; ⁴Department of Orthopaedic Surgery, Gifu University, Graduate School of Medicine

#### Posterboard #: B259 | Abstract #: 234

Are N-glycosylation Sites Always Fully Occupied? Hui Zhou, John Froehlich, Richard Lee Children's Hospital Boston, Harvard Medical School

#### CS11: Cancer Microenvironment

#### Posterboard #: B260 | Abstract #: 236

Role of Cell Surface Lysosome Associated Membrane Protein-1 (LAMP1) in Metastasis

Akhil Kumar Agarwal<sup>1</sup>, Rashmi Godbole<sup>1</sup>, Nithya Srinivasan<sup>2</sup>, Rajiv Kalraiya<sup>1</sup>

<sup>1</sup>Kalraiya Lab, ACTREC, Tata Memorial Centre, Mumbai, India; <sup>2</sup>Beirne B. Carter Centre for Immunology Research, University of Virginia, Charlottesville, VA, USA

#### Posterboard #: B261 | Abstract #: 238

Heterogeneity in Cell-matrix Adhesion as an Indicator of Metastatic State

Alexander Fuhrmann, Thea Tlsty, Adam Engler University of California, San Diego

#### Posterboard #: B262 | Abstract #: 240

Soluble Form of Luthern/B-CAM in Plasma as a Potential Maker for Hepatocellular Carcinoma

Yamato Kikkawa¹, Naoki Tanimizu², Takahiro Miwa¹, Toru Mizuguchi³, Koichi Hirata³, Motoyoshi Nomizu¹, Toshihiro Mitaka²¹Laboratory of Clinical Biochemistry, Tokyo University of Pharmacy and Life Sciences, Tokyo, Japan; ²Department of Tissue Development and Regeneration, Research Institute for Frontier Medicine, Sapporo Medical University School of Medicine, Sapporo, Japan; ³Department of 1st Surgery, Sapporo Medical University School of Medicine, Sapporo, Japan

#### Posterboard #: B263 | Abstract #: 242

Decorin Induces PGC-1a and Mitostatin to Regulate Mitochondrial Respiratory Complexes in Breast Carcinoma Cells

Thomas Neill<sup>1</sup>, Rick Owens<sup>2</sup>, Raffaele Baffa<sup>3</sup>, Renato lozzo<sup>1</sup>

<sup>1</sup>Thomas Jefferson University, Philadelphia, PA, USA; <sup>2</sup>LifeCell Corp., Branchburg, NJ, USA; <sup>3</sup>Sanofi-Aventis, Cambridge, MA, USA

#### Posterboard #: B264 | Abstract #: 244

Heparanase Enhances The Insulin Receptor Signaling Pathway to Activate ERK in Multiple Myeloma

Anurag Purushothaman<sup>1</sup>, Stephen Babitz<sup>2</sup>, Ralph Sanderson<sup>2</sup>
<sup>1</sup>University of Alabama at Birmingham, Birmingham, AL, USA;
<sup>2</sup>University of Alabama at Birmingham

#### Posterboard #: B265 | Abstract #: 246

NK-derived galectin-1 is involved in lysis of low sialylated 3-MCA-induced fibrosarcoma tumor cells Achinoam Rayet. Rachel Lichtenstein

Ben-Gurion University

#### Posterboard #: B266 | Abstract #: 248

Shed syndecan-1 Translocates to the Nucleus of Tumor and Host Cells

Mark Stewart, Vishnu Ramani, Ralph Sanderson University of Alabama at Birmingham, Birmingham, AL, USA

#### Posterboard #: B267 | Abstract #: 250

Targeted Drug Delivery to Tumor Vasculature by the IF7 Peptide in Mouse Glioma Mode

Misa Suzuki-Anekoji¹, Toshiaki K. Shibata¹, Jun Nakayama², Tomoya O. Akama³, Kazuhiro Sugihara⁴, Minoru Fukuda¹, Michiko N. Fukuda¹ ¹Sanford-Burnham Medical Research Institute, CA, USA; ²Shinshu University Graduate School of Medicine, Matsumoto, Japan; ³Kansai Medical University, Osaka Prefecture, Japan; ⁴Hamamatsu University School of Medicine, Shizuoka, Japan

#### Posterboard #: B268 | Abstract #: 252

Expression of core2 b-1,6-N -acetylglucosaminyltransferase is an Independent Risk Factor For PSA Recurrence After Radical Prostatectomy and Closely Associated with Aggressive Potential

Yuki TOBISAWA, Tohru Yoneyama, Shingo Hatakeyama, Hayato Yamamoto, Takuya Koie, Takahiro Yoneyama, Teppei Okamoto, Noritka Kamimura, Chikara Ohyama Hirosaki University

#### Posterboard #: B269 | Abstract #: 254

Effect of N-AcetylglucosaminyltransferaseIVa on CD147-Mediated Cell Invasion and Metastatic Potential

Jianhui Fan, Shujing Wang, Shengjin Yu, Jingna He, Weilong Zheng, Jianing Zhang

Department of Biochemistry, Institute of Glycobiology, Dalian Medical University Dalian, China 116044

# CS12: Glycomics/Chemical Biology I: Function

#### Posterboard #: B270 | Abstract #: 256

A Glycopeptide Approach for the Site Specific Characterization of O-linked Glycosylation of Human Synovial lubricin by CID and ETD

Liaqat Ali¹, Chungsheng Jin², Niclas G. Karlsson²
¹Medical Biochemistry, University of Gothenburg, 405 30 Gothenburg,
Sweden; 2Medical Biochemistry, University of Gothenburg Sweden

#### Posterboard #: B271 | Abstract #: 258

Elucidating the Complexity of Heparin Oligosaccharides using Heparin Lyase Enzymes and Mass Spectrometry Alicia Bielik, David Landry, Elizabeth McLeod, Paula Magnelli, Ellen P. Guthrie
New England Biolabs, Ipswich, MA, USA

#### Posterboard #: B272 | Abstract #: 260

Neurofascin 186 is O-mannosylated Within and Outside of the Mucin Domain

Sandra Pacharra, Franz-Georg Hanisch, Isabelle Breloy University of Cologne, Medical Faculty

#### Posterboard #: B273 | Abstract #: 262

High-throughput O-Glycomics

Christina Dobson University of Georgia

#### Posterboard #: B274 | Abstract #: 264

2-O-sulfated HS Domains in Syndecan-1 Inhibit Acetaminophen-induced Liver Injury By Suppressing Hepatocyte Apoptosis

Kazutaka Hayashida¹, Rafael Aquino¹, Eon Jeong Nam¹, Jian Liu², Pyong Woo Park¹

<sup>1</sup>Children's Hospital, Harvard Medical School; <sup>2</sup>University of North Carolina at Chapel Hill

#### Posterboard #: B275 | Abstract #: 266

Strategy for Large-Scale Release and Purification of Sialylated N-linked Glycans by Hydrazinolysis and SAX-HPLC

Mayumi Ishihara, Stephanie Archer-Hartmann, Christian Heiss, Parastoo Azadi

Complex Carbohydrate Research Center, UGA, Athens, GA, USA

#### Posterboard #: B276 | Abstract #: 268

Shotgun Glycan Glycomics Studies of Influenza Virus Pathogenesis

Renpeng Liu, Konrad Bradley, Lauren Byrd-Leotis, Sandra F Cummings, David F Smith, David Steinhauer, Richard D Cummings *Emory University* 

#### Posterboard #: B277 | Abstract #: 270

Characterization of New Glycosidases

David Landry, Elizabeth McLeod, Paula Magnelli, Alicia Bielik, Ellen Guthrie

New England Biolabs

#### Posterboard #: B278 | Abstract #: 272

Extracellular Esterase and Intracellular Processing of SCFA-Hexosamine Analogs: Implications for Metabolic Oligosaccharide Engineering and Drug Delivery

Mohit Mathew, Elaine Tab, Shivam Shah, Adam Meledeo, Rahul Bhattacharya, Kevin Yarema

Department of Biomedical Engineering and the Translational Tissue Engineering Center, The Johns Hopkins University

#### Posterboard #: B279 | Abstract #: 274

Application of Systems Biology to Construct and Simulate Glycosylation Reaction Networks Sriram Neelamegham, Gang Liu

State University of New York, Buffalo, USA

#### Posterboard #: B280 | Abstract #: 276

Synthesis of Sialylated Poly-LacNAc N-linked and O-linked Glycans

Wenjie Peng, Ryan Mcbride, Buyankhishig Tsogtbaatar, Jennifer Pranskevich, James Paulson

Department of Chemical Physiology, The Scripps Research Institute

#### Posterboard #: B281 | Abstract #: 278

Salt-Free Guanidination for Maximizing Characterization of Proteins and Glycoproteins Using Matrix-Assisted Laser Desorption/Ionization Time of Flight Mass Spectrometry

Margaret Baker, Qing Li University of Hawaii at Manoa

#### Posterboard #: B282 | Abstract #: 280

Mass Spectrometric Profiling of Heparan sulfate on Tissue Histological Slides

Chun Shao, Xiaofeng Shi, Nancy Leymarie, Joseph Zaia Biochemistry Department, School of Medicine, Boston University

#### Posterboard #: B283 | Abstract #: 282

Alpha1,6-Fucosyltransferase (Fut8) is Implicated in Vulnerability to Smoke-induced Emphysema in Mice and a Possible Non-invasive Predictive Marker for Human Chronic Obstructive Pulmonary Disease (COPD)

Congxiao Gao¹, Koichiro Kamio², Fumi Ota¹, Takeo Ishii², Satoshi Kobayashi¹, Kozui Kida², Naoyuki Taniguchi¹ ¹RIKEN ASI; ²Nippon Medical School

### **American Society for Matrix Biology**

#### Posterboard #: B284 | Abstract #: 284

In Vitro Inhibition of Sialic Acid Expression

Paul Robin Wratil<sup>1</sup>, Long Duc Nguyen<sup>1</sup>, Stefan Rigol<sup>2</sup>, Tomas Trnka<sup>3</sup>, Werner Reutter<sup>1</sup>

<sup>1</sup>Charité Universitätsmedizin Berlin, Institute of Biochemistry and Molecular Biology, Arnimallee 22, D-14195 Berlin, Germany; <sup>2</sup>Universität Leipzig, Institute of Organic Chemistry, Johannisallee 29, D-04103 Leipzig, Germany; <sup>3</sup>Charles University of Prague, Institute of Organic Chemistry, Albertov 6, 128 43 Praha 2, Czech Republic

#### Posterboard #: B285 | Abstract #: 286

Functional Glycomic Studies of Human Milk Glycans Reveals Presence of Embryonic Stem Cell Biomarkers and Virus Receptors

Ying Yu¹, Shreya Mishra¹, Xuezheng Song¹, Yi Lasanajak¹, Konrad C. Bradley¹, Mary Tappert¹, Gillian M. Air², David A. Steinhauer¹, Sujata Halder³, Susan Cotmore⁴, Peter Tattersall⁴, Mavis Agbandje-McKenna⁵, Richard D. Cummings¹, David F. Smith¹ ¹Emory University; ²University of Oklahoma Health Sciences Center; ³University of Florida; ⁴Yale School of Medicine; ⁵University of Florida

#### Posterboard #: B286 | Abstract #: 288

Evolutionally Conserved Blood Group Glycolipids are Endogenous Antigens for Invariant Natural Killer T Cells

Chengfeng Xia<sup>1</sup>, Yunsen Li<sup>2</sup>, Peng Wang<sup>3</sup>, Dapeng Zhou<sup>4</sup>
<sup>1</sup>State Key Laboratory of Phytochemistry and Plant Resources in
West China, Kunming Institute of Botany, Chinese Academy of
Sciences, Kunming 650201, China; <sup>2</sup>Laboratory of Cellular and
Molecular Tumor Immunology, Institutes of Biology and Medical
Sciences, the First Affiliated Hospital, Soochow University, Suzhou
215123, China; <sup>3</sup>State Key Laboratory of Medicinal Chemical Biology,
Nankai University, Tianjin 300071, China; <sup>4</sup>Department of Melanoma
Medical Oncology, The University of Texas MD Anderson Cancer
Center, Houston, TX 77030, USA

#### CS13: Development

#### Posterboard #: B287 | Abstract #: 290

Complex N-glycans Are Essential For Spermatogenesis Frank Batista, Pamela Stanley Albert Einstein College of Medicine

#### Posterboard #: B288 | Abstract #: 292

Unbiased Transcriptome Analysis of Cleft Palate in Adamts9+Adamts20 Deficient Mice Identifies Novel Cellular Consequences of Defective Versican Proteolysis

Johanne Dubail<sup>1</sup>, Courtney Nelson<sup>1</sup>, Brendan Stamper<sup>2</sup>, Suneel Apte<sup>1</sup> Cleveland Clinic Lerner Research Institute; <sup>2</sup>Pacific University, Portland, OR

#### Posterboard #: B289 | Abstract #: 294

Homeostasis and Degradation of Heparan Sulfate: Involvement in Normal and Pathological Skeletogenesis

Julianne Huegel, Eiki Koyama, Maurizio Pacifici Children's Hospital of Philadelphia, PA, USA

#### Posterboard #: B290 | Abstract #: 296

The Fibrillin-like fbn-1 Gene Regulates Epithelial Stem Cell and ECM Dynamics in Molts

Vijaykumar Meli, Alison Frand University of California Los Angeles

#### Posterboard #: B291 | Abstract #: 298

Developmental Roles of Mucin-type Glycosylation in Zebrafish

Naosuke Nakamura<sup>1</sup>, Yoshiaki Nakayama<sup>1</sup>, Ayumi Miyake<sup>2</sup>, Nobuyuki Itoh<sup>2</sup>, Akira Kurosaka<sup>1</sup>

<sup>1</sup>Kyoto Sangyo University, Kyoto, 603-8555, Japan; <sup>2</sup>Kyoto University Graduate School of Pharmaceutical Sciences, Kyoto, 606-8501, Japan

#### Posterboard #: B292 | Abstract #: 300

Cellular and Transcriptional Regulation of Collagen Fibrils Assembly and Growth in Tendons

Jennifer Houmani, Spencer Watson, Doug Keene, Ronen Schweitzer Shriner's Hospital for Children and Oregon Health and Science University, Portland Oregon

#### Posterboard #: B293 | Abstract #: 302

Mammalian GDP-Fucose Transporters Required for Notch Signaling

Hua-xing Wei, Linchao Lu, Pamela Stanley Dept. Cell Bology, Albert Einstein College of Medicine, New York NY, 10461

# CS14: Fibrosis, Proteolysis, and Tissue Repair

#### Posterboard #: B294 | Abstract #: 305

Fibulin-1 as an Inhibitor of α-Secretase Processing Of Amyloid Precursor Protein

Keerthi Harikrishnan¹, Marion A. Cooley¹, Waleed O. Twal¹, Mark S. Kindy², W. Scott Argraves¹¹Department of Regenerative Medicine and Cell Biology, Medical University of South Carolina, Charleston, SC 29425, USA;²Department of Neurosciences, Medical University of South Carolina, Charleston, SC 29425, USA

#### Posterboard #: B295 | Abstract #: 307

Engineering Fibroblast-remodeled Electrospun Matrices for Full-Thickness Skin Regeneration

Paul Bonvallet, Susan Bellis University of Alabama at Birmingham, Birmingham, AL, USA

#### Posterboard #: B296 | Abstract #: 309

Manipulating Myofibroblast Differentiation With Growth Factors

Vivek Desai<sup>1</sup>, Henry Hsia<sup>2</sup>, Jean Schwarzbauer<sup>1</sup>
<sup>1</sup>Princeton University; <sup>2</sup>Robert Wood Johnson Medical School

#### Posterboard #: B297 | Abstract #: 311

Fibronectin Degradation by Granzyme B Disrupts Endothelial Cell Angiogenic Potential and Alters Vascular Endothelia Cell Growth Factor Bioavailability

Alon Hendel, David Granville University of British Columbia, British Columbia, Canada

#### Posterboard #: B298 | Abstract #: 313

Matrix Metalloproteinase-9 Inhibition Attenuates ADAMTS2 and TOLLIP Expression Post-Myocardial Infarction in Mice

Rugmani Iyer<sup>1</sup>, Nicolle Patterson<sup>1</sup>, Gregg Fields<sup>2</sup>, Merry Lindsey<sup>1</sup>

'San Antonio Cardiovascular Proteomics Center;

'Torrey Pines Institute for Molecular Studies

#### Posterboard #: B299 | Abstract #: 315

Engineered Antibody for Reducing Localized Fibrotic Scarring

Andrzej Steplewski<sup>1</sup>, Jolanta Fertala<sup>1</sup>, James Kostas<sup>1</sup>, Joseph Abboud<sup>2</sup>, William Arnold<sup>2</sup>, Pedro Beredjiklian<sup>2</sup>, Gerald Williams<sup>2</sup>, Andrzej Fertala<sup>1</sup> Department of Orthopaedic Surgery, Division of Orthopaedic Research, Thomas Jefferson University, Philadelphia, PA, USA; <sup>2</sup>Rothman Institute of Orthopaedics, Thomas Jefferson University, Philadelphia, PA, USA

#### Posterboard #: B300 | Abstract #: 317

Fibronectin is Essential For Survival But is Dispensable For Proliferation of Hepatocytes in Acute Liver Injury\*
Takao Sakai

Department of Biomedical Engineering, Lerner Research Institute, Cleveland Clinic, Cleveland, OH 44195, USA

# CS15: Glycomics/Chemical Biology II: Analytical Methods

#### Posterboard #: B301 | Abstract #: 320

A Systems-Level View of the Extracellular Matrix: From Definition to Domains

Graham Cromar<sup>1</sup>, Noeleen Loughran<sup>2</sup>, Hongyan Song<sup>2</sup>, John Parkinson<sup>2</sup>

<sup>1</sup>Department of Molecular Genetics, University of Toronto, Canada; <sup>2</sup>Department of Molecular Structure and Function, Hospital for Sick Children, Toronto, Canada

#### Posterboard #: B302 | Abstract #: 322

Apolipoproteins E and AV are Required for Heparan Sulfate-dependent Clearance of Triglyceride-rich Lipoproteins

Jon Gonzales, Philip Gordts, Jeffrey Esko University of California San Diego

#### Posterboard #: B303 | Abstract #: 324

Biglycan and Decorin Dependent Fetal Membrane Signaling

Casie Horgan¹, Zhiping Wu¹, Huiling Ji¹, Renato V. Iozzo², Beatrice E. Lechner¹

<sup>1</sup>Women and Infants Hospital of Rhode Island/ Brown University, Providence, RI; <sup>2</sup>Thomas Jefferson University, Philadelphia, Pennsylvania

#### Posterboard #: B304 | Abstract #: 326

In Vivo Reduction Of Smad2 Concomitant With Proteoglycan Accumulation Results In High Penetrance Of Bicuspid Aortic Valves

Loren Dupuis<sup>1</sup>, Robert B. Hinton<sup>2</sup>, Christine B. Kern<sup>1</sup>
<sup>1</sup>Department of Regenerative Medicine and Cell Biology, Medical
University of South Carolina, Charleston, SC 29464, USA; <sup>2</sup>Division
of Cardiology, the Heart Institute, Cincinnati Children's Hospital
Medical Center, Cincinnati, OH 45229, USA

#### Posterboard #: B305 | Abstract #: 328

Interactions of DC-SIGN with 2α-Mannobiose and Lewis-x Kari Pederson, James Prestegard University of Georgia

#### Posterboard #: B306 | Abstract #: 330

Fibronectin induces Crk Protein Recruitment of Caspase-8 to the Cell Migration Machinery Ryon Graf, Simone Barbero, Karl Bacos, Dwayne Stupack Moores Cancer Center, UC San Diego

#### Posterboard #: B307 | Abstract #: 332

Platelet Functions Require Correct Protein O-Glycosylation Yingchun Wang¹, Shawn M. Jobe², Xiaokun Ding¹, Hyojung Choo2, David Archer², Rongjuan Mi¹, Tongzhong Ju¹, Richard D. Cummings1 ¹Department of Biochemistry, Emory University School of Medicine, Atlanta, GA 30322; ²Department of Pediatrics, Emory University School of Medicine, Atlanta, GA 30322

#### Posterboard #: B308 | Abstract #: 334

Bacterial Mucus-Binding Proteins – Structural and Functional Insights into Their Role in the Adhesion to Host Glycans

Sabrina Etzold<sup>1</sup>, Donald A. MacKenzie<sup>1</sup>, Rob Field<sup>2</sup>, Andrew M. Hemmings<sup>3</sup>, Nathalie Juge<sup>1</sup> <sup>1</sup>Institute of Food Research, Norwich, UK; <sup>2</sup>John Innes Centre, Norwich, UK; <sup>3</sup>University of East Anglia, Norwich, UK

#### **CS16:** Host-Pathogen Interactions

#### Posterboard #: B309 | Abstract #: 336

Syndecan-1 Attenuates Lung Injury During Influenza Infection By Limiting Apoptosis

Rena Brauer, Catherine Buell, Peter Chen Center for Lung Biology, University of Washington, Seattle (WA), USA

### **American Society for Matrix Biology**

#### Posterboard #: B310 | Abstract #: 338

Influenza A Interactions with the Host Mucus Matrix Sialome

Miriam Cohen, Xing Quan Zhang, HuiWen Chen, Sergei Kosakovsky Pond, Nissi Varki, Robert Schooley, Pascal Gagneux University of California San Diego

#### Posterboard #: B311 | Abstract #: 340

Specific-Sized Hyaluronan Frgments Promote Innate Defense Of The Intestinal Epithelium

David Hill<sup>1</sup>, Sean Kessler<sup>1</sup>, Craig Homer<sup>1</sup>, Christine McDonald<sup>1</sup>, Hyunjin Rho<sup>1</sup>, Mary Cowman<sup>2</sup>, Carol de la Motte<sup>1</sup> <sup>1</sup>Cleveland Clinic; <sup>2</sup>New York University

#### Posterboard #: B312 | Abstract #: 342

"Trans-sialidases of Trypanosma congolense

Sørge Kelm<sup>1</sup>, Thaddeus T. Gbem<sup>1</sup>, Gloria D. Chechet<sup>2</sup>, Mario Waespy<sup>1</sup>, Peter Dede<sup>1</sup>, Mohammed Mamman<sup>3</sup>, Andrew J. Nok<sup>4</sup> <sup>1</sup>Centre for Biomolecular Interactions Bremen, Faculty of Biology and Chemistry, University Bremen, Germany; <sup>2</sup>Centre for Biotechnology Research and Training, Ahmadu Bello University, Zaria, Nigeria; <sup>3</sup>Nigerian Institute for Trypanosomiasis Onchocerciasis Research, Kaduna, Nigeria; <sup>4</sup>Centre for Biotechnology Research and Training, Ahmadu Bello University, Zaria, Nigeria

#### Posterboard #: B313 | Abstract #: 344

Roles of Sialidase in Bacterial Vaginosis: Gardnerella Vaginalis in a New Murine Model

Nicole Gilbert, Warren Lewis, Amanda Lewis Washington University School of Medicine

#### Posterboard #: B314 | Abstract #: 346

"Overexpression of UDP-GlcNAc:polypeptide  $O-\alpha$ -N-acetyl-Dglucosaminyltransferase-2 (TcOGNT2) inhibits metacyclogenesis of Trypanosomacruzi

C.M. Koeller<sup>1</sup>, H. van der Wel<sup>2</sup>, C.L. Feasley<sup>2</sup>, F. Abreu<sup>1</sup>,F. Monta vao<sup>1</sup>, P. Fampa<sup>1</sup>, G. Atella<sup>1</sup>, T. Souto-Padron<sup>1</sup>, C.M. West<sup>2</sup>, N. Heise<sup>1</sup>

\*\*Universidade Federal do Rio de Janeiro;\*\*

\*\*University of Oklahoma Health Sciences Center\*\*

### Late-breaking Posters

#### Poster Session I

#### Posterboard #: B150 | Abstract #: LB01

X-ray Diffraction and Microscopy Study of Non-Enzymatic Decomposition of Collagen Fibers by a Biglycan Antibody and a Plausible Mechanism for Rheumatoid Arthritis

Olga Antipova, Joseph Orgel Illinois Institute of Technology, IL, USA

#### Posterboard #: B151 | Abstract #: LB03

Microfibril-associated Protein 4 (MFAP4) as a Biomarker of COPD

Sofie L. Johansson<sup>1</sup>, Nassim B. Roberts<sup>2</sup>, Anders G. Schlosser<sup>1</sup>, Helle Wulf Johansson<sup>1</sup>, Ingrid Titlestad<sup>3</sup>, Ida Tornoe<sup>1</sup>, Uffe Holmskov<sup>1</sup>, Jørgen Vestbo<sup>2,4</sup>, Grith L Sørensen<sup>1</sup>

<sup>1</sup>Institute of Molecular Medicine, University of Southern Denmark; <sup>2</sup>Department of Cardiology and Respiratory Medicine, Hvidovre Hospital; <sup>3</sup>Department of Respiratory Medicine, Odense University Hospital; <sup>4</sup>The University of Manchester, Manchester Academic Health Science Centre, South Manchester University Hospital NHS Foundation Trust

#### Posterboard #: B152 | Abstract #: LB05

Keratinocyte-derived Laminin-332 Promotes Melanin Synthesis via Regulating the Uptake of Tyrosine

Heesung Chung<sup>1</sup>, Hye-Jung Jung<sup>1</sup>, Jung-Hyun Lee<sup>1</sup>, Hye-Yun Oh<sup>1</sup>, Ok-Bin Kim<sup>1</sup>, Inn-Oc Han2, Eok-Soo Oh<sup>1</sup>

<sup>1</sup>Ewha Womans University; <sup>2</sup>Inha University

#### Posterboard #: B153 | Abstract #: LB07

Transmembrane Domain Plays a Specific Role in Regulating the Functions of Syndecan

Mi-jung Kwon¹, Youngsil Choi¹, Inn-Oc Han¹, Eok-Soo Oh¹ ¹Ewha Womans University; ²Inha University

#### Posterboard #: B154 | Abstract #: LB09

Right Ventricle Outflow Tract Reconstruction using Extracellular Matrix Scaffolds in GFP Chimera Rats

Nathaniel Remlinger<sup>1</sup>, Masahiro Yoshida<sup>2</sup>, Brogan Guest<sup>1</sup>, Ryotaro Hashizume<sup>1</sup>, Peter Wearden<sup>1</sup>, Kimimasa Tobita<sup>1</sup>, Thomas Gilbert<sup>1</sup> 
<sup>1</sup>McGowan Institute for Regenerative Medicine, University of Pittsburgh, Department of Cardiothoracic Surgery, Children's Hospital of Pittsburgh, Pittsburgh, PA, USA; <sup>2</sup>Department of Cardiothoracic Surgery, Children's Hospital of Pittsburgh, Pittsburgh, PA, USA

#### Posterboard #: B155 | Abstract #: LB11

A Crystal Structure of Human β-1,4-Galactosyltransferase 7

Yuko Tsutsui, Boopathy Ramakrishnan, Pradman Qasba Frederick National Laboratory for Cancer Research and SAIC-Frederick Inc, SGS, CCR-NP, Frederick, MD, USA

#### Posterboard #: B156 | Abstract #: LB13

Cell Surface Glycosylation and Glycosaminoglycan Composition Profiles inImmature and Mature Intervertebral Discs

Michelle Kilcoyne<sup>1</sup>, Estelle Collin<sup>1</sup>, Sybille Grad<sup>2</sup>, Mauro Alini<sup>2</sup>, Abhay Pandit<sup>1</sup>, Lokesh Joshi<sup>1</sup>

<sup>1</sup>National University of Ireland Galway; <sup>2</sup>AO Research Institute

#### Posterboard #: B157 | Abstract #: LB15

Glycosaminoglycans as Specific Regulators of Signaling Pathways Driving Stem Cell Differentiation

Catherine Merry

Stem Cell Glycobiology, School of Materials, The University of Manchester

#### Posterboard #: B158 | Abstract #: LB17

Renal Progenitors On Extracellular Matrix As A Potential Tool for Kidney Regeneration

llenia Zanusso¹, Stefano Da Sacco¹, Scott Leslie², Astgik Petrosyan¹, Maria Teresa Conconi³, Kevin Lemley¹, Roger De Filippo¹, Laura Perin¹ ¹Children's Hospital Los Angeles, Las Angeles, USA; ²University of Southern California, CA, USA; 3University of Padova, Italy

#### Posterboard #: B159 | Abstract #: LB19

Cartilage-specific Deletion of the Site-1 Protease in Mice Results in the IntracellularEntrapment of both Type IIB Procollagen and Adamts3

Debabrata Patra, Elizabeth DeLassus, Linda Sandell Washington University in St Louis, WA, USA

#### Posterboard #: B160 | Abstract #: LB21

A Novel Mode Of Action To Stimulate Collagen Production In Aged Skin Cells

Raaj Khusial, Jennifer Conte, Uma Santhanam Global R & D, Avon Products Inc. 1, Avon Place, Suffern, NY 10901, USA

#### Posterboard #: B161 | Abstract #: LB23

Overexpression of ST3Gal-IV Induces Activation of Cell Signaling Pathways and Alteration in Gastric Cancer Cell Line Phenotype

Catarina Gomes, Hugo Osório, Marta T. Pinto, Celso A. Reis Institute of Molecular Pathology and Immunology of the University of Porto -IPATIMUP

#### Posterboard #: B162 | Abstract #: LB25

Amino Acids Determining Regiospecificity of the E. Coli K1 and K92 Capsule Polysialyltransferases

Timothy G Keys¹, Hazel LS Fuchs¹, Sebastian P. Galuska², Friedrich Freiberger¹, Rita Gerardy-Schahn¹ ¹Hannover Medical School; ²University of Giessen

### **American Society for Matrix Biology**

#### Posterboard #: B163 | Abstract #: LB27

Cross-platform comparison of carbohydrate microarrays: Six groups and five lectins

Linlin Wang<sup>1</sup>, Christopher Campbell<sup>2</sup>, Richard Cummings<sup>3</sup>, Jared Q. Gerlach<sup>4</sup>, Jeffrey C. Gildersleeve<sup>1</sup>, Margaret Huflejt<sup>5</sup>, Lokesh Joshi<sup>6</sup>, Marian Kane<sup>6</sup>, Roland Pieters<sup>7</sup>, Neils Reichardt<sup>8</sup>, David Smith<sup>3</sup>, Lara K Mahal<sup>1</sup>

<sup>1</sup>New York University; <sup>2</sup>National Cancer Institute; <sup>3</sup>Emory University; <sup>4</sup>National Diagnostics Centre at NUI Galway; <sup>5</sup>NYU Langone Medical Center; <sup>6</sup>National Diagnostics Centre at NUI Galway; <sup>7</sup>Utrecht University; <sup>8</sup>Biomaterials-CIC biomaGUNE

#### Posterboard #: B164 | Abstract #: LB29

Modulating the Effector Function of rMAbs by Host Cell Glycoengineering

R.M. Kelly, L. Fan, C.C. Frye, T. Wang Eli Lilly and Company, Indianapolis, Indiana

#### Posterboard #: B165 | Abstract #: LB31

Nitrogen Mustard Exposure of the Cornea Induces Erk Activation of Adam17 Within Minutes

Andrea DeSantis-Rodrigues<sup>1</sup>, Rita A. Hahn<sup>2</sup>, Donald R. Gerecke<sup>2</sup>, Kathy K.H. Svoboda<sup>3</sup>, Marion K. Gordon<sup>2</sup>

\*\*Allergan. Irvine. CA: \*\*Ernest Mario School of Pharmacv. Rutgers\*\*

<sup>1</sup>Allergan, Irvine, CA; <sup>2</sup>Ernest Mario School of Pharmacy, Rutgers University, Piscataway, NJ; <sup>3</sup>Baylor College of Dentistry, Dallas, TX

#### Posterboard #: B166 | Abstract #: LB33

Comparison of Docking Software to Predict Saccharide Binding to Proteins Combination With In silico Protein Engineering

Sushil Mishra¹, Lenka Adamova¹, Jan Adam¹, Michaela Wimmerova², Jaroslav Koca²

<sup>1</sup>NCBR, Fac Sci, Masaryk University, Brno, Czech Republic; <sup>2</sup>CEITEC, Masaryk University, Brno, Czech Republic

#### Poster Session II

#### Posterboard #: B316 | Abstract #: LB02

Novel anti-HIV-1 Activity Produced by Conjugating Unsulfated Dextran with Poly-L-lysine and Characterization of the Unique antiviral mechanism

Fumie Kano¹, Takahiro Otsuki², Kosuke Nakamura¹, Haruyo Mori³, Hiroo Hoshino², Hiromi Sakagami², Haruko Ogawa² ¹Ochanomizu University; ²Gunma University; ³Osaka Prefectural Institute of Public Health

#### Posterboard #: B317 | Abstract #: LB04

Trypanosoma Cruzi Surface Calreticulin Interactswith Thrombospondin-1 to Enhance Infection

Candice A. Johnson¹, Yulia Y Kleshchenko², Adaeze O. Lkejiani¹, Aniekanabasi N. Udoko¹, Tatiana C. Cardenas¹, Siddharth Pratap¹, Mark Duquette³, Maria F. Lima¹, Jack Lawler³, Fernando Villalta¹, Pius N. Nde¹

<sup>1</sup>Department of Microbiology and Immunology, Meharry Medical College, Nashville, TN; <sup>2</sup>Department of Malaria, Naval Medical Research Center, Silver Spring, MD; <sup>3</sup>Department of Pathology, Beth Israel Deaconess Medical Center, Boston, MA

#### Posterboard #: B318 | Abstract #: LB06

Fer Tyrosine Kinase Down-regulates  $\alpha$ -dystroglycan Glycosylation in C2C12 Myotube Cells

Motohiro Nonaka<sup>1</sup>, Tohru Yoneyama<sup>2</sup>, Misa Suzuki-Anekoji<sup>1</sup>, Minoru Fukuda<sup>1</sup>

<sup>1</sup>Sanford-Burnham Medical Research Institute, La Jolla, CA, USA; <sup>2</sup>Graduate School of Medicine, Hirosaki University, Hirosaki, Japan

#### Posterboard #: B319 | Abstract #: LB08

A proximal Region Within Endorepellin Binds Ig Domains 3–5 of VEGFR2 and Blocks Proangiogenic Signaling by VEGFA in Endothelial Cells

Chris D. Willis<sup>1</sup>, Chiara Poluzzi<sup>1</sup>, Maurizio Mongiat<sup>2</sup>, Jouni Uitto<sup>3</sup>, Renato V. Iozzo<sup>1</sup>

<sup>1</sup>Department of Pathology, Anatomy and Cell Biology and the Cancer Cell Biology and Signaling Program, Kimmel Cancer Center, Thomas Jefferson University, Philadelphia, PA, USA; <sup>2</sup>Department of Molecular Oncology and Translational Research, National Cancer Institute, Aviano, Italy; <sup>3</sup>Department of Dermatology and Cutaneous Biology, Jefferson Medical College, Jefferson Institute of Molecular Medicine, Thomas Jefferson University, Philadelphia, PA, USA

#### Posterboard #: B320 | Abstract #: LB10

Looking Beyond MGP in Warfarin-induced Vascular Calcification

Maria Nurminskaya, Kelly Beazley University of Maryland

#### Posterboard #: B321 | Abstract #: LB12

Fer tyrosine kinase regulates breast and prostate cancer cell motility through  $\alpha$ -dystroglycan glycosylation

Tohru Yoneyama<sup>1,2</sup>, Motohiro Nonaka<sup>1</sup>, Chikara Ohyama<sup>3</sup>, Sara Courtneidge<sup>1</sup>, Minoru Fukuda<sup>1</sup>

<sup>1</sup>Glycobiology Unit, Tumor Microenvironment Program, Cancer Center, Sanford-Burnham Medical Research Institute, La Jolla, CA, USA; <sup>2</sup>Department of Advanced Transplantation and Regenerative Medicine, Graduate School of Medicine, Hirosaki University, Hirosaki, Japan; <sup>3</sup>Department of Urology, Graduate School of Medicine, Hirosaki University, Hirosaki, Japan

#### Posterboard #: B322 | Abstract #: LB14

Scleraxis is a General Regulator of Extracellular Matrix Gene Expression Incardiac Myofibroblasts

Michael Czubryt, Rushita Bagchi *University of Manitoba* 

#### Posterboard #: B323 | Abstract #: LB16

Molecular Mechanisms Controlling Trafficking of Adipose Stromal Cells

Olga Sirin, Chieh Tseng Tseng, Yan Zhang, Mikhail Kolonin *University of Texas, Houston* 

#### Posterboard #: B324 | Abstract #: LB18

A Novel Source of Cultured Podocytes for in Vitro Studies Stefano Da Sacco¹, Kevin Lemley¹, Sargis Sedrakyan¹, Ilenia Zanusso¹, Astgik Petrosyan¹, Janos Pete-Petardi², Roger De Filippo¹, Laura Perin¹ ¹CHLA; ²USC

#### Posterboard #: B325 | Abstract #: LB20

Lectin-Like Ubiquitin Ligases are the Final Arbitrators in Glycoprotein Quality Control

Hsiang Wen<sup>1</sup>, Geoff Dankle<sup>1</sup>, Kevin Glenn<sup>1,2</sup>
<sup>1</sup>University of Iowa Carver College of Medicine, Iowa City, Iowa;
<sup>2</sup>Veterans Affairs Medical Center, Iowa City, Iowa

#### Posterboard #: B326 | Abstract #: LB22

Modulation of miRs: A Novel Approach to Targeting Skin Aging

Raaj Khusial, Uma Santhanam Global R & D, Avon Products Inc. 1, Avon Place, Suffern, NY 10901

#### Posterboard #: B327 | Abstract #: LB24

Structure and Expression of Glycosaminoglycans in Cancerous Tissue

Amanda Weyers<sup>1</sup>, Bo Yang<sup>1</sup>, Leyla Gasimli<sup>1</sup>, Lingyun Li<sup>1</sup>, Dae Sung Yoon<sup>2</sup>, Jong-Hwan Park<sup>2</sup>, Fuming Zhang<sup>1</sup>, Kyung Bok Lee<sup>2</sup>, Robert Linhardt<sup>1</sup>

<sup>1</sup>Rensselaer Polytechnic Institute; <sup>2</sup>Konyang University Hospital College of Medicine

#### Posterboard #: B328 | Abstract #: LB26

Large Scale Glycan Array Analysis of Commercial Lectins and Antibodies: 86 lectins and 15 antibodies

Praveen Agrawal<sup>1</sup>, David Smith<sup>2</sup>, William Eng<sup>1</sup>, Richard Cummings<sup>2</sup>, Lara Mahal<sup>1</sup>

<sup>1</sup>New York University; <sup>2</sup>Emory University

#### Posterboard #: B329 | Abstract #: LB28

Tuning docking algorithms for carbohydrates: VIVA-CARB and MD simulations

Oliver C. Grant<sup>1</sup>, Matthew B. Tessier<sup>2</sup>, Robert T. Davis<sup>2</sup>, B. Lachele Foley<sup>2</sup>, Robert J. Woods<sup>3</sup>

<sup>1</sup>National University of Ireland, Galway, Ireland; <sup>2</sup>Complex Carbohydrate Research Center, University of Georgia; <sup>3</sup>Complex Carbohydrate Research Center, University of Georgia, 315 Riverbend Road, Athens, GA 30602, USA

#### Posterboard #: B330 | Abstract #: LB30

Mesangial Cell Matrix Deposition in High Glucose as a Model of Glomerulosclerosis

Charles Miller<sup>1</sup>, Ambra Pozzi<sup>2</sup>, Roy Zent<sup>2</sup>, Jean Schwarzbauer<sup>1</sup> <sup>1</sup>Department of Molecular Biology, Princeton University, Princeton, NJ 08544, USA; <sup>2</sup>Department of Medicine, Division of Nephrology, Vanderbilt University, Nashville, TN 37232, USA

#### Posterboard #: B331 | Abstract #: LB32

Heparan Sulfate 3-O-sulfation: A Rare Modification in Search of a Function

Bryan Thacker<sup>1</sup>, Roger Lawrence<sup>2</sup>, Jian Liu<sup>3</sup>, Jeffrey D. Esko<sup>1</sup>
<sup>1</sup>Department of Cellular and Molecular Medicine and Glycobiology
Research and Training Center, Biomedical Sciences Graduate Program,
University of California, San Diego, La Jolla, CA; <sup>2</sup>Department of Cellular
and Molecular Medicine and Glycobiology Research and Training
Center, University of California, San Diego, La Jolla, CA; <sup>3</sup>Division
of Chemical Biology and Medicinal Chemistry, Eshelman School of
Pharmacy, University of North Carolina, Chapel Hill, NC

#### Posterboard #: B332 | Abstract #: LB34

Novel pH-dependent Lectin From Bioluminescent Bacterium Photorhabdus Luminescens

Petra Rozumova¹, Pavel Dobes², Pavel Hyrsl², Michaela Wimmerova³¹National Centre for Biomolecular Research and Department of Biochemistry, Faculty of Science, Masaryk University, Brno, Czech Republic; ²Department of Animal Physiology and Immunology, Institute of Experimental Biology, Faculty of Science, Masaryk University, Brno, Czech Republic; 3Central European Institute of Technology, Masaryk University, Brno, Czech Republic

#### Posterboard #: B336 | Abstract #: LB35

Analysis of Toxoplasma gondii genome for Glycosyltransferases

A. Datta<sup>1</sup>, A. Sinai<sup>2</sup>, J. Kissinger<sup>3</sup>
<sup>1</sup>National University, San Diego (CA); <sup>2</sup>University of Kentucky, Lexington (KY); <sup>3</sup>University of Georgia, Athens (GA)

### **American Society for Matrix Biology**

#### Posterboard #: B333 | Abstract #: LB36

An Integrated Strategy for N-Glycan Sample Preparation and Analysis Suitable for All Stages of Therapeutic Protein Discovery, Characterization, Manufacture and Quality Release

Ted Haxo<sup>1</sup>, Justin Hyche<sup>1</sup>, Michael Kimzey<sup>1</sup>, Sybil Lockhart<sup>1</sup>, Craig Nishida<sup>1</sup>, Shiva Pourkaveh<sup>1</sup>, Jo Wegstein<sup>1</sup>, Ying Qing Yu<sup>2</sup>, Dorothy J. Phillips<sup>2</sup>

<sup>1</sup>ProZyme, Inc., Hayward, CA; <sup>2</sup>Waters Corporation, Milford, MA

#### Posterboard #: B334 | Abstract #: LB37

N-Glycan Profiling Using Orthogonal Methods: UPLC $^{\circ}$  and CE

Michael Kimzey, Zoltan Szabo, Shiva Pourkaveh, Sybil Lockhart, Steven Mast, Justin Hyche, Ted Haxo, Jo Wegstein ProZyme, Inc., Hayward, CA, USA

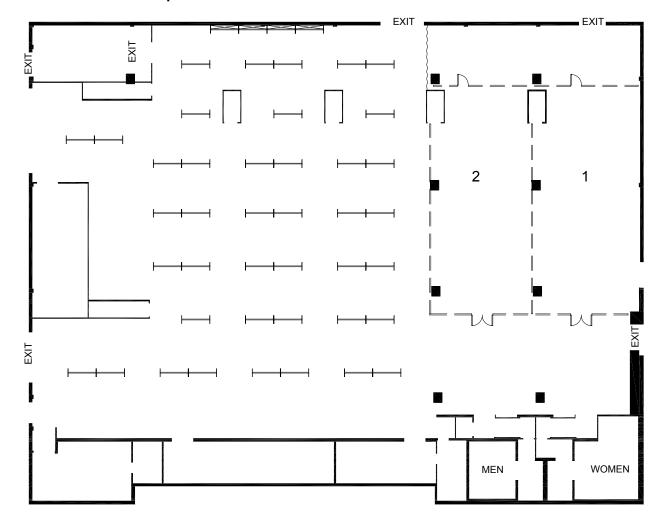
#### Posterboard #: B335 | Abstract #: LB38


Glycoprofiling of Plant-derived Glycoproteins

Jayesh J. Kattla<sup>1</sup>, Joanne Withers<sup>1</sup>, Weston Struwe<sup>1</sup>, Michael Schomberg<sup>1</sup>, Michael Bannister<sup>2</sup>, Marco Rhotert<sup>2</sup>, Pauline M. Rudd<sup>1</sup> 

<sup>1</sup>Dublin-Oxford Glycobiology Group, National Institute for Bioprocessing Research & Training, Foster's Avenue, Mount Merrion, Blackrock, Co. Dublin, Ireland; <sup>2</sup>Europa Bioproducts Ltd, 15-17 North Street, Wicken, Ely, Cambs, CB7 5XW

#### Posterboard Floorplan





# rogram-at-a-Clance

#### Sunday, November 11th

8:30am-5:30pm

SFG Guest Symposium I

Advances in Glycoprotein Production, Characterization and Modification

Location: Nautilus II

9:00am-5:30 pm

ASMB Guest Symposium I **Wound Healing Society** 

Quantifying Heterogeneity and Modeling Complexity in the Injury Response. Implications for Therapeutics Development

Location: Nautilus I

1:00-4:00 pm

ASMB Guest Symposium II

**TERMIS: Tissue Engineering & Regenerative** Medicine International Society

Location: Grande Ballroom C

12:00-5:30 pm

SFG Guest Symposium II

Consortium for Functional Glycomics Participating Investigator Meeting and

Symposium

Location: Grande Ballroom B

12:00-7:00 pm

**Exhibits Open** 

Location: Grande Ballroom A

6:00-7:00 pm

**Opening Reception** 

Location: Foyer & Grande Ballroom A

7:00-8:00 pm

**ASMB and SFG Society Welcome** and Keynote Lecture

Location: Grande Ballroom B & C

#### Monday, November 12th

7:30 -8:30 am

**Continental Breakfast** 

Location: Foyer & Grande Ballroom A

7:30-8:30 am

**Career Mentoring Breakfast** 

Location: Marina 5

7:30 am-5:30 pm

**Exhibits** 

Location: Grande Ballroom A

8:30-10:00 am

Plenary I: Stem and Progenitor Cells, Genetic Therapy and Regenerative Medicine

Location: Grande Ballroom B & C

10:00-10:30 am

**Coffee Break** 

Location: Foyer & Grande Ballroom A

10:30-12:00 pm

Plenary II: Biomaterials and Matrix **Engineering** 

Location: Grande Ballroom B & C

12:00-2:00 pm

Poster Session I/ Lunch

Location: Nautilus III, IV, and V

2:00-3:30 pm

Concurrent Sessions 1 - 4

CS1: Matrix and Carbohydrate **Immunology** 

Location: Grande Ballroom C

CS2: Matricellular Proteins

Location: Nautilus I

CS3: Receptors, Signaling, and Cytoplasmic Glycosylation

Location: Grande Ballroom B

CS4: Vascular Biology, Elastic Fibers,

and Related Diseases

Location: Nautilus II

3:30-4:00 pm

Coffee Break

Location: Foyer & Grande Ballroom A

4:00-5:30 pm

**Concurrent Sessions 5-8** 

CS5: Carbohydrate and Matrix Metabolism in Disease States

Location: Grande Ballroom C

**CS6: Basement Membranes** 

Location: Nautilus I

CS7: Genetics and Gene Expression

Location: Grande Ballroom B

CS8: Mechanobiology and Biomedical

Engineering

Location: Nautilus II

6:00-7:30 pm

**SFG Award Lectures** 

Location: Grande Ballroom C

6:00-8:00 pm

**ASMB Award Lectures** 

Location: Grande Ballroom B

Tuesday, November 13th

7:30 am -8:30 am

**Continental Breakfast** 

Location: Foyer & Grande Ballroom A

7:30-8:30 am

**Career Mentoring Breakfast** 

7:30 am-6:00 pm

**Exhibits** 

Location: Grande Ballroom A

8:30-10:00 am

Plenary III: Biosynthesis, Secretion and Assembly

Location: Grande Ballroom B & C

10:00-10:30 am

Coffee Break

Location: Foyer & Grande Ballroom A

10:30 am-12:00 pm

Plenary IV: Immunology and

Inflammation

Location: Grande Ballroom B & C

12:00-2:00 pm

Poster Session II/ Lunch

Location: Nautilus III, IV, and V

2:00-2:30 pm

**ASMB Business Meeting** 

Location: Grande Ballroom C

2:00-2:30 pm

SFG Business Meeting

Location: Grande Ballroom B

2:30-4:00 pm

**Concurrent Sessions 9-12** 

CS9: Stem/Progenitor Cells and Their

Environment

Location: Grande Ballroom C

CS10: Biosynthesis, Protein Folding, Secretion, and Matrix Assembly

Location: Nautilus I

CS11: Cancer Microenvironment

Location: Grande Ballroom B

CS12: Glycomics/Chemical Biology I:

**Function** 

Location: Nautilus II

4:00-4:30 pm

Coffee Break

Location: Grande Foyer and Grande Ballroom A

4:30-6:00 pm

**Concurrent Sessions 13-16** 

CS13: Development

Location: Grande Ballroom C

CS14: Fibrosis, Proteolysis, and Tissue

Repair

Location: Nautilus I

CS15: Glycomics/Chemical Biology II:

**Analytical Methods** 

Location: Grande Ballroom B

CS16: Host-Pathogen Interactions Location: Nautilus II

7:00-10:00 pm

**Banquet** 

Location: Grande Ballroom C

Wednesday, November 14th

7:30 -8:30 am

**Continental Breakfast** 

Location: Grande Ballroom A

7:30-8:30 am

Special Guest Lecture:

Jennifer Zeitzer, Director of

Legislative Relations FASEB Office of Public Affairs

Biomedical Research: A Perspective from Washington, DC

Location: Grande Ballroom B & C

7:30am -12:00 pm

**Exhibits** 

Location: Grande Ballroom A

8:30-10:00 am

Plenary V: Rare Glycosylation and

**Matrix Diseases** Location: Grande Ballroom B & C

10:00-10:30 am

Coffee Break Location: Foyer & Grande Ballroom A

10:30-12:00 pm

Plenary VI: Development and

Morphogenesis

Location: Grande Ballroom B & C